COVER SHEET

for

AUDITED FINANCIAL STATEMENTS

| | | | | | | | | | | | | | | | | | | 9 | SEC R | egist | ratio | n Nu | mbei | r | | | | | |
|---|--|-----|------|-------------|-------|--------|-------|------|-------|------|----------|------|-------|-----------------|-------|--------|-------|-------|-------|----------|-------|------|-----------------------|-------|------|-----|----------|---|---|
| | | | | | | | | | | | | | | | | | | | С | S | 2 | 0 | 0 | 3 | 1 | 5 | 8 | 7 | 7 |
| c | O M | DAN | IV N | I A M | 1 E | | | | | | | | | | | | | | | | | | | | | | | | |
| М | E | T | R | 0 | I E | R | E | Т | Α | ı | L | | S | Т | 0 | R | E | S | | G | R | 0 | U | Р | , | | ı | N | С |
| | | | | | | | | | | | | | | | | | | | | | | | | | | | | | |
| | | | | | | | | | | | | | | | | | | | | | | | | | | | Ì | | |
| | | | | | | | | | | | | | | | | | | | | | | | | | | | <u> </u> | | |
| | | | | | | | | | | | | | | | | | | | | | | | | | | | 1 | | |
| | | | | E (N | | Stree | | | | | | | | | | | _ | | | | _ | _ | | | _ | | Τ, | | _ |
| V | | С | S | Α | L | | В | U | I | L | D | ı | N | G | , | | С | 0 | R | N | E | R | | 0 | F | | С | • | D |
| • | | S | E | N | 0 | | Α | N | D | | W | • | 0 | • | | S | E | N | 0 | | S | Т | R | E | E | T | S | , | |
| G | U | I | Z | 0 | , | | N | 0 | R | Т | Н | | R | E | С | L | Α | М | Α | Т | I | 0 | N | | Α | R | E | Α | , |
| М | Α | N | D | Α | U | E | | С | I | Т | Υ | , | | С | E | В | U | | | | | | | | | | | | |
| | Form Type Department requiring the report Secondary License Type, If Applicable | | | | | | | | | | | | | | | | | | | | | | | | | | | | |
| | | Α | Α | F | S | | | | | | | | С | R | М | D | | | | | | | | N | / | Α | | | |
| | | | | | | | | | | | СО | M P | A N ' | Y IN | IFO | R M | ATI | O N | | | | | | | | | | | |
| | | (| Comp | any's | s Em | ail Ac | ddres | s | | - | C | Comp | any's | s Tele | ephoi | ne Ni | umbe | er | - | | | | Mobi | le Nu | ımbe | er | | | - |
| | | | @ı | vic netı | sal.s | | .ph | | | | | | (03 | 2) 23 | 36-8 | 390 | | | | | | | | N/A | ١. | | | | |
| | <u> </u> | | | | | | | | | j | <u> </u> | | | | | | | | j | <u> </u> | | | | | | | | | 1 |
| | | | No | o. of 9 | 21 | hold | ers | | |] | | | | eeting Frida | | | | /) |] | | | | l Year Dece | | | | у) | |] |
| | | | | | | | | | | j | | | 1361 | Tiuc | ау О | 1 1416 | ау | | | | | | <i></i> | 11110 | C1 3 | | | | |
| | | | | | | | | | | | CC | NTA | CT PI | ERSO | N INI | FORN | ΛΑΤΙ | ON | | | | | | | | | | | |
| | | | | | | | | he d | esign | ated | cont | | | | | e an | Offic | er of | | - | | | | | | | | | |
| | | | | Conta | | | | |] | | | | | Addre rens | | | |] | | epho | | | - | | | Mob | oile Nu | | r |
| | Joselito G. Orense joel.orense @metroretail.ph (032) 236-7793 N/A | | | | | | | | | | | | | | | | | | | | | | | | | | | | |
| | CONTACT PERSON's ADDRESS | | | | | | | | | | | | | | | | | | | | | | | | | | | | |
| | Vicsal Bldg., corner of C.D.Seno & W.O. Seno Sts., Guizo, North Reclamation Area, Mandaue City, Cebu | | | | | | | | | | | | | | | | | | | | | | | | | | | | |

- **NOTE 1:** In case of death, resignation or cessation of office of the officer designated as contact person, such incident shall be reported to the Commission within thirty (30) calendar days from the occurrence thereof with information and complete contact details of the new contact person designated.
- 2: All Boxes must be properly and completely filled-up. Failure to do so shall cause the delay in updating the corporation's records with the Commission and/or non-receipt of Notice of Deficiencies. Further, non-receipt of Notice of Deficiencies shall not excuse the corporation from liability for its deficiencies.

SEC FORM 17-A

ANNUAL REPORT PURSUANT TO SECTION 17 OF THE SECURITIES REGULATION CODE AND SECTION 141 OF THE CORPORATION CODE OF THE PHILIPPINES

| 1. | For the fiscal year ended | | | | | | | |
|-----------------|--|--|--|--|--|--|--|--|
| 2. | SEC Identification Number CS200315877 3. BIR Tax Identification No. 226-527-915 | | | | | | | |
| 4. IN | Exact name of issuer as specified in its charterMETRO RETAIL STORES GROUP, C. | | | | | | | |
| 5. | Cebu , Philippines 6. (SEC Use Only) Province, Country or other jurisdiction of Industry Classification Code: incorporation or organization | | | | | | | |
| 7. | Vicsal Building, corner of C.D. Seno and W.O. Seno Sts., Guizo, North Reclamation Area, Mandaue City, Cebu 6014 Address of principal office Postal Code | | | | | | | |
| 8. | (032) 236-8390 Issuer's telephone number, including area code | | | | | | | |
| 9. | N/A Former name, former address, and former fiscal year, if changed since last report. | | | | | | | |
| 10. | Securities registered pursuant to Sections 8 and 12 of the SRC, or Sec. 4 and 8 of the RSA | | | | | | | |
| | Title of Each Class Number of Shares of Common Stock Outstanding and Amount of Debt Outstanding | | | | | | | |
| | Common Stock Outstanding and Amount of Debt Outstanding 3,282,303,000 | | | | | | | |
| 11. | Are any or all of these securities listed on a Stock Exchange. | | | | | | | |
| | Yes [X] No [] | | | | | | | |
| | If yes, state the name of such stock exchange and the classes of securities listed therein: | | | | | | | |
| | The Philippine Stock Exchange Common Stock | | | | | | | |
| 12. | Check whether the issuer: | | | | | | | |
| Th | (a) has filed all reports required to be filed by Section 17 of the SRC and SRC Rule 17.1 hereunder or Section 11 of the RSA and RSA Rule 11(a)-1 thereunder, and Sections 26 and 141 of The Corporation Code of the Philippines during the preceding twelve (12) months (or for such shorter period that the registrant was required to file such reports); | | | | | | | |

Yes [X] No []

| (b) has been subject | t to such filing requirements for the past ninety (90) days. | |
|----------------------|--|--|
| Yes [X] | No [] | |

13. State the aggregate market value of the voting stock held by non-affiliates of the registrant. The aggregate market value shall be computed by reference to the price at which the stock was sold, or the average bid and asked prices of such stock, as of a specified date within sixty (60) days prior to the date of filing. If a determination as to whether a particular person or entity is an affiliate cannot be made without involving unreasonable effort and expense, the aggregate market value of the common stock held by non-affiliates may be calculated on the basis of assumptions reasonable under the circumstances, provided the assumptions are set forth in this Form. (See definition of "affiliate" in "Annex B").

| Shares Held by Non-Affiliates as of December 31, 2022 | Market Value per Share as of March 31, 2023 | Total Market Value |
|---|--|--------------------|
| 590,995,118 | 1.39 | 821,483,214.02 |

APPLICABLE ONLY TO ISSUERS INVOLVED IN INSOLVENCY/SUSPENSION OF PAYMENTS PROCEEDINGS DURING THE PRECEDING FIVE YEARS:

| 14. | Check whether the issuer has filed all documents and reports required to be filed by Section 17 of |
|-----|--|
| | the Code subsequent to the distribution of securities under a plan confirmed by a court or the |
| | Commission. Not applicable |

| Yes | [|] | No | [|] |
|-----|---|---|----|---|---|
| | | | | | |

DOCUMENTS INCORPORATED BY REFERENCE

- 15. If any of the following documents are incorporated by reference, briefly describe them and identify the part of SEC Form 17-A into which the document is incorporated:
 - (a) Any annual report to security holders;
 - (b) Any information statement filed pursuant to SRC Rule 20;
 - (c) Any prospectus filed pursuant to SRC Rule 8.1.

TABLE OF CONTENTS

| PART I | BUSINESS AND GENERAL INFORMATION | PAGE NO. |
|------------|---|----------|
| Item 1 | Business | 1 |
| Item 2 | Legal Proceedings | 12 |
| Item 3 | Submission of Matters to a Vote of Security Holders | 12 |
| PART II | OPERATIONAL AND FINANCIAL INFORMATION | |
| Item 4 | Market for Issuer's Common Entity and Related Stockholder Matters | 13 |
| Item 5 | Management's Discussion and Analysis or Plan of Operation | 15 |
| Item 6 | Financial Statements and Supplementary Schedules | 24 |
| Item 7 | Changes in and Disagreements with Accountants on Accounting and | 24 |
| | Financial Disclosures | |
| PART III | CONTROL AND COMPENSATION INFORMATION | |
| Item 8 | Directors and Executive Officers of the Issuer | 26 |
| Item 9 | Executive Compensation | 29 |
| Item 10 | Security Ownership of Certain Beneficial Owners and Management | 32 |
| Item 11 | Certain Relationship and Related Transactions | 33 |
| PART IV | CORPORATE GOVERNANCE | |
| Item 12 | Corporate Governance | 34 |
| PART V | EXHIBITS AND SCHEDULES | |
| Item 13 | Exhibits and Reports on SEC Form 17-C | 34 |
| Item 14 | Use of Proceeds | 34 |
| SIGNATURES | | |

ANNEX

Sustainability Report Audited Financial Statements Annual Corporate Governance Report Disbursement of Proceeds and Progress Report

PART I BUSINESS AND GENERAL INFORMATION

Item 1 Business

(A) Business Development

We are one of the leading retail companies in the Philippines and in the Visayas - one of the fastest-growing geographic regions in the country. We opened our first store in Cebu City in 1982 and have steadily grown to become a market leader in the Visayas. After focusing on stability and growth during the first two decades of our operations, we started to open stores outside of the Visayas, beginning with the opening of our department store and supermarket in Legazpi City in 2001, followed by the opening of our department store and supermarket in Lucena City in 2003 and by the opening of our department store and supermarket at Metro Market! Market! at the Bonifacio Global City in Taguig in Metro Manila in 2004.

As of end of 2022, we had a total of ten (10) stores in Metro Manila and twelve (12) stores in other parts of Luzon with a total net selling space of approximately 111,150 sqm.

In addition, we have a total of forty (40) stores in the Visayas, with a total net selling space of approximately 138,674 sqm. This brings our total store count in the Philippines to sixty-two (62), with a total net selling space of 249,824 sqm.

(B) Business of Issuer

1. Description of registrant

a. Principal products and Services

The Company operates through the following retail formats and are located in strategic locations in densely populated cities or municipalities:

Supermarket

Our supermarket business is operated under two brand names "Metro Supermarket" and "Metro Fresh N Easy," which we refer to collectively herein as "Metro Supermarket." The Metro Fresh N Easy brand name is used for our smaller scale supermarkets serving as neighborhood stores.

Metro Supermarket opened its first supermarket, Gaisano Metro Department Store and Supermarket, in Cebu City in 1982 and currently operates 34 supermarkets in the Visayas, Metro Manila, and the rest of Luzon. As of end of 2022, Metro Supermarket had a total net selling space of approximately 57,237 sqm and an average net selling space of 1,683 sqm.

Department store

We started our retail business with the opening of Gaisano Metro Department Store and Supermarket in Colon, Cebu City in 1982. Our department stores are now operated under the "Metro Department Store" brand name.

As of 2022, we had 15 department stores in strategic locations throughout the country, with a total net selling space of 146,416 sqm and an average net selling space per store of 9,761 sqm.

Hypermarket

Our hypermarket retail format is operated under the name "Super Metro." Our hypermarkets are a hybrid between our supermarkets and department stores, providing a broad assortment of basic everyday products at value prices. We opened our first hypermarket in 2011 and we currently operate 13 hypermarkets in key cities throughout the country with a total net selling space of 46,171 sqm and an average net selling space of 3,552 sqm. Our hypermarkets are supported by the same distribution centers as our supermarkets and department stores.

Target Market

Metro Supermarket primarily targets low to middle-income consumers and offers suitable car parking facilities to accommodate customers who travel to stores by car and also locates its stores in areas close to main transportation hubs. Its customers include individuals, institutional customers and resellers. We are not dependent on any single customer in our supermarket business.

Metro Department Store primarily targets low to middle-income consumers and strategically adjusts its product mix within different stores to account for variances in local income levels and customer demographics. Metro Department Store offers suitable car parking facilities to accommodate customers who travel to stores by car and also locates its stores in areas close to main transportation hubs. We are not dependent on any single customer in our department store business.

Super Metro hypermarkets target end consumers, including retail customers and wholesalers, in locations beyond the reach of typical modern supermarkets and department stores. Super Metro targets primarily low to middle-income retail customers. Super Metro hypermarkets also sell to resellers, including small to medium sari-sari stores, restaurants, bakeries, convenience and drug stores. We are not dependent on any single customer in our hypermarket business.

Metro Rewards Card – In 2006, the Company launched the Metro Rewards Card (MRC), a loyalty card allowing its members to redeem accrued points across all stores and all formats. The MRC is a powerful tool in knowing and increasing loyalty among our customers. The Company had a total of 356,542 members as of end of 2022.

Foreign Sales

The Company has no record of foreign sales as it is not exporting any of its merchandise abroad.

b. Distribution methods

We have a total of 12 warehouses nationwide (3 in Luzon and 9 in Visayas) which serve as a storage and cross docking facility for department store and supermarket items. All the warehouses are currently managed in-house. Each warehouse is equipped with racking, material handling equipment, and enabled by ORACLE warehouse management system. Our processes are compliant with Good Warehouse and Distribution Practices. Our people are professionals certified to run the facility. We also provide other services such as piece picking, kitting and assembly as requested by merchandising and store operations. Our operations are safe and compliant with the best practices on warehousing and distribution.

We have company-owned fleet of delivery trucks servicing the stores, designed to cover 4.2% of our fleet capacity nationwide. Our in-house trucks are GPS enabled. The balance 95.8% of our fleet requirements is covered by third party truck providers.

We use major shipping lines to transport products from one warehouse to another between Luzon and Visayas.

Our key strategic initiatives are as follows in order to:

- 1. Support our aggressive network expansion, we will put in place one Distribution Center ("DC") in Laguna to accommodate all the demand for warehousing and logistics requirements in Luzon stores, which is targeted to go-live in the first quarter of 2023. The DC will cover both storage and cross docking operations for dry, chilled, cold and fresh operations;
- 2. Support our campaign on End to End Supply Chain Food Safety promise to our consumers we will continue to implement a food safety program to suppliers (Good Agricultural and Manufacturing Practices), to warehouses & transport (Good Warehouse and Distribution Practices) unto our stores (Good Retail Practices) consistent with the internal standards of Codex Alimentarius. MRSGI has received Good Manufacturing Practice (GMP) and Hazard Analysis and Critical Control Points (HACCP) certification for four (4) of our supermarkets Metro Alabang Town Center, Metro Ayala Center Cebu, Metro Market! Market! and Metro Mandaue. We will continue to obtain and renew aforementioned certifications to uphold health and food safety for our customers.
- 3. Support our sales target through product availability, we will further demonstrate breakthrough performance with regards to our ability to service store orders on time, in full, right quality and no documentation errors. We will support our institutional customers with the fit-for-purpose distribution model that they will require, and will implement omni-channel strategy to keep up with the fast rising preference of our customers for online shopping;
- 4. Support our profit targets through putting in place productivity programs to be able to handle more products with lesser resources required, and drive cost saving initiatives in controllable operating expenses of the operations. Furthermore, we will ensure inventory record accuracy and minimize shrinkages in our operations.

c. New products and services

Adapting to the more digitally transformed retail space, MRSGI accelerated its e-commerce initiatives and further developed its digital assets. The Company launched shopmetro.ph, which serves as the online platform for both its Supermarket and Department Store and allows shoppers to have their orders delivered at their doorstep. In terms of mobile commerce, MRSGI offers Call-Text-Viber (CTV) service that enables its customers to easily reach out their preferred Metro store and order groceries and other essentials all at the safety of their homes. These digital offerings complement the Company's existing core business of department store, hypermarket, supermarket and ancillary businesses (pharmacy, bakery, food avenue, and leasing).

d. Competition

The Philippine food retail market has become increasingly competitive in recent years. We compete with both traditional stores and modern retail operators, including hypermarkets, supermarkets, convenience stores and local grocery stores, on the basis of location, shopping experience, presentation, price, supply chain and additional benefits such as loyalty programs. SM Retail; Robinsons Retail Holdings, Inc.; and Puregold Price Club, Inc. are among the top supermarket competitors in terms of retail sales value. Each of these retail chains has an established presence in the Philippines and continues to open supermarkets in the same cities, and often in the same neighborhood, where we have opened or intend to open our supermarkets. International brands such as Landers, with local partners operating stores in larger metro areas have recently begun to present a new source of competition.

We believe that Metro Supermarket's differentiators are our prices and our product assortment. We believe that we are able to provide all of the basic goods that our consumers expect while continuing

to be competitive in pricing in every region that we operate in. Additionally, our strength in product assortment, particularly in non-food products with higher margins, help us compete with other retailers of food products. We believe that our prices and assortment, coupled with a best-in-class customer shopping experience, set us apart from our competitors.

The Philippine department store industry is dominated by a few top operators. SM Retail, Robinsons Retail Holdings, Inc., Landmark, and Gaisano Grand are among the top competitors in terms of retail sales value. Metro Department Store competes with major department store operators on the basis of location, product assortment, brand recognition, store image, presentation, price, understanding of market demand and value-added customer services. Each of the competing department store chains has an established presence in the Philippines and is continuing to open department stores in the same cities, and often the same neighborhood, where Metro Department Store has opened or intends to open its department stores.

Super Metro competes primarily with traditional stores and other modern retail operators, including other hypermarkets, supermarkets, convenience stores and local grocery stores. Puregold Price Club, Inc., SM Retail, Super8, and Prince Warehouse Club, Inc. are among the top hypermarket competitors in terms of retail sales value. These competitors, like Super Metro, are associated with larger brands that have an established presence in the Philippines.

We believe that Super Metro's key competitive strength is its ability to rely on our group's deep experience in providing retail services to the lower- to middle-income consumers. Cost-saving measures implemented in our existing operations are easily transplanted to the Super Metro platform, enabling us to maintain our status as a price leader in the hypermarket market. Additionally, our focus on basic everyday necessities further reduces our costs by allowing us to source more products from fewer suppliers.

e. Suppliers

With over 1,700 regular suppliers in 2022, Metro Supermarket's supplier base is diversified between local suppliers such as PMFTC Inc., Brollee Dist. & Log, Inc. and Universal Robina Corporation, and multinational corporations such as Nestle Philippines Inc. and Unilever Philippines, Inc. Metro Supermarket's top five suppliers together accounted for 25.5% of its net sales in 2022. For smaller local suppliers, Metro Supermarket seeks to partner with the best suppliers in each region in which it operates. We believe that our supermarket business as a whole is not dependent on any single supplier.

Metro Department Store maintains close relationships with its concessionaires and suppliers for its outright sales to ensure that it is able to continuously offer a broad range of merchandise. The concessionaires that carry competitive brands with a complete assortment of merchandise are generally placed in areas visually supported by graphics and unique fixtures, while suppliers of direct-sale merchandise are used to complete our product assortment and provide product differentiation.

With over 1,400 regular suppliers in 2022, Metro Department Store's supplier base includes suppliers such as Finden Technologies Inc., Skies Merchandise Sales Corporation, Atlas Home Products, Inc., Electrolux Philippines, Inc., and San-Yang Intertrade Corp. Metro Department Store's top five suppliers together accounted for approximately 7.2% of its net sales in 2022. We believe that our department store business as a whole is not dependent on any single supplier.

Super Metro's supplier base is the same as that of our supermarkets and department stores. Nestle Philippines, Inc., Universal Robina Corporation, Monde Nissin Corporation, Unilever Philippines, Inc., and Procter & Gamble Philippines Inc. are among the biggest suppliers of our hypermarket retail format. Super Metro's top five suppliers together accounted for approximately 19.6% of its net sales in 2022. We believe that our hypermarket business as a whole is not dependent on any single supplier.

f. Dependence upon single/few supplier/customer

MRSGI is not dependent on any single supplier. The Company's top five (5) suppliers accounted for 17.7% of its net sales in 2022. The Company does not rely on a single or a few customers for its retail business.

g. Transaction with related parties

In the ordinary course of our business, we engage in transactions with related parties and affiliates. On March 16, 2016, MRSGI adopted its Policy on Related-Party Transactions to ensure that these transactions are entered into at arm's length on terms no less favorable than terms available to any unconnected third party under the same or similar circumstances.

On September 5, 2019, MRSGI further adopted its Amended Policy on Related Party Transactions in Compliance to SEC Memorandum Circular 10 series of 2019.

We have the following major transactions with related parties:

- We entered into lease agreements with Vicsal Development Corporation ("VDC") for the Company's store space and warehouses. As part of the spin-off of the retail business to Metro Retail Stores Group, the land and structures which used to be owned by VDC remained with the parent company. Rent expenses followed benchmarks based on market guidance from an independent party adviser.
- We have short-term non-interest bearing payables/receivables from VDC in the normal course of business pertaining to intercompany recovery of expenses and trade-related transactions.
- In 2016, we entered into a service agreement with VDC for VDC to provide legal and operations strategy services to the Company.
- In the normal course of business, we ordinarily purchase goods and services from our related parties with the following nature of transactions:
 - Purchases of imported goods and store and office equipment from Cornerstone Diversified Goods Trading, Inc.
 - o Concession purchases from Beneluxe Trading Corporation, which engages in the watch and jewelry business.
 - The use of logistical services provided by Cargo Bayan Inc. and Bayan Movers Logistics, Inc.
 - o Travel ticketing and booking services from Grand Holidays, Inc.
 - o Supply of goods and services to malls operated by Pacific Mall Corporation.
- We have entered into lease arrangements for store space with our related parties, including Beneluxe Trading Corporation and Wealth Development Bank Corporation
- We are parties to perpetual trademark licensing agreements with our affiliates, Metro Value Ventures, Inc. (now renamed "Taft Property Group, Inc.") and VDC, for a nominal fee.
- We have cash placements and bank accounts with Wealth Development Bank Corporation which earn interest based on prevailing market interest rates.

h. Trademarks/Tradenames

Effective May 6, 2015, we had perpetually licensed from Taft Property Group, Inc. (formerly: Metro Value Ventures, Inc.), a related party, the use of the following registered trade names or trademarks and devices used to identify our stores, including "Metro and Device", "Metro Gaisano", "Metro

Market", "Super Metro Gaisano", "Metro Fresh 'n Easy", "Metro Ayala", "Metro Market Pharmacy", "Metro Legazpi", "Metro Lucena", "Express Mart by Metro", "Metro Wholesale Mart", "Metro Gourmet", "Metro Tropical Delights", "Metro Market", "Tita Gwapa Metro Supertinda", "Metro Select" and "Metro Hi-Per." Effective May 6, 2015, we also perpetually licensed from Taft Property Group, Inc. the use of the following trade names or trademarks and devices, which are registered for: "Blue Camp", "Red Bears", "Nicole", "Junior Shop", "Young Teens", "Kiddies", "Blue Camp & Device", "Young Teens Collection & Device", "Cozy", "McKenzie & Jones", "Soft Impressions", "Firenze", "Metro Living", "Regal Comfort", "Main Course", "Metropolitan", "Ms'tique", "Swiss Precision", "Stylized Casadei", "MA.CO", "Follie", "Mei Wei", "South Sea", "Pure Soft", "Pure Max", "Pure Joy", "Lakas", "West Coast", "Best Harvest", "Q Premium Cebu's Best Lechon & Device", "Q Premium", "Q Premium Carcar's Best Chicharon", "West Coast Ice", "Savers Select", "M Copies", "Chum Girls", "Mirabella", "Cover Girl", "Natural Clothing", "Le Chateau", "Eddy & Emmy", "Metro Café", "Nautilus", "Christian Ferre", "Nina Botticelli", "Marquise", "Vicenza Silver Collection" and "Metro Ware." We pay Taft Property Group, Inc. an annual fee of P10,000.00 per trade name or trademark per year as consideration for the full and complete use of the foregoing trade names and trademarks, which fee may be adjusted upon the mutual consent of both parties.

Subsequently and for the same consideration as above, we also perpetually licensed from Taft Property Group, Inc. the use of the following registered trade names or trademarks and devices for "Metro Sale", "Metrosale", "Golden Crop", "T Nicola" and "Beauty Works".

Effective August 1, 2014, we had also perpetually licensed the use of the registered trade names or trademarks and their devices for "Suisse Cottage", "Karen Kay", and "Street Code" from Vicsal Development Corporation. We pay Vicsal Development Corporation an annual fee of P 10,000.00 per trade name or trademark per year as consideration for the full and complete use of the foregoing trade names and trademarks, which fee may be adjusted upon the mutual consent of both parties.

i. Government approvals

The Company has obtained, applied for, or is in the process of applying or renewing all material permits and licenses from national and local government units and other government units required to conduct its business. The Company expects to obtain these permits and licenses in the ordinary course.

j. Effect of existing governmental regulations

In the conduct of its operations, the Company is subject to the following laws and regulations: a) The Retail Trade Liberalization Act; b) The Philippine Competition Act; c) The Food, Drug and Cosmetics Act; d) The Consumer Act; e) The Meat Inspection Code; f) The Price Act; g) The Food Safety Act; h) The Comprehensive Dangerous Drugs Act; i) The Pharmacy Law; j) The Generics Act; and k) Philippine Labor Laws; (l) Expanded Senior Citizen Act of 2010; (m) Intellectual Property Code of the Philippines; (n) Articles on Quasi-Delicts of the Civil Code; and (o) Other pertinent laws.

k. Cost and effect of compliance and environmental laws

The Company is subject to various laws relating to environmental matters. In particular, the Company is required to obtain an Environmental Compliance Certificate (ECC) and/or Certificate of No Coverage (CNC) during the construction and development of commercial establishments such as malls, supermarkets and public markets, fast food and restaurants. The ECC is required when the total store area (including parking) exceeds 10,000 sqm. Where the total store area is equal to or less than 10,000 sqm, the operators of commercial establishments may obtain a CNC pursuant to Presidential Decree No. 1586.

For company-built store buildings, the Company has obtained CNCs for Metro Canduman and Metro Sum-ag, while ECCs were obtained for Metro Tacloban and Metro Baybay. Moreover, the Company secured CNCs for stores on lease arrangement (namely Metro Maasin, Super Metro Naga and Metro Fresh 'N Easy Banilad) in compliance to additional requirements mandated by the Department of Environment and Natural Resources or Local Government Units. For other existing stores, ECCs and CNCs were obtained by respective Lessors.

In addition to the foregoing, the Company is also subject to Ecological Solid Waste Management Act of 2000 (Republic Act No. 9003), The Clean Air Act of 1999 (Republic Act No. 8749), and the Philippine Clean Water Act of 2004 (Republic Act No. 9275).

The following table sets out the number of our employees as of December 31, 2022.

| Total | 7,418 |
|---------------------|-------|
| Corporate | 708 |
| Warehouse Operation | 514 |
| Store Operation | 6,196 |

We believe that we have a good relationship with our employees. We have always placed a high value on retention, as demonstrated by the fact that approximately 17% of our regular employees have been with the Company for at least 10 years.

l. Risks Related to Our Business

We may face increased competition from other retail companies in the Philippines.

The retail industry in the Philippines is highly competitive. The intensity of the competition in the Philippine retail industry varies from region to region, but Metro Manila is generally considered to be the most competitive market in the Philippines. The Province of Cebu and Metro Manila are two of our largest markets in terms of net sales. We compete principally with national and international retail chains in the Philippines, such as Robinsons Retail, SM Retail, Puregold, AllDay, AllHome, Wilcon, and Mercury Drug, among others. We also compete with retail stores operated by members of the broader Gaisano family. Each of these competitors competes with us on the basis of product selection, product quality, acquisition or development of new brands, customer service, price, store location or a combination of these factors. We anticipate competition from new market entrants and joint partnerships between national and international operators.

In addition, some of our competitors are also aggressively expanding their number of stores or their product offerings. Some of these competitors may have been in business longer or may have greater financial, distribution or marketing resources than us and may be able to devote greater resources to sourcing, promoting and selling their products. There can be no assurance that we will be able to compete successfully against current competitors or new entrants. Additionally, while we have a location advantage in certain underpenetrated regions of the Philippines, this advantage may decrease as our competitors expand or new entrants enter such regions. As competition in certain areas intensifies or competitors open stores within close proximity to our stores, our results of operations may be negatively impacted through a loss of sales, reductions in margins from competitive price changes or greater operating costs.

Competitive pressures, including those arising in connection with our expansion strategy, may have an adverse effect on our business, financial condition and results of operations.

Our future store openings may not be successful, and our existing stores may not be able to continue to benefit from the current favorable retail environment.

A significant part of our expansion strategy entails the opening of new stores in suitable locations in various areas of the Philippines, including in areas where we do not currently have a presence. There can be no assurance that we will be able to identify and procure suitable sites for our new stores. As of end of 2022, we had fourteen (14) stores in third-party malls. There can be no assurance that these companies will continue to grow at a rate that is consistent with our planned rate of growth. In addition, there can be no assurance that we will continue to be able to obtain "anchor tenant" status or spaces in new malls or township projects, on terms acceptable to us or at all. Generally, because of its ability to draw more customers to a particular shopping center, an anchor tenant has more flexibility in negotiating the terms of its lease contract. Due to the increased competition for desirable store sites, we may not be able to lease appropriate real estate for our new store locations, on terms and conditions acceptable to us or at all.

There is also no assurance that our new stores will be successful or profitable. While we initially focused our business in the Visayas, we have gradually expanded into other regions. Expansion into new geographical areas will also expose us to additional operational, logistical and other risks. We may find it difficult to obtain regulatory or local government approvals for our new stores in these areas due to differences in local requirements and processes. We may also experience difficulty in building our "Metro Supermarket" and other brand names in these new areas. Our proposed expansion will also place increased demands on our managerial, operational, financial and administrative resources. We may, for example, experience supply, distribution, transportation or inventory management difficulties due to our lack of familiarity with the suppliers, distribution network, third-party vendors and transportation systems in these new geographical areas. Any difficulties we experience with respect to developing our business operations in new geographical areas may materially and adversely affect our business, financial condition and results of operations.

In addition, there can be no assurance that our existing stores will be able to operate on a profitable basis if the current retail environment becomes less favorable to us. The surrounding environment of our existing stores may also change in terms of consumer demographics, or in terms of store mix, as different businesses move in or out of the surrounding areas. There can be no assurance that we will have the flexibility to move our existing store locations or to modify our existing stores in response to changes in the surrounding environment and to changes in market and consumer preferences. If we fail to predict and respond to changes in the retail environment, our business, financial condition and results of operation may be materially and adversely affected.

We are exposed to inventory risks.

Outright sales accounted for 76.4% and 80.1% of our net sales for the year ended December 31, 2022 and 2021, respectively. Our focus on outright sales exposes us to increased inventory risk, which includes inventory losses due to obsolescence, theft, pilferage, spoilage, and other damage. For products sourced for outright sales, we bear all risks and costs of inventory management, including shrinkage losses due to a discrepancy between our inventory based on a physical count and the amounts generated by our inventory system. If we fail to properly manage our inventory in relation to outright sales, we may suffer lower inventory turnover, which could have an adverse effect on our business, financial condition and results of operations.

The success of our business depends in part on our ability to develop and maintain good relationships with our current and future outright sales suppliers and concessionaires.

We derive approximately 99.4% of our revenue in 2022 from outright sales and sales of concession products, and our success depends on our ability to retain existing suppliers and concessionaires, and attract new suppliers and concessionaires on terms and conditions favorable to us. The sourcing of our products is dependent, in part, on our relationships with our suppliers. We have long-standing working relationships with a broad range of national and multinational suppliers across all of our retail formats.

If we are unable to maintain these relationships, or if we lose suppliers for any reason, we may not be able to continue to source products at competitive prices that both meet our standards and appeal to customers. Our five largest suppliers accounted for approximately 17.7% of our net sales for 2022. The loss of any one of these major suppliers would have an adverse effect on our sales.

We obtain deals, discounts, and rebates from suppliers, which allow us to maintain our competitive pricing. Should changes occur in market conditions or our competitive position, we may not be able to maintain or negotiate adequate support, which could have an adverse effect on our business, financial condition and results of operations.

If we are unable to maintain good relationships with our existing suppliers and concessionaires, or if we are unable to develop and maintain new supplier and concessionaire relationships, we will be unable to carry merchandise and products that are in demand and can generate profit for us. Furthermore, if any of our outright sales suppliers or concessionaires changes its distribution methods, we may experience a disruption in our product supply. As a result, our market positioning, image and reputation may be adversely affected, and our revenue and profitability may be impaired.

We rely significantly on distributors, service providers and the distribution networks of our multinational suppliers for our logistics requirements.

We rely significantly on distributors, third-party service providers and the distribution networks of our multinational suppliers for transportation, warehousing and delivery of products to our stores. The majority of our merchandise is delivered to our distribution centers from our suppliers by third-party service providers. Any deterioration in the relationships between distributors and third-party service providers or other changes relating to these parties, including changes in supply and distribution chains, could have an adverse effect on our business, financial condition and results of operations.

In addition, there can be no assurance that we will be able to effectively coordinate our logistics strategy to the degree necessary for the realization of our growth plans. As we continue to expand, we will need to ensure that we are able to secure efficient distributors and service providers for our stores to be opened in new locations.

We may experience difficulty in implementing our growth strategy.

Our growth depends on the execution of our strategy to continue establishing and successfully operating stores in new locations in the Philippines. There are a number of factors affecting our ability to implement our growth strategy, including, among others:

- favorable economic conditions and regulatory environment;
- our ability to identify suitable sites for store locations;
- our ability to lease appropriate real estate for store locations;
- our ability to bear the increase in logistics costs when regional expansion occurs;
- our ability to open new stores in a timely manner;
- our ability to introduce new brands to the market;
- our ability to continue to attract customers to our stores;
- our ability to maintain the scale and stability of our information technology systems to support our current operations and continuous business growth;
- the hiring, training and retention of skilled store personnel;
- the identification and relocation of experienced store management personnel;
- the effective management of inventory to meet the needs of our stores on a timely basis;
- the availability of sufficient levels of cash flow or necessary financing to support our expansion; and

 our ability to successfully address competitive merchandising, distribution and other challenges encountered in connection with expansion into new geographic areas and markets.

If we fail to successfully implement our growth strategy due to the absence of, or our inability to carry out, any of the above mentioned factors, or otherwise, our business, financial condition and results of operations may be materially and adversely affected.

In addition, if we are unable to successfully manage the potential difficulties associated with store growth, we may not be able to capture the scale efficiencies that we expect from expansion. If we are unable to continue to capture scale efficiencies, improve our systems, continue our cost discipline and enhance our merchandise offerings, we may not be able to achieve our goals with respect to operating margins. Furthermore, if we do not adequately refine and improve our various ordering, tracking and allocation systems, we may not be able to increase sales or reduce inventory shrinkage, which may also cause our operating margins to stagnate or decline.

We lease all of our store premises and we may not be able to continue to renew these leases or to enter into new leases in favorable locations on acceptable terms and conditions.

As of 2022, we leased all of our net selling space and all of our distribution centers. Approximately 13% of our sites are leased from related parties and 87% are leased from third parties. There is no assurance that we will be able to renew our leases on acceptable terms and conditions or at all upon their expiry. Leases of store premises in large shopping centers may not be available for extension because landlords may decide to change tenants for better commercial arrangements. There is no assurance that we will be able to enter into such new agreements with third parties on terms and conditions that are acceptable to us or at all, and our failure to do so may materially and adversely affect our business, financial condition and results of operations.

Moreover, if rent prices increase significantly throughout the Philippines, or in a particular region, it may cease to be economical to lease stores and we may have to discontinue operations at some of our stores. Any inability to renew leases as they expire or acquire new leases in other favorable locations and sites on acceptable terms and conditions, termination of the existing leases, or revision of the terms and conditions of leases to our detriment may have an adverse effect on our business, financial condition and results of operations. Further, a number of our landlords are normally granted the right to terminate the leases for cause prior to their expiration. In the event that any of our leases are terminated for any reason prior to their expiration, we will need to either close our operations at such locations or relocate to alternative premises. Relocation of any of our operations may cause disruptions to our business and may require significant expenditure, and we cannot assure that we will be able to find suitable premises on acceptable terms and conditions or at all in a timely manner.

<u>Product liability claims in respect of defective goods sold in our stores and food safety and food-borne illness concerns could adversely affect our reputation and our financial prospects.</u>

Our business involves an inherent risk of product liability, product recall, adverse publicity and exposure to public liability claims. We do not currently have any product liability insurance and will therefore be subject to the full amount of any product liability we may incur. Although each of our concessionaires and suppliers provides us with a written indemnity covering the full extent of any third-party liability we incur through their operations and sales in our stores, there is no assurance that we will be successful in obtaining such indemnity payments or that the indemnity payments will fully cover all of our costs associated with the original liability. Furthermore, under the Consumer Act, we, as a seller, distributor or importer, may be subject to sanctions for goods not in conformity with applicable consumer product quality or safety standards. If we are found responsible for damage caused by defective goods sold in our stores, the reputation of our stores may be adversely affected. This could lead to erosion of consumer confidence in our brands and a subsequent reduction in sales.

Such an event would be likely to have an adverse effect upon our business, financial condition, results of operations and prospects.

Preparation, packaging, transportation, storage and sale of fresh and freshly prepared food products and non-food products entail the inherent risk of product contamination, deterioration or defect, which could potentially lead to product recalls, liability claims and adverse publicity. Food and non-food products may contain contaminants that could, in certain cases, cause illness, injury or death. Any shipment or sale of contaminated, deteriorated or defective products may be grounds for a product liability claim or product recall. The risks of product liability claims or product recall obligations are particularly relevant in the context of our sales of freshly prepared food products. Although our suppliers bear the risk of product liability claims, we could incur adverse publicity through our association with such claims, which could have an adverse effect on our business, financial condition and results of operations.

As a means of fulfilling some of our labor requirements, a significant portion of our workforce is outsourced through third-party manpower agencies. Outsourcing carries with it certain inherent risks including potential litigation from the employees of our third-party manpower service providers who may claim an employer-employee relationship with us; and the risk that the current arrangements we currently have in place are later on found by the Department of Labor and Employment to be "labor-only contracting" which would have the consequence of effectively making us the employer of the relevant employees and thus, obliging us to extend to the relevant employees the same salaries and benefits we extend to our regular employees, which could have a significant impact on our labor costs. As the principal in the outsourcing arrangement, we can also be held jointly and severally liable with our third-party manpower service providers to the latter's employees for unpaid wages for work performed under their respective contracts, or for any violation by our manpower service providers of the provisions of the Labor Code.

We are party to a number of related party transactions.

Certain companies controlled by the VICSAL Group have significant commercial transactions with us, including leases for store spaces and purchases of goods, services and concession activities.

Such interdependence may mean that any material adverse changes in the operations or financial condition of the companies which are controlled by or under common control of the Metro Gaisano Family could adversely affect our results of operations.

We expect that we will continue to enter into transactions with companies directly or indirectly controlled by or associated with the Metro Gaisano Family. These transactions may involve potential conflicts of interest which could be detrimental to us or our shareholders. Conflicts of interest may also arise between the Metro Gaisano Family and us in a number of other areas relating to our businesses, including:

- major business combinations involving us;
- plans to develop our respective businesses; and
- business opportunities that may be attractive to both the Metro Gaisano Family and us.

The Company has a number of related party transactions that have been entered into on an arm's length basis. However, we have no assurance if the BIR will view these transactions as arm's length on the basis of its Transfer Pricing Regulations.

We can provide no assurance that our level of related party transactions will not have an adverse effect on our business or results of operations.

Our business and operations are dependent upon key executives.

Our key executives and members of management have greatly contributed to our success with their experience, knowledge, business relationships and expertise. If we are unable to fill any vacant key executive or management positions with qualified candidates, our business, operating efficiency and financial performance may be adversely affected.

Item 2 Legal Proceedings

As of December 31, 2022, neither the Company nor any of its properties is engaged in or a subject of any material litigation, claims or arbitration, including bankruptcy, receivership or similar proceedings, either as plaintiff or defendant, which could be expected to have a material effect on our financial position and we are not aware of any facts likely to give rise to any proceedings which would materially and adversely affect our business or operations.

Item 3 Submission of Matters to a Vote of Security Holders

There were no matters submitted to a vote of security holders during the year covered by this report.

PART II OPERATIONAL AND FINANCIAL INFORMATION

Item 4 Market for Issuer's Common Equity and Related Stockholder Matters

(A) Principal Market or Markets Where the Registrant's Common Equity is Traded

The Company's common stock is listed in the Philippine Stock Exchange.

The following table shows the high and low prices (in Php) of the Company's shares in the Philippine Stock Exchange:

| | | Low | High |
|-------------------------|------|------|------|
| January – March (Q1) | 2020 | 1.15 | 2.19 |
| April – June (Q2) | 2020 | 1.38 | 1.99 |
| July – September (Q3) | 2020 | 1.30 | 1.79 |
| October – December (Q4) | 2020 | 1.24 | 1.74 |
| January – March (Q1) | 2021 | 1.22 | 1.55 |
| April – June (Q2) | 2021 | 1.20 | 1.49 |
| July – September (Q3) | 2021 | 1.24 | 1.48 |
| October – December (Q4) | 2021 | 1.28 | 1.45 |
| January – March (Q1) | 2022 | 1.35 | 1.45 |
| April – June (Q2) | 2022 | 1.28 | 1.46 |
| July – September (Q3) | 2022 | 1.18 | 1.48 |
| October – December (Q4) | 2022 | 1.09 | 1.41 |
| January – March (Q1) | 2023 | 1.35 | 1.44 |

On March 31, 2023, the Company's shares closed at Php 1.39 per share.

(B) Holders

The number of shareholders of record as of March 31, 2023 was twenty-one (21). As of March 31, 2023, common shares issued were 3,429,375,000. Of these, 3,269,014,000 were outstanding, while 160,361,000 common shares were repurchased by the Company from the market.

List of Stockholders of Record as of March 31, 2023

| Rank | Name | Holdings | Rank |
|------|--|---------------|--------|
| 1 | VICSAL DEVELOPMENT CORPORATION | 2,627,427,300 | 76.62% |
| 2 | PCD NOMINEE CORPORATION (FILIPINO) | 730,694,821 | 21.31% |
| 3 | PCD NOMINEE CORPORATION (NON-FILIPINO) | 46,184,001 | 1.35% |
| 4 | VALUESHOP STORES INC. | 24,801,489 | 0.72% |
| 5 | JUAN G. YU OR JOHN PETER C. YU | 150,000 | 0.00% |
| 6 | FRANCISCO C. TIU | 75,000 | 0.00% |
| 7 | CARLOS CATANGUE CHUA | 24,000 | 0.00% |
| 8 | STEPHEN T. TEO &/OR TERESITA R. TEO | 10,000 | 0.00% |
| 9 | ASUNCION VICTOR JAYO | 5,000 | 0.00% |
| 10 | LEGASPI VIRGILIO C. | 1,000 | 0.00% |
| 11 | LAMPA ARVIN C. | 1,000 | 0.00% |
| 12 | DUNGO ELPIDIO S. | 1,000 | 0.00% |
| 13 | VALENCIA JESUS SAN LUIS | 300 | 0.00% |

| | Total Issued Shares | 3,429,375,000 | 100.00% |
|----|--|---------------|---------|
| 21 | MANUEL C. ALBERTO | 1 | 0.00% |
| 20 | JACINTO RICARDO NICANOR N. | 1 | 0.00% |
| 19 | PARAYNO JR. GUILLERMO L. | 1 | 0.00% |
| 18 | GAISANO EDWARD S. | 2 | 0.00% |
| 17 | GAISANO FRANK S. | 2 | 0.00% |
| 16 | ANG MARGARET G. | 2 | 0.00% |
| 15 | GAISANO JACK S. | 2 | 0.00% |
| 14 | AU OWEN NATHANIEL S. AU ITF: LI MARCUS | 78 | 0.00% |

(C) Dividends

Dividend Policy

Under Section 3 Article VIII of the Company's Fourth Amended By-Laws, dividends shall be declared and paid out of the unrestricted retained earnings, which shall be payable in cash, property or stock to all stockholders on the basis of outstanding stock held by them, as often and at such times as the Board of Directors may determine and in accordance with law.

On April 13, 2015, our Board of Directors approved and adopted an annual dividend payment ratio of approximately 20% of our net income after tax for the preceding fiscal year, payable in cash, property or shares, subject to the requirements of applicable laws and regulations, and circumstances which restrict the payment of dividends, including but not limited to undertaking major projects and developments which require substantial cash expenditures, or restrictions due to loan covenants.

The Board may, at any time, modify such dividend payout ratio taking into consideration various factors including: the level of our cash earnings, return on equity and retained earnings; our results for, and our financial condition at the end of, the year in respect of which the dividend is to be paid and its expected financial performance; the projected levels of capital expenditure and other investment plans; restrictions of payment of dividends that may be imposed on us by any of our financing arrangements and current and prospective debt service requirements; and such other factors as the Board deems appropriate.

Dividend History

The tables below set out the dividends declared during 2018, 2019, 2020 and 2021:

Cash Dividend

| Year | Amount Declared | Dividend Per Share | Recorded Date | Payment Date |
|------|--------------------|--------------------|------------------|---------------|
| 2018 | P205,762,500.00 | P0.06 | April 13, 2018 | May 2, 2018 |
| 2019 | P205,762,500.00 | P0.06 | April 15, 2019 | May 2, 2019 |
| 2020 | P205,762,500.00 | P0.06 | May 29, 2020 | June 15, 2020 |
| 2021 | P – | P- | _ | _ |
| 2022 | - | - | - | - |

(D) Restriction that Limits the Payment of Dividends on Common Shares

None

(E) Recent Sales of Unregistered or Exempt Securities, Including Recent Issuance of Securities Constituting an Exempt Transaction.

None

Item 5 Management's Discussion and Analysis or Plan of Operation

Results of Operations

The year ended December 31, 2022 compared with the year ended December 31, 2021

Revenue

Net Sales

For the year ended December 31, 2022, our net sales were ₱38,101.7 million, an increase of 22.1% compared to ₱31,211.3 million for the year ended December 31, 2021.

Total food retail and general merchandise business grew by 13.1% and 54.3%, respectively, over the same period last year. The growth is brought about by the full reopening of the economy, pent up domestic demand and recovery in discretionary spending.

Blended same store sales grew by 19.2% over the same period last year.

Rental income

For the year ended December 31, 2022, our rental income was ₱243.7 million, an increase of 41.3% compared to ₱172.5 million for the year ended December 31, 2021. The increase in rental income is primarily due to the re-opening of the economy and non-essential tenants have become operational. Rental concessions that were extended to tenants who continued to operate during the pandemic times were totally discontinued in the last quarter of 2022.

Costs and expenses

Cost of sales

For the year ended December 31, 2022, our cost of sales was \$\mathbb{7}30,053.2\$ million, an increase of 18.6% compared to \$\mathbb{7}25,336.4\$ million for the year ended December 31, 2021. The increase in cost of sales is lower than the increase in net sales as the general merchandise sales grew faster than the supermarket sales. General merchandise has higher margins than supermarket.

Operating expenses

For the year ended December 31, 2022, our operating expenses were ₱6,886.7 million, an increase of 15.5% compared to ₱5,962.5 million for the year ended December 31, 2021. While the Company continued to implement cost reduction and saving measures, there were significant increases in rent which were based on percentage of sales and minus the rental concessions given during the pandemic, and utilities expenses as fuel and electricity rates spiked during the year.

Interest and other income

For the year ended December 31, 2022, our interest and other income was ₱350.9 million, an increase of 788.4% compared to ₱39.5 million for the year ended December 31, 2021.

Factors that contributed to the increase include the recognition of gain on lease modification amounting to \$\mathbb{P}\$106.3 million coming from revision of existing contracts with lessors. In addition, gain on insurance claims pertaining to recoveries and reimbursement of losses for property damages and business interruption due to Typhoon Odette in 2021 was also recognized during the year amounting to \$\mathbb{P}\$53.7 million. Higher interest income and forex gains also contributed to the increase this year.

Finance costs

For the year ended December 31, 2022, our finance costs were ₱523.5 million, an increase of 11.5% compared to ₱469.5 million for the year ended December 31, 2021. The increase is primarily driven by the increase in interest expense related to the Company's outstanding loans payable,

Provision for income tax

For the year ended December 31, 2022, our provision for income tax was ₱315.4 million, an increase of 1272.5% compared to the benefit from income tax of ₱26.9 million for the year ended December 31, 2021. The increase in provision for income tax was primarily due to the increase in income before tax.

Net income

As a result of the foregoing, for the year ended December 31, 2022, net income was ₱917.3 million, a huge improvement of 388.4% compared to the net loss of ₱318.1 million for the year ended December 31, 2021.

The year ended December 31, 2021 compared with the year ended December 31, 2020

Revenue

Net Sales

For the year ended December 31, 2021, our net sales were ₱31,211.3 million, a decrease of 0.2% compared to ₱31,286.3 million for the year ended December 31, 2020.

Both food retail and general merchandise declined by 0.2% over the same period last year. In the middle of March 2021, department stores were temporarily closed brought about by the COVID-19 outbreak. These were gradually opened but were faced with customer traffic constraint since community quarantine is still in effect and as consumers prioritized the purchase of essential goods in general.

Blended same store sales declined by 5.2% over the same period last year.

Rental income

For the year ended December 31, 2021, our rental income was ₱172.5 million, an increase of 17.5% compared to ₱146.8 million for the year ended December 31, 2020. The increase is primarily due to the gradual re-opening of non-essential tenants.

Costs and expenses

Cost of sales

For the year ended December 31, 2021, our cost of sales was ₱25,336.4 million, an increase of 1.5% compared to ₱24,960.2 million for the year ended December 31, 2020. Cost of sales increased slightly higher than net sales as consumers prioritized the purchase of essential goods in general, which typically has low margins.

Operating expenses

For the year ended December 31, 2021, our operating expenses were \$\mathbb{P}5,962.5\$ million, a decrease of 12.0% compared to \$\mathbb{P}6,775.5\$ million for the year ended December 31, 2020. The decrease in operating expenses is mainly attributable to the increased efficiency and continuous cost reduction and saving measures implemented by the Company.

Interest and other income

For the year ended December 31, 2021, our interest and other income was ₱39.5 million, a decrease of 85.3% compared to ₱269.2million for the year ended December 31, 2020.

The decrease is caused by the timing of recognition of recovery from insurance claims of the Company for inventory, property and business interruption of a supermarket and department store that were damaged by fire in January 2018. This amounted to nil and ₱104.4 million for the year ended December 31, 2021 and 2020, respectively.

In addition, there is a decrease in interest income due to lower placements coupled with lower interest rates which ranges from 0.1% to 2.0% this year. This amounted to ₱29.1 million and ₱50.8 million in 2021 and 2020, respectively.

Finance costs

For the year ended December 31, 2021, our finance costs were ₱469.5 million, a decrease of 8.3% compared to ₱512.2 million for the year ended December 31, 2020. The decrease is primarily driven by the decrease in finance cost related to lease liabilities, offset with the increase on finance costs related to the Company's outstanding loans payable.

Benefit from income tax

For the year ended December 31, 2021, our benefit from income tax was ₱26.9 million, a decrease of 71.9% compared to ₱95.9 million for the year ended December 31, 2020. The decrease in benefit from income tax was primarily due to the improvement in loss before tax.

Net loss

As a result of the foregoing, for the year ended December 31, 2021, net loss was ₱318.1 million, an improvement of 29.2% compared to the net loss of ₱449.6 million for the year ended December 31, 2020.

The year ended December 31, 2020 compared with the year ended December 31, 2019

Revenue

Net Sales

For the year ended December 31, 2020, our net sales were ₱31,286.3 million, a decrease of 15.0% compared to ₱36,790.2 million for the year ended December 31, 2019.

Total food retail business increased by 1.1%, while total general merchandise business declined by 45.7% over the same period last year. In the middle of March 2020, department stores were temporarily closed brought about by the COVID-19 outbreak. These were gradually opened but were faced with customer traffic constraint since community quarantine is still in effect and as consumers prioritized the purchase of essential goods in general.

Blended same store sales declined by 19.3% over the same period last year brought about by the decline in sales of our general merchandise business.

Rental income

For the year ended December 31, 2020, our rental income was ₱146.8 million, a decrease of 42.6% compared to ₱255.8 million for the year ended December 31, 2019. Decrease in rental income is primarily due to the temporary closure of non-essential tenants as a result of the community quarantine

brought about by the COVID-19 outbreak, as well as, rental concessions extended to tenants who continued to operate.

Costs and expenses

Cost of sales

For the year ended December 31, 2020, our cost of sales was ₱24,960.2 million, a decrease of 12.7% compared to ₱28,592.5 million for the year ended December 31, 2019. Cost of sales declined slower than net sales since the food business which typically has a higher cost of sales compared to our general merchandise business continued to thrive despite the COVID-19 outbreak, while our general merchandise business declined.

Operating expenses

For the year ended December 31, 2020, our operating expenses were ₱6,775.5 million, a decrease of 8.3% compared to ₱7,390.2 million for the year ended December 31, 2019.

The decrease in operating expenses was primarily driven by the disrupted operations of department stores due to COVID-19 pandemic, offset by the recognition of non-recurring expenses in connection with the streamlining of operations and rationalization of stores and workforce of the Company in response to the impact of COVID-19 pandemic amounting to \$\mathbb{P}270.2\$ million.

Interest and other income

For the year ended December 31, 2020, our interest and other income was ₱269.2 million, a decrease of 62.0% compared to ₱709.3 million for the year ended December 31, 2019.

The decrease is caused by the timing of recognition of recovery from insurance claims of the Company for inventory, property and business interruption of a supermarket and department store that were damaged by fire in January 2018. This amounted to ₱104.4 million and ₱538.7 million for the year ended December 31, 2020 and 2019, respectively.

In addition, there is a decrease in interest income due to lower placements coupled with lower interest rates which ranges from 0.1% to 4.5% this year. This amounted to ₱50.8 million and ₱101.9 million in 2020 and 2019, respectively.

Finance costs

For the year ended December 31, 2020, our finance costs were ₱512.2 million, a decrease of 15.7% compared to ₱607.5 million for the year ended December 31, 2019. The decrease is primarily driven by the decrease in finance cost related to lease liabilities, offset with the increase on finance costs related to the Company's outstanding loans payable.

Provision for (benefit from) income tax

For the year ended December 31, 2020, our benefit from income tax was ₱95.9 million, a decrease of 124.6% compared to the provision for income tax of ₱389.4 million for the year ended December 31, 2019. The decrease in provision for income tax was primarily due to the decrease in income before tax

Net income (loss)

As a result of the foregoing, for the year ended December 31, 2020, net loss was ₱449.6 million, a decrease of 158.0% compared to the net income of ₱775.6 million for the year ended December 31, 2019.

Financial Position

The year ended December 31, 2022 compared with the year ended December 31, 2021

As of December 31, 2022 and 2021, our net current assets, or the difference between total current assets and total current liabilities, were ₱7,007.1 million and ₱3,449.7million, respectively, representing a positive net working capital position.

Current Assets

Our current assets consist of cash and cash equivalents, trade and other receivables, merchandise inventories and other current assets. Total current assets as of December 31, 2022 and 2021 were \$\mathbb{P}\$12,243.1 million and \$\mathbb{P}\$8,298.6 million, respectively. The increase of 47.5% in current assets is due to the increase in cash and cash equivalents, receivables, and merchandise inventories. Short-term investment and other current assets, on the other hand, have decreased.

As of December 31, 2022, short-term investment amounted to nil, receivables totaled ₱954.8 million, merchandise inventories totaled ₱5,495.3 million and other current assets totaled ₱630.4 million. As of December 31, 2021, short-term investment totaled ₱1,091.6 million, receivables totaled ₱669.9 million, merchandise inventories totaled ₱4,163.0 million and other current assets totaled ₱702.3 million.

As of December 31, 2022, cash and cash equivalents amounted to ₱5,162.6 million, an increase of 208.8% from ₱1,671.8 million as of December 31, 2021. The increase is mainly attributable to the availment of long-term loans amounting to ₱2,500.0 million and ₱2,073.7 million net cash provided by operating activities, offset by payments of loans payable and lease liabilities amounting to ₱1,000.0 million and ₱532.2 million, respectively and acquisition of property equipment amounting to ₱544.7 million.

Noncurrent Assets

Our noncurrent assets consist of property and equipment, right-of-use assets, deferred tax assets—net and other non-current assets. Total noncurrent assets as of December 31, 2022 and 2021 were ₱10,495.9 million and ₱11,137.1 million, respectively. The decrease of 5.8% in noncurrent assets is significantly due to the decrease in right-of-use assets amounting to ₱392.4 million, and reduction in deferred tax assets — net amounting to ₱213.0 million.

Current Liabilities

Total current liabilities as of December 31, 2022 and 2021 were ₱5,236.0 million and ₱4,848.9 million, respectively. As of December 31, 2022 and 2021, trade and other payables totaled ₱4,820.5 million and ₱3,537.0 million, respectively, which consisted primarily of trade payables to our suppliers for purchases of inventory. Loans payable - current portion amounted to ₱130.2 million and ₱1,000.0 million as of December 31, 2022 and 2021, respectively.

Noncurrent Liabilities

Total noncurrent liabilities as of December 31, 2022 and 2021 were ₱8,442.0 million and ₱6,413.6 million, respectively. The increase of 31.6% in noncurrent liabilities is significantly due to the availment of long term loans of ₱2,500.0 million in March 2022, offset by the movement in lease liabilities as a result of lease modifications

The year ended December 31, 2021 compared with the year ended December 31, 2020

As of December 31, 2021 and 2020, our net current assets, or the difference between total current assets and total current liabilities, were ₱3,449.7 million and ₱2,996.5 million, respectively, representing a positive net working capital position.

Current Assets

Our current assets consist of cash, short-term investments, trade and other receivables, merchandise inventories and other current assets. Total current assets as of December 31, 2021 and 2020 were ₱8,298.6 million and ₱9,722.5 million, respectively. The decrease of 14.6% in current assets is due to the decrease in inventories and cash and cash equivalents.

As of December 31, 2021, short-term investment totaled ₱1,091.6 million, receivables totaled ₱669.9 million, merchandise inventories totaled ₱4,163.0 million and other current assets totaled ₱702.3 million. As of December 31, 2020, short-term investment totaled ₱1,270.6 million, receivables totaled ₱672.1 million, merchandise inventories totaled ₱4,981.6 million and other current assets totaled ₱540.9 million.

As of December 31, 2021, cash and cash equivalents amounted to ₱1,671.8 million, a decrease of 25.9% from ₱2,257.3 million as of December 31, 2020. The decrease were mainly attributable to the additions to property and equipment amounting to ₱790.8 million and payment for lease liabilities of ₱677.2 million, offset by the decrease in short-term investments of ₱179.0 million and the ₱763.9 million cash provided by operating activities.

Noncurrent Assets

Our noncurrent assets consist of property and equipment, right-of-use assets, deferred tax assets—net and other non-current assets. Total noncurrent assets as of December 31, 2021 and 2020 were ₱11,137.1 million and ₱11,651.4 million, respectively. The decrease of 4.4% in noncurrent assets is significantly due to the movement in right-of-use assets as a result of lease modifications, recognition of allowance for impairment losses, as well as, the depreciation and amortization.

Current Liabilities

Total current liabilities as of December 31, 2021 and 2020 were ₱4,848.9 million and ₱6,726.0 million, respectively. As of December 31, 2021 and 2020, trade and other payables totaled ₱3,537.0 million and ₱4,642.3 million, respectively, and consisted primarily of trade payables to our suppliers for purchases of inventory. Loans payable - current portion amounted to ₱1,000.0 million and ₱1,500.0 million as of December 31, 2021 and 2020, respectively.

Noncurrent Liabilities

Total noncurrent liabilities as of December 31, 2021 and 2020 were ₱6,413.6 million and ₱6,111.6 million, respectively. The increase of 4.9% in noncurrent liabilities is significantly due to the availment of a long term loan of ₱500.0 million, offset by the movement in lease liabilities as a result of lease modifications.

The year ended December 31, 2020 compared with the year ended December 31, 2019

As of December 31, 2020 and 2019, our net current assets, or the difference between total current assets and total current liabilities, were ₱2,996.5 million and ₱3,123.8 million, respectively, representing a positive net working capital position.

Current Assets

Our current assets consist of cash, short-term investments, trade and other receivables, merchandise inventories and other current assets. Total current assets as of December 31, 2020 and 2019 were ₱9,722.5 million and ₱9,816.0 million, respectively. The decrease of 1.0% in current assets is due to the decrease in receivables and cash and cash equivalents, offset by the increase in short-term investment, inventories and other current assets.

As of December 31, 2020, short-term investment totaled ₱1,270.6 million, receivables totaled ₱672.1 million, merchandise inventories totaled ₱4,981.6 million and other current assets totaled ₱540.9 million. As of December 31, 2019, short-term investment totaled ₱629.6 million, receivables totaled ₱1,146.3 million, merchandise inventories totaled ₱4,636.6 million and other current assets totaled ₱494.4 million.

As of December 31, 2020, cash and cash equivalents amounted to ₱2,257.3 million, a decrease of 22.4% from ₱2,909.1 million as of December 31, 2019. The decrease were mainly attributable to the additions to property and equipment amounting to ₱737.2 million, increase in short-term investments of ₱641.1 million, dividend payment amounting to ₱205.8 million and payment for lease liabilities of ₱1,002.0 million, offset by the loan proceeds of ₱1,500.0 million and ₱472.4 million cash provided by operating activities.

Noncurrent Assets

Our noncurrent assets consist of property and equipment, right-of-use assets, deferred tax assets—net and other non-current assets. Total noncurrent assets as of December 31, 2020 and 2019 were ₱11,651.4 million and ₱13,548.6 million, respectively. The decrease of 14.0% in noncurrent assets is significantly due to the movement in right-of-use assets as a result of lease modifications, recognition of allowance for impairment losses, as well as, the depreciation and amortization.

Current Liabilities

Total current liabilities as of December 31, 2020 and 2019 were ₱6,726.0 million and ₱6,692.2 million, respectively. As of December 31, 2020 and 2019, trade and other payables totaled ₱4,642.3 million and ₱5,409.5 million, respectively, and consisted primarily of trade payables to our suppliers for purchases of inventory. Loans payable outstanding amounted to ₱1,500.0 million and nil as of December 31, 2020 and 2019, respectively.

Noncurrent Liabilities

Total noncurrent liabilities as of December 31, 2020 and 2019 were ₱6,111.6 million and ₱7,436.4 million, respectively. The decrease of 17.8% in noncurrent liabilities is significantly due to the movement in lease liabilities as a result of lease modifications.

Cash Flows

The following table sets out information from our statements of cash flows for the periods indicated.

| | For the years ended December 31, | | |
|--|----------------------------------|------------|----------------|
| | 2022 | 2021 | 2020 |
| | (1) | ₱ million) | |
| Net cash flows generated from operating activities | ₱ 2,073.7 | ₱763.9 | ₱ 472.4 |
| Net cash flows provided (used in) investing activities | 523.7 | (568.6) | (1,410.3) |
| Net cash flows provided (used in) financing activities | 844.5 | (783.6) | 292.2 |

| ₱3,441.9 | (₱588.3) | (₱645.7) |
|----------|----------|----------|

Net cash flows from operating activities

Our net cash flows from operating activities for the year ended December 31, 2022 was \$\mathbb{P}2,073.7\$ million, which is comprised of operating income before working capital changes of \$\mathbb{P}2,537.1\$ million, adjusted for changes in working capital and interest received, partially offset by income tax, interest, and retirement benefits paid. The changes in working capital were attributable to the increase in merchandise inventory and receivables of \$\mathbb{P}1,367.5\$ million and \$\mathbb{P}236.2\$ million, respectively, and offset by the increase in trade and other payables of \$\mathbb{P}1,285.2\$ million.

Our net cash flows from operating activities for the year ended December 31, 2021 was \$\mathbb{P}763.9\$ million, which is comprised of operating income before working capital changes of \$\mathbb{P}1,387.2\$ million, adjusted for changes in working capital and interest received, partially offset by income tax, interest and retirement benefits paid. The changes in working capital were mainly attributable to the decrease in trade and other payables of \$\mathbb{P}1,112.6\$ million and increase in other current assets of \$\mathbb{P}212.7\$ million, offset by the decrease in merchandise inventory of \$\mathbb{P}764.6\$ million.

Our net cash flows from operating activities for the year ended December 31, 2020 was \$\mathbb{P}472.4\$ million, which is comprised of operating income before working capital changes of \$\mathbb{P}1,603.6\$ million, adjusted for changes in working capital, proceeds from insurance claims on merchandise inventory and interest received, partially offset by income tax and interest paid. The changes in working capital were mainly attributable to the decrease in trade and other payables of \$\mathbb{P}834.5\$ million, increase in merchandise inventory of \$\mathbb{P}390.5\$ million and increase in other current assets of \$\mathbb{P}22.3\$ million, offset by the decrease in receivables of \$\mathbb{P}339.3\$ million.

Net cash flows used in investing activities

For the year ended December 31, 2022, net cash flows provided by investing activities was ₱523.7 million, generated from proceeds from short-term investments of ₱1,091.6 million and proceeds from sale of property and equipment of ₱49.4 million. This is partially offset by the acquisitions of property and equipment for the construction and fit outs of new stores and improvements of existing stores totaling ₱544.7 million and by the increase in other noncurrent assets by ₱72.6 million.

For the year ended December 31, 2021, net cash flows used in investing activities was ₱568.6 million, which is significantly due to the acquisitions of property and equipment for the construction and fit outs of new stores amounting to ₱790.8 million, offset by the decrease in short-term investments by ₱179.0 million and decrease in other noncurrent assets by ₱43.2 million.

For the year ended December 31, 2020, net cash flows used in investing activities was ₱1,410.3 million, which is significantly due to the acquisitions of property and equipment for the construction and fit outs of new stores amounting to ₱737.2 million, increase in short-term investments by ₱641.1 million and increase in other noncurrent assets by ₱32.1 million.

Net cash flows used in financing activities

Net cash flows provided by financing activities was ₱844.5 million for the year ended December 31, 2022, mainly generated from the availment of long-term loans of ₱2,500.0 million, and partially offset by payments of loans payable and lease liabilities amounting to ₱1,000.0 and ₱532.2 million, respectively, as well as payments for the purchase of ₱104.6 million treasury stocks.

Net cash flows used in financing activities was ₱783.6 million for the year ended December 31, 2021, as a result of the payments of lease liabilities amounting to ₱677.2 million and purchase of treasury stock amounting to ₱102.6 million.

Net cash flows generated from financing activities was ₱292.2 million for the year ended December 31, 2020, as a result of proceeds from loan of ₱1,500.0 million offset by payments of lease liabilities amounting to ₱1,002.0 million and payment of cash dividends amounting to ₱205.8 million declared on May 14, 2020.

Indebtedness

As of December 31, 2022 and 2021, outstanding loans payable amounted to ₱2,981.1 million and ₱1,496.7 million, respectively.

Key Performance Indicators

| | For the years ended December 31, | | |
|--|----------------------------------|-----------|-----------|
| | 2022 | 2021 | 2020 |
| The Company | | | |
| Net Sales ⁽¹⁾ (₱ millions) | 38,101.7* | 31,211.3* | 31,286.3* |
| Average Basket Size ⁽²⁾ (₱) | 1,002.0* | 1,067.7* | 929.5* |
| Same store sales growth ⁽³⁾ (%) | 19.2%* | -5.2%* | -19.3%* |
| Number of Stores | 62* | 61* | 56* |
| Net selling area ⁽⁴⁾ (sqm) | 249,824* | 247,576* | 224,282* |

^{*}excludes discontinued operations and temporary closure of stores

Notes:

- (1) Net sales are gross sales, net of discounts and returns.
- (2) Average basket size is the amount of net sales divided by the number of transactions for a given period.
- (3) Same store sales growth is the comparisons of net sales between two periods generated by the relevant stores. The stores that are included in comparisons are those that have operated for at least 12 months preceding the beginning of the last month of the reporting period. The comparison for each store takes into account net sales by that store during the same period it was in operation in both the reporting period and the period of comparison. The net sales of all the relevant stores in the relevant period are then aggregated and compared.
- (4) Net selling space is the area of the store where items are displayed, excluding the backroom and warehouse.

Quantitative and qualitative disclosure of market risk

Our principal financial instruments consist of cash and cash equivalent, short-term investment and receivables. The main purpose of our financial instruments is to fund our operations and capital expenditures. We do not actively engage in the trading of financial assets for speculative purposes nor do we write options. The main risks arising from our financial instruments are liquidity risk and credit risk. See Note 27 of the notes to our audited financial statements.

Liquidity risk

Liquidity or funding risk is the risk that an entity will encounter difficulty in raising funds to meet commitments associated with financial instruments. The Company's exposure to liquidity risk relates primarily to its short-term obligations. The Company seeks to manage its liquidity profile by maintaining cash at a certain level and ensuring the availability of ample unused revolving credit facilities from banks as back-up liquidity that will enable it to finance its operating expenses. The

Company maintains a level of cash deemed sufficient to finance operations. As part of its liquidity risk management, the Company regularly evaluates its projected and actual cash flows.

Credit Risk

Credit risk is the risk that one party to a financial instrument will fail to discharge an obligation and cause the other party to incur a financial loss. The Company's receivables are actively monitored by its collection department to avoid significant concentrations of credit risk. The Company manages the level of credit risk it accepts through comprehensive credit risk policies setting out the assessment and determination of what constitutes credit risk for the Company. The Company's policies include: setting up of exposure limits for each counterparty; reporting of credit risk exposures; monitoring of compliance with credit risk policy; and review of credit risk policy for pertinence and the changing environment.

Trends, Events or Uncertainties that have had or that are reasonably expected to affect revenues and income

- (i) There are no known trends, events or uncertainties that have had or that are reasonably expected to have a material effect on Company's liquidity.
- (ii) There are no known events that will trigger direct or contingent financial obligation that is material to the company, including any default or acceleration of an obligation.
- (iii) There are no material off-balance sheet transactions, arrangements, obligations (including contingent obligations), and other relationships of the company with unconsolidated entries or other persons created during the reporting period.
- (iv) There are no material commitments for capital expenditures, general purposes of such commitments, expected sources of funds for such expenditures.
- (v) There are no known trends, events or uncertainties that have had or that are reasonably expected to have a material effect on Sales.
- (vi) The Company experiences seasonal fluctuations in operations. Historically, sales peak in December of each year, thereafter it slows down in the first quarter of the year and begins to increase in the second quarter, driven by the summer season, the school break in April and May, and particularly the beginning of the school year in the month of June. This is followed by a slowdown in sales in the third quarter due to the rainy season.

Item 6 Financial Statements and Supplementary Schedules

The financial statements are filed as part of this report.

Item 7 Changes in and Disagreements with Accountants on Accounting and Financial Disclosures

(A) External Audit Fees and Services

Audit and Audit - Related Fees

The following table sets out the aggregate fees billed to the Company and its subsidiaries for the last three years for professional services rendered by SyCip, Gorres Velayo & Co.,

| Audit and Audit-Related Fees* | 2022 | 2021 | 2020 |
|--|--------------|--------------|--------------|
| Fees for services that are normally provided by the external auditor in connection with statutory and regulatory filings or engagements | 2,079,000.00 | 1,890,000.00 | 1,890,000.00 |
| Fees for tax-related services | 508,138.00 | 320,000.00 | 861,098.00 |
| All Other Fees | 327,900.00 | 321,000.00 | 299,000.00 |
| TOTAL | 2,915,038.00 | 2,531,000.00 | 3,050,098.00 |

^{*}exclusive of VAT

All Other Fees pertain to fees paid by the Company for the certification of the Company's Disbursement of IPO Proceeds and Progress Report. Fees for tax-related services pertains to the assistance provided by SGV in handling BIR tax assessments.

There were no disagreements with the external auditors on any matter of accounting principles or practices, financial statement disclosure, or auditing scope or procedure, which, if not resolved to their satisfaction, would have caused the auditors to make reference thereto in their reports on the financial statements of the Company.

No other service was provided by external auditors to the Company for the years ended December 31, 2022, 2021 and 2020.

The Audit and Risk Committee approves any engagement for the services of the external auditor. After reviewing the need for the services of the external auditor, the Audit and Risk Committee shall review the engagement proposal submitted. If the Audit and Risk Committee finds the engagement proposal acceptable, the Audit and Risk Committee then approves and passes a resolution appointing the external auditor and recommends that the said resolution be endorsed for the approval of the Company's stockholders during the Annual Meeting of the Stockholders of the Company. The stockholders of the Company then approve and ratify the recommendation of the Audit and Risk Committee during the Annual Stockholders' Meeting.

PART III CONTROL AND COMPENSATION INFORMATION

Item 8 Directors and Executive Officers of the Issuer

(A) Board of Directors and Executive Officers of the Registrant

Currently, the Board consists of seven (7) members, of which two (2) are independent directors.

The Table below sets forth certain information regarding the members of our Board:

| Name | Age | Nationality | Position |
|-------------------------------|-----|-------------|----------------------|
| 1. Frank S. Gaisano | 65 | Filipino | Chairman |
| 2. Jack S. Gaisano | 69 | Filipino | Director |
| 3. Edward S. Gaisano | 67 | Filipino | Director |
| 4. Margaret G. Ang | 71 | Filipino | Director |
| 5. Manuel C. Alberto | 57 | Filipino | Director |
| 6. Guillermo L. Parayno, Jr. | 74 | Filipino | Independent Director |
| 7. Ricardo Nicanor N. Jacinto | 62 | Filipino | Independent Director |

Messrs. Frank S. Gaisano, Jack S. Gaisano, Edward S. Gaisano, and Ms. Margaret G. Ang have served their respective offices since the incorporation of the Company on August 2003. Mr. Manuel C. Alberto was elected as Director on December 17, 2018, and assumed the position effective January 1, 2019, to fill in the vacancy in the Board due to the retirement of Mr. Arthur Emmanuel. The independent directors, Mr. Guillermo L. Parayno, Jr. and Mr. Ricardo Nicanor N. Jacinto, were elected on July 16 and 27, 2015, respectively. All Board Members were re-elected to the Board during the last Annual Stockholders' Meeting held on May 6, 2022.

There are no other directors who declined to stand for re-election to the board of directors since the date of the last annual meeting of the stockholders for any reason whatsoever.

Board of Directors – Brief Description and Experience for the Last Five (5) Years

Frank S. Gaisano, 65, has been the Company's Chairman and Chief Executive Officer since 2012 and has served on the board of directors since 2003. He holds a Bachelor of Science degree in Civil Engineering, which he received from the Cebu Institute of Technology in 1978, and is a board-certified civil engineer. Presently, Mr. Gaisano also serves as Chairman of Pacific Mall Corporation. He is also a Director of AB Capital & Investment Corporation, Vicsal Development Corporation, Filipino Fund, Inc., Taft Property Venture Development Corporation, Taft Punta Engaño Property Inc. and HTLand, Inc. Additionally, he is a Trustee of Vicsal Foundation, Incorporated.

Jack S. Gaisano, 69, has been a Director of the Company since 2003. He received a Bachelor of Science degree in Chemical Engineering from the University of San Carlos, Cebu City in 1976 and is a board-certified chemical engineer. He currently also serves as Chairman and President of Taft Property Venture Development Corporation and Midland Development Corporation. He is the President of HTLand, Inc. He is also a Director of Vicsal Development Corporation and Pacific Mall Corporation.

Edward S. Gaisano, 67, has served as a Director of the Company since 2003. He has been a board-certified Doctor of Medicine since 1980. Mr. Gaisano is currently Chairman and President of Vicsal Development Corporation. He is also Chairman of Wealth Development Bank Corporation, Hyundai Alabang, Inc. and Hyundai Southern Mindanao, Inc. He is a Director of Taft Property

Venture Development Corporation and is the President of Pacific Mall Corporation and former President of the Cebu Chamber of Commerce & Industry. Additionally, Mr. Gaisano is a member of the Society of Fellows of the Institute of Corporate Directors.

Margaret G. Ang, 71, has served as Director of the Company since 2003 and its Corporate Secretary until July 26, 2015. Ms. Ang received a Bachelor of Science degree, major in Accounting (1974, Cum Laude), from the University of San Carlos, Cebu City and is a certified public accountant. She currently serves as Director, Corporate Secretary and Treasurer of Vicsal Development Corporation, Taft Property Venture Development Corporation and Vicsal Securities & Stock Brokerage, Inc. Ms. Ang is also the President of Filipino Fund, Inc. and of Grand Holidays, Inc. Additionally, she serves as a Director of Manila Water Consortium, Inc. and as a Trustee of Vicsal Foundation, Incorporated.

Manuel C. Alberto, 57, was elected as Director of the Company, and appointed as President and Chief Operating Officer, on December 17, 2018, and assumed the position effective January 1, 2019, replacing Mr. Arthur Emmanuel who retired on December 31, 2018. Before his election/appointment as President and Chief Operating Officer, he served as the Company's Chief Merchandising and Marketing Officer. He earned his Bachelor of Arts in Communication (1989) from Santa Clara University, California, USA and obtained his Master's degree in Management (1998) from the Asian Institute of Management. Before joining the Company, he served as President & General Manager of Philippine Family Mart Inc. (2014-2018), VP & Business Unit Head (2013-2015) & VP of Operations (2001-2010) of Rustan Supercenters, Inc., National Operation Director of Jollibee Foods Corp (2010-2013), Store General Manager of Pilipinas Makro Inc. (1998-2001) and Store Manager of Stroud's Linen, USA.

Ricardo Nicanor N. Jacinto, 62, was elected as an independent Director of the Company on July 27, 2015. He obtained his Master's Degree in Business Administration from Harvard University in 1986. Mr. Jacinto is the Chairman of SBS Philippines Corporation and Chairman and Independent Director of Maybank ATR Kim Eng Capital Partners, Inc. and Maybank ATR Kim Eng Securities, Inc. He is a Director of Torre Lorenzo Development Corp., and Independent Director of Maybank Securities (Thailand) Public Company Limited, and Etiqa Life and General Assurance Philippines, Inc. He is also a Lecturer of University of the Philippines – CE Virata School of Business. Mr. Jacinto previously served as CEO of the Institute of Corporate Directors (2013-2017) and Managing Director of Ayala Corporation (1997-2011). During the last two years of his tenure at Ayala Corporation, he was seconded to Habitat for Humanity as its Chief Executive Officer.

Guillermo L. Parayno, Jr., 74, was elected as an independent Director of the Company on July 16, 2015. Mr. Parayno is also the Chairman and CEO of E-Konek Pilipinas, Inc. and the Director and Vice Chairman of Philippine Veterans Bank. He is also President of the Parayno Consultancy Services on logistics and distribution, customs, information, technology and taxation, and the Chairman and President of Bagong Silang Farms, Inc. Previously, Mr. Parayno led several Asian Development Bank Missions relating to Trade Facilitation and served as Commissioner of Customs from 1992 to 1998, and Commissioner of the Bureau of Internal Revenue from 2002-2005.

Officers

The following are the names, ages, positions and citizenships of the incumbent officers of the Company:

| Name | Age | Nationality | Position |
|-------------------|-----|--------------------|-------------------------------------|
| Frank S. Gaisano | 65 | Filipino | Chairman & Chief Executive Officer |
| Manuel C. Alberto | 57 | Filipino | President & Chief Operating Officer |

| Joselito G. Orense | 57 | Filipino | Treasurer & Chief Financial Officer |
|-------------------------------------|----|----------|--|
| Vincent E. Tomaneng | 55 | Filipino | Corporate Secretary and Chief Legal Counsel |
| Theresa Marie C. Puno- dela Peña | 39 | Filipino | Assistant Corporate Secretary & Compliance Officer |

Brief Description - Officers

Joselito G. Orense, 57, was appointed as the Treasurer & Chief Financial Officer on March 16, 2016. He is a Certified Public Accountant. He earned his Bachelor of Science in Business Administration and Accountancy (1987, Cum Laude) from the University of the Philippines, Diliman and obtained his Master's degree in Business Management from the Asian Institute of Management in 1991. Prior to joining the Company in November 2015 as Deputy CFO, he has served as Chief Financial Officer of All Value Holdings Corp. (2012 to 2015), Adidas Philippines (2004 to 2010), and Golden Arches Development Corporation (Director of Accounting, and CFO, 1996 to 2002).

Vincent E. Tomaneng, 55, was appointed as the Corporate Secretary on July 27, 2015. He earned his Bachelor of Laws (1994) and Bachelor of Science in Accountancy (1988, Magna Cum Laude) degrees from the University of San Carlos in Cebu City. He is presently the Group General Counsel of Vicsal Development Corporation and the Metro Gaisano Group of Companies. Prior to joining Vicsal and the Metro Gaisano Group in May 2003, he has worked with Sycip Salazar Hernandez & Gatmaitan Law Offices as a Senior Associate (1997 to 2003) and with Sycip Gorres Velayo & Co., CPA's as a Tax Supervisor (1988 to 1996). He is presently the Director and Corporate Secretary of Filipino Fund, Inc. from 2014, and Corporate Secretary of HTLand, Inc. from 2014, a Director of Pacific Mall Corporation from 2010, and the Vice-President-External of Vicsal Foundation, Incorporated since February 2021.

Theresa Marie C. Puno-dela Peña, 39, was appointed as the Assistant Corporate Secretary and Compliance Officer on January 28, 2022, and assumed the position on February 1, 2022. She earned her Bachelor of Science in Mathematics (2005) from the University of the Philippines, Diliman and obtained her Bachelor of Laws (2010) degree from the University of San Carlos in Cebu City. Prior to joining the Company, she has served as Securities Counsel of the Securities and Exchange Commission (2011-2021).

(B) Significant Employees

The Company has no significant employee or personnel who is not an executive officer but is expected to make a significant contribution to the business.

(C) Family Relationships

Family relationships (by consanguinity or affinity within the fourth civil degree) between Directors and members of the Company's senior management are as follows:

Frank S. Gaisano, Chairman of the Board of Directors, Jack S. Gaisano, Edward S. Gaisano and Margaret G. Ang, Directors of the Company, are siblings.

Apart from the foregoing, there are no other family relationships up to the fourth civil degree either by consanguinity or affinity among directors or executive officers of the Company.

(D) Involvement in certain Legal Proceedings of Directors and Executive Officers

To the best of the Company's knowledge and belief and after due inquiry, none of the Company's directors, nominees for election as director, or executive officers have in the five-year period prior to the date of this Report: (1) had any petition filed by or against any business of which such person was a general partner or executive officer either at the time of the bankruptcy or within a two-year period of that time; (2) have been convicted by final judgment in a criminal proceeding, domestic or foreign, or have been subjected to a pending judicial proceeding of a criminal nature, domestic or foreign, excluding traffic violations and other minor offenses; (3) have been the subject of any order, judgment, or decree, not subsequently reversed, suspended or vacated, of any court of competent jurisdiction, domestic or foreign, permanently or temporarily enjoining, barring, suspending or otherwise limiting their involvement in any type of business, securities, commodities or banking activities; or (4) have been found by a domestic or foreign court of competent jurisdiction (in a civil action), the Philippine SEC or comparable foreign body, or a domestic or foreign exchange or other organized trading market or self-regulatory organization, to have violated a securities or commodities law or regulation, such judgment having not been reversed, suspended, or vacated.

There are no material pending legal proceedings to which the Company or any of its subsidiaries and affiliates is a party.

Item 9 Executive Compensation

Summary Compensation Table

The following table sets out the Company's Chairman and Chief Executive Officer and four most highly compensated senior officers of the Company for the last three (3) years and projected for the ensuing year (2023):

| Name | Position | Year | Aggregate Salary (Annual) | Bonus | Other Annual Compensation |
|------------------|----------------|------|---------------------------|-------|------------------------------|
| Frank S. | Chairman and | 2022 | Php47,457,667.85 | _ | Php7,280,929.08 |
| Gaisano | Chief | | - | | |
| | Executive | | | | |
| | Officer | | | | |
| Manuel C. | President and | 2022 | | | |
| Alberto | Chief | | | | |
| | Operating | | | | |
| | Officer | | | | |
| Conchita G. | Deputy Chief | 2022 | | | |
| Lazaro | Marketing and | | | | |
| | Merchandising | | | | |
| | Officer | | | | |
| Joselito G. | Chief | 2022 | | | |
| Orense | Financial | | | | |
| | Officer and | | | | |
| | Treasurer | | | | |
| Fili P. | Chief Strategy | 2022 | | | |
| Mercado | and | | | | |
| | Governance | | | | |
| | Officer | | | | |
| All Other Offic | ers and | 2022 | Php 2,869,999.98 | _ | _ |
| Directors as a C | Group Unnamed | | | | |

The following table identified and summarizes the aggregated compensation (actual and expected) of the Company's Chairman and Chief Executive Officer and the four most highly compensated executive officers of the Company in 2020, 2021 and 2022, and for the ensuing year 2023:

| Name | Year | Aggregate Salary | Bonus | Other Annual |
|------------------------|------------------|------------------|-------|--------------|
| | | (Annual) | | Compensation |
| Chairman and Chief | 2020 (Actual) | 53,745,447.48 | | 6,715,171.91 |
| Executive Officer and | 2021 (Actual) | 49,851,516.12 | | 7,663,595.08 |
| the four most highly | 2022 (Actual) | 47,457,667.85 | | 7,280,929.08 |
| compensated executive | 2023 (Projected) | 49,335,974.56 | | 7,280,929.08 |
| officers named above | | | | |
| All other Officers and | 2020 (Actual) | 4,581,495.44 | _ | _ |
| Directors as a Group | 2021 (Actual) | 2,672,615.30 | - | _ |
| Unnamed | 2022 (Actual) | 2,869,999.98 | | _ |
| | 2023 (Projected) | 2,869,999.98 | | _ |

Standard Arrangements

The by-laws of the Company provide that the Board is authorized to fix and determine the compensation of the Directors and Officers in accordance with law.

By resolution of the Board, there are currently no standard arrangements pursuant to which Directors of the Company are compensated, or are to be compensated, directly or indirectly, for any services provided as a Director, except reasonable per diem for attendance in Board and/or Committee meetings, as follows:

| | FIXED REMUNERATION | PER DIEM ALLOWANCE – Per BOD Meeting | PER DIEM ALLOWANCE – Per Committee Meeting |
|--------------------------------|----------------------------|---|--|
| Executive Directors | Fixed monthly compensation | Nominal per diem of Php10,000.00 (net of tax) | Nominal per diem of Php10,000.00 (net of tax) |
| Non- Executive Directors | None | Nominal per diem of Php10,000.00 (net of tax) | Nominal per diem of Php10,000.00 (net of tax) |
| Independent Directors | None | ₽-150,000.00 (gross of tax) | Chairman: P45,000.00 (gross of tax) Member: P40,000.00 (gross of tax) |

The total director's fees paid for each of the Company's directors as of December 31, 2022 is as follows:

| Name of Director | Total Director's Fees (in Php) |
|------------------------------------|---------------------------------------|
| Frank S. Gaisano | 92,307.66 |
| Chairman & Chief Executive Officer | |
| Jack S. Gaisano | 66,666.66 |

| Director | |
|-------------------------------------|--------------|
| Edward S. Gaisano | 66,666.66 |
| Director | |
| Margaret G. Ang | 66,666.66 |
| Director | |
| Manuel C. Alberto | 92,307.66 |
| President & Chief Operating Officer | |
| Guillermo L. Parayno, Jr. | 1,342,000.00 |
| Independent Director | |
| Ricardo Nicanor N. Jacinto | 1,328,000.00 |
| Independent Director | |

Other Arrangements

Except for Mr. Frank S. Gaisano and Mr. Manuel C. Alberto, who receive monthly salaries as Chief Executive Officer and President & Chief Operating Officer, respectively, there are no other arrangements for which the directors are compensated by the Company for services other than those provided as a director.

Employment Contracts

The Company has existing employment contracts with its executive officers. These contracts basically specify the scope of services expected from these individuals and the compensation that they shall receive.

There are no arrangements for compensation to be received by these named executive officers from the Company in the event of a change in control.

Warrants and Options Outstanding

As of the date of this Report, there are no outstanding warrants or options held by the Chief Executive Officer, and President & Chief Operating Officer, and the named key executive and managerial officers, and all officers and directors as a group.

On December 23, 2022, the Board of Directors has approved the MRSGI Executive Stock Option Plan or MESOP. The Company has allotted 1% of the total outstanding capital stock as of December 20, 2022 or 32,832,230 common shares out of its Treasury Shares for the MESOP. In a Special Meeting of the stockholders held on February 7, 2023, the stockholders of MRSGI owning at least 2/3 of the total outstanding capital stock have ratified the MESOP. The MESOP shall only be implemented after the obtention of the requisite approval from the Securities and Exchange Commission. An application for the approval of the MESOP was submitted to the Commission on February 17, 2023. As of today, the Commission has not yet approved the MESOP. The details of the MESOP can be seen under *Compensation Plans*.

Item 10. Security Ownership of Certain Beneficial Owners and Management

(A) Security Ownership of Certain Record and Beneficial Owners of more than 5 % of the Company's voting securities as of December 31, 2022.

As of December 31, 2022, the Company knows no one who beneficially owns in excess of 5% of the Company's common stock except set forth in the table below:

| Title of Class | Name and addresses of record owners and relationship with the Company | Name of beneficial owner and relationship with record owner | Citizens hip | Number of shares held | % of Total Issued Shares |
|-------------------|--|--|------------------|--------------------------|--------------------------------|
| Common | Vicsal Development Corporation Vicsal Building, corner of C.D. Seno and W.O. Seno Sts., Guizo, North Reclamation Area, Mandaue City (stockholder) | Same as record owner | Filipino | 2,627,427,300 | 76.62% |
| Common | PCD Nominee Corporation 37 th Floor, Tower 1, the Enterprise Center, 6766 Ayala Avenue corner of Paseo de Roxas 1226 Makati City, Philippines | PDTC Participants and their clients | Filipino | 730,642,421 | 21.31% |
| Common | PCD Nominee Corporation 37 th Floor, Tower 1, the Enterprise Center, 6766 Ayala Avenue corner of Paseo de Roxas 1226 Makati City, Philippines | PDTC Participants and their clients | Non- Filipino | 46,236,401 | 1.35% |

Notes:

- 1. None of the Top 100 PDTC Participants Filipino, hold 5% or more of the Company's outstanding capital stock as of December 31, 2022.
- 2. None of the Top 100 PDTC Participants Foreign, hold 5% or more of the Company's outstanding capital stock as of December 31, 2022.

(B) Security Ownership of Management of the Company's voting securities as of December 31, 2022

| Title of | Name of Beneficial | | Amount and Nature of Beneficial Ownership | | | % to Total |
|----------|-----------------------|----------|--|----------|-------------|---------------|
| Class | Owner | Position | Direct | Indirect | Citizenship | Out- |

| | | | | | | standing |
|--------|--|---|---------|------------|----------|----------|
| Common | Frank S. Gaisano | Chairman and Chief Executive Officer | 2 | 30,448,000 | Filipino | .93% |
| Common | Edward S. Gaisano | Director | 75,002 | 0 | Filipino | 0 |
| Common | Margaret G. Ang | Director | 2 | 6,834,000 | Filipino | .21% |
| Common | Jack S. Gaisano | Director | 2 | 0 | Filipino | 0 |
| Common | Manuel C. Alberto | President and Chief Operating Officer | 1 | 0 | Filipino | 0 |
| Common | Ricardo Nicanor N. Jacinto | Independent Director | 500,001 | 0 | Filipino | .01% |
| Common | Guillermo L. Parayno, Jr. | Independent Director | 1 | 0 | Filipino | 0 |
| Common | Joselito G. Orense | Treasurer/ Chief Finance Officer | 0 | 0 | Filipino | 0 |
| Common | Vincent E. Tomaneng | Corporate Secretary and Chief Legal Counsel | 500,000 | 0 | Filipino | 0.01% |
| Common | Theresa Marie C. Puno-dela Peña | Asst. Corporate Secretary and Compliance Officer | 0 | 0 | Filipino | 0 |

(C) Voting Trust Holders of 5% or more – as of December 31, 2022

There are no persons holding more than 5% of common shares under a voting trust or similar agreement.

(D) Changes in Control

As of December 31, 2022, there has been no change in the control of the Company, and there are no arrangements which may result in a change in control of the Company.

Item 11. Certain Relationships and Related Transactions

Please refer to Note 22 of the Financial Statements for the Related Party Transactions.

PART IV CORPORATE GOVERNANCE

Item 12. Corporate Governance

Please refer to the Company's Annual Corporate Governance Report.

PART V EXHIBITS AND SCHEDULES

Item 13 Exhibits and Reports on SEC Form 17-C

The table below lists the Company's Corporate Disclosures under SEC Form 17-C:

| | List of Corporate Disclosures/Replies to SEC Letters Under SEC Form 17-C January 1,-December 31, 2022 | | | | |
|-------------|---|--|--|--|--|
| DATE | SUBJECT | | | | |
| 1/2/2022 to | Share Buy Back Transactions | | | | |
| 12/29/22 | | | | | |
| 1/28/22 | Appointment of Officer | | | | |
| 2/10/22 | Material Information | | | | |
| 2/10/22 | Notice of Annual Stockholders' Meeting | | | | |
| 3/29/22 | Material Information | | | | |
| 4/13/22 | Press Release | | | | |
| 4/13/22 | Reply to Exchange's Query | | | | |
| 5/6/22 | Results of Annual Stockholders' Meeting | | | | |
| 5/11/22 | Notice of Analyst's Meeting and Investors' Call | | | | |
| 5/6/22 | Results of Organizational Meeting | | | | |
| 5/13/22 | Press Release | | | | |
| 8/12/22 | Press Release | | | | |
| 8/11/22 | Notice of Analyst's Meeting and Investors' Call | | | | |
| 8/10/22 | Material Information | | | | |
| 11/16/22 | Notice of Analyst's Meeting and Investors' Call | | | | |
| 12/12/22 | Material Information | | | | |

Item 14 Use of Proceeds

Please refer to the Company's Disbursement of Proceeds and Progress Report as of December 31, 2022 duly certified by the Company's external Auditor.

Pursuant to the requirement of Section 17 of the Code and Section 141 of the Corporate Code, this report is signed on behalf of the issuer by the undersigned, thereunto duly authorized, in the City of Cebu on APR 1 1 2023

By:

FRANK S. GAISANO

Chairman and Chief Executive Officer

OSELITO G. DRENSE

Treasurer and Chief Financial Officer

MANUEL C. ALBERTO

President and Chief Operating Officer

VINCENT E. TOMANENG Corporate Secretary

APR 1 1 2023

Date of Issue

12 JAN 2018

28 JUN 2018

20 SEP 2018

02 MAR 2018

day of

Passport No.

P5597665A

P7710412A

P8825848A

P6261118

SUBSCRIBED AND SWORN to before me this _

_____20__affliants exhibiting to me

Place of Issue

DFA NCR South

DFA NCR South

DFA NCR South

DFA CEBU

their respective Philippine passports as follows.

Frank S. Gaisano Manuel C. Alberto Joselito G. Orense Vincent E. Tomaneng

Doc. No. 205
Page No. 85
Book No. 07
Series of 2027

ATTY. ARJAM B. BONGUCAN, CPA

Notarial Commission No. 77-18; faild until 31 Dec. 2023

Notary Public for and in the City of Cebu

Attorney's Roll No. 70585

PTR No. CER 2263994; 01 Dec. 2022; Cebu City

IBP OR No. 257618; 01 Jan. 2023; IBP-Cebu Chapter

Room 406, Bidg. S, Phase 1, UDn Trsa, Brgy. Tisa, Cebu City

arjbon@gmail.com

SUSTAINABILITY REPORT

2022

| Company Details | |
|--|--|
| Name of Organization | Metro Retail Stores Group, Inc. (MRSGI) |
| Location of Headquarters | Vicsal Building, corner of C.D. Seno and W.O. Seno Streets, Guizo, North Reclamation Area, Mandaue City, Cebu, Philippines |
| Location of Operations | Various location across Luzon and Visayas |
| Report Boundary: Legal entities (e.g. subsidiaries) included in this report* | Limited to Metro Retail Stores Group, Inc. |
| Business Model, including Primary Activities, Brands, Products, and Services | To buy, sell, trade, deal in and deal with goods, wares and merchandise of every kind and description, and to carry on such business as wholesalers, retailers, importers and exporters; to acquire all such merchandise, supplies, materials, and other articles as shall be necessary in the conduct or to carry on the business of a supermarket and department store operator. |
| Reporting Period | 2022 |
| Highest Ranking Person responsible for this report | VP for Business Development and Investor Relations |

^{*}If you are a holding company, you could have an option whether to report on the holding company only or include the subsidiaries. However, please consider the principle of materiality when defining your report boundary.

Materiality Process

Explain how you applied the materiality principle (or the materiality process) in identifying your material topics.¹

MRSGI's primary operation is retail operations through its Metro Department Stores, Metro Supermarket, and Super Metro Hypermarket brand. Materiality is limited to operational matters which have actual and relevant impact on environment, social, and community.

Economic, environmental, and social impacts that influence the decision of stakeholders were considered in identifying material topics.

¹ See *GRI 102-46* (2016) for more guidance.

ECONOMIC

Economic Performance

<u>Direct Economic Value Generated and Distributed</u>

| Disclosure | Amount | Units |
|--|----------------|-------|
| Direct economic value generated (revenue) | 38,345,318,869 | PhP |
| Direct economic value distributed: | | |
| a. Operating costs | 4,830,632,809 | PhP |
| b. Employee wages and benefits | 1,708,345,310 | PhP |
| c. Payments to suppliers, other operating costs | 31,415,449,276 | Php |
| d. Dividends given to stockholders and interest payments to loan providers | Nil | PhP |
| e. Taxes given to government | 406,570,507 | PhP |
| f. Investments to community (e.g. donations, CSR) | 5,000,000 | PhP |

| What is the impact and where does it occur? What is the organization's involvement in the impact? | Which stakeholders are affected? | Management Approach |
|---|---|---|
| Primary business operations; Impact is caused by the Company's business relationship | Employees, Customers, Suppliers, and Government | The Company always strives to provide quality products and customer experience through its stores. MRSGI also aims to be a responsible corporate citizen by providing career development to our employees, mutually beneficial relationship with our suppliers, and compliant corporate entity. |
| What are the Risk/s Identified? | Which stakeholders are affected? | Management Approach |
| Risk of loss of business due to competition | Employees, Customers, Suppliers, and Government | The Company's internal policies ensure that our stores are efficiently run, prices of goods remain competitive, and agreements & requirements are met/fulfilled. |
| What are the Opportunity/ies Identified? | Which stakeholders are affected? | Management Approach |
| Opportunity to provide better Customer and Partner Experience | Employees, Customers, Suppliers, and Government | The Company's Management team regularly conducts internal assessments on how to improve corporate & in-store experience as well as our relationship with suppliers and regulators. |

Climate-related risks and opportunities²

| Governance | Strategy | Risk Management | Metrics and Targets | | |
|---|---|--|---|--|--|
| Proactive implementation of business continuity program in response to any severe weather disturbance such as Super Typhoons. | Use of internet technology in monitoring the threat of severe weather events. | Implementation of disaster preparedness program such as advance trainings of ERT personnel, reinforcement of weak outdoor structures and maintenance of fire protection system | 100% Training and development of ERT Leaders and members thru BFP, Red Cross and NDRRMC 100% implementation of maintenance program to fire protection system 100% refresher training for business continuity planning | | |
| Recommended Disclosures | | | | | |
| Not applicable. | Not applicable. | Not applicable. | Not applicable. | | |

Note: The Company currently does not have sufficient information to fully assess its climate-related risks and opportunities. The Company have yet to implement an integrated program that will monitor and measure climate-related risks and opportunities through a pre-agreed set of metrics and milestones.

Procurement Practices

Proportion of spending on local suppliers

| Disclosure | Quantity | Units |
|--|-------------------------------|-------|
| Percentage of procurement budget used for | For trade items, our sales is | % |
| significant locations of operations that is spent on | generated at around 93.5% for | |
| local suppliers | local suppliers; 6.5% for | |
| | import. | |

| What is the impact and where does it occur? What is the organization's involvement in the impact? | Which stakeholders are affected? | Management Approach |
|---|----------------------------------|--|
| MRSGI's suppliers' base is diversified between local suppliers and multinational corporations. | Suppliers | Maintain its close relationship with its concessionaires and suppliers to ensure continuous offering of broad range of products. |

² Adopted from the Recommendations of the Task Force on Climate-Related Financial Disclosures. The TCFD Recommendations apply to non-financial companies and financial-sector organizations, including banks, insurance companies, asset managers and asset owners.

| What are the Risk/s Identified? | Which stakeholders are affected? | Management Approach |
|--|----------------------------------|------------------------------------|
| No risk identified. | Not applicable. | Not applicable. |
| What are the Opportunity/ies Identified? | Which stakeholders are affected? | Management Approach |
| Product offering will not be limited. | Customers | Non-dependency on single supplier. |

Anti-corruption

<u>Training on Anti-corruption Policies and Procedures</u>

| Disclosure | Quantity | Units |
|--|----------|-------|
| Percentage of employees to whom the organization's anti-corruption policies and procedures have been communicated to | Nil | % |
| Percentage of business partners to whom the organization's anti-corruption policies and procedures have been communicated to | Nil | % |
| Percentage of directors and management that have received anti-corruption training | Nil | % |
| Percentage of employees that have received anti- corruption training | Nil | % |

| What is the impact and where does it occur? What is the organization's involvement in the impact? | Which stakeholders are affected? | Management Approach |
|---|----------------------------------|---------------------|
| Not applicable. | Not applicable. | Not applicable. |
| What are the Risk/s Identified? | Which stakeholders are affected? | Management Approach |
| Not applicable. | Not applicable. | Not applicable. |
| What are the Opportunity/ies Identified? | Which stakeholders are affected? | Management Approach |
| Not applicable. | Not applicable. | Not applicable. |

Incidents of Corruption

| Disclosure | Quantity | Units |
|--|----------|-------|
| Number of incidents in which directors were removed or disciplined for corruption | Nil | # |
| Number of incidents in which employees were dismissed or disciplined for corruption | Nil | # |
| Number of incidents when contracts with business partners were terminated due to incidents of corruption | Nil | # |

| What is the impact and where does it occur? What is the organization's involvement in the impact? | Which stakeholders are affected? | Management Approach |
|---|----------------------------------|---------------------|
| Not applicable. | Not applicable. | Not applicable. |
| What are the Risk/s Identified? | Which stakeholders are affected? | Management Approach |
| Not applicable. | Not applicable. | Not applicable. |
| What are the Opportunity/ies Identified? | Which stakeholders are affected? | Management Approach |
| Not applicable. | Not applicable. | Not applicable. |

ENVIRONMENT

Resource Management

Energy consumption within the organization:

| Disclosure | Quantity | Units |
|--|---------------|-------|
| Energy consumption (renewable sources) | 3,077.78 | GJ |
| Energy consumption (gasoline) | 78.71 | GJ |
| Energy consumption (LPG) | 2,112.62 | GJ |
| Energy consumption (diesel) | 8,109.81 | GJ |
| Energy consumption (electricity) | 94,502,892.69 | kWh |

Reduction of energy consumption

| Disclosure | Quantity | Units |
|--------------------------------|---------------|-------|
| Energy reduction (gasoline) | (16.38) | GJ |
| Energy reduction (LPG) | 223.53 | GJ |
| Energy reduction (diesel) | (14,508.49) | GJ |
| Energy reduction (electricity) | 14,029,983.67 | kWh |

| What is the impact and where does it occur? What is the organization's involvement in the impact? | Which stakeholders are affected? | Management Approach |
|--|----------------------------------|---|
| The increase in electricity energy consumptions for the year 2022 was brought about by the continuous return to normalcy of economy from the pandemic situation and the added stores of MRSGI. About a third of the electricity consumption was compensated in the reductions of diesel consumption because of the continuous running of the gensets in Visayas stores due to power outage when typhoon Odette hit the region. | All MRSGI stores. | The management's involvement is the application of new normal operation to lessen the impact of lost sales. |
| What are the Risk/s Identified? | Which stakeholders are affected? | Management Approach |
| Higher operating expenses | All MRSGI stores. | Sales strategy and energy conservation measure. |
| What are the Opportunity/ies Identified? | Which stakeholders are affected? | Management Approach |
| Higher sales | All MRSGI stores. | Reduction in operating expenses. |

Water consumption within the organization

| Disclosure | Quantity | Units |
|---------------------------|----------|-------|
| Water withdrawal | 123,657 | m³ |
| Water consumption | 603,548 | m³ |
| Water recycled and reused | 768 | m³ |

| What is the impact and where does it occur? What is the organization's involvement in the impact? | Which stakeholders are affected? | Management Approach |
|--|--|---------------------------|
| Using deep well water supply reduces the overall water consumption supplied by the water district. The organization's involvement is to invest in exploring the possibility of building the deep well source facility. | MSRGI stores with deepwell water facility are located in Colon, Mandaue, Mambaling and Carmen, all in Cebu, and Lucena and Legazpi in Luzon. | Lower operating expenses. |
| What are the Risk/s Identified? | Which stakeholders are affected? | Management Approach |
| Not applicable. | Not applicable. | Not applicable. |
| What are the Opportunity/ies Identified? | Which stakeholders are affected? | Management Approach |
| Water consumption savings. | Same store with deepwell water supply facility above. | Lower operating expenses. |

Materials used by the organization

| Disclosure | Quantity | Units |
|---|---|-----------|
| Materials used by weight or volume | | |
| Renewable | Deepwell source/ Cooling tower blowdown | kg/liters |
| • non-renewable | Supply from Water District. | kg/liters |
| Percentage of recycled input materials used to manufacture the organization's primary products and services | 17.09 | % |

| What is the impact and where does it occur? What is the organization's involvement in the impact? | Which stakeholders are affected? | Management Approach |
|---|----------------------------------|---------------------|
| Not applicable. | Not applicable. | Not applicable. |
| What are the Risk/s Identified? | Which stakeholders are affected? | Management Approach |
| Not applicable. | Not applicable. | Not applicable. |
| What are the Opportunity/ies Identified? | Which stakeholders are affected? | Management Approach |
| Not applicable. | Not applicable. | Not applicable. |

Ecosystems and biodiversity (whether in upland/watershed or coastal/marine)

| Disclosure | Quantity | Units |
|---|----------|-------|
| Operational sites owned, leased, managed in, or adjacent to, protected areas and areas of high biodiversity value outside protected areas | N/A | |
| Habitats protected or restored | N/A | На |
| IUCN ³ Red List species and national conservation list species with habitats in areas affected by operations | N/A | |

| What is the impact and where does it occur? What is the organization's involvement in the impact? | Which stakeholders are affected? | Management Approach |
|---|----------------------------------|---------------------|
| Not applicable. | Not applicable. | Not applicable. |
| What are the Risk/s Identified? | Which stakeholders are affected? | Management Approach |
| Not applicable. | Not applicable. | Not applicable. |
| What are the Opportunity/ies Identified? | Which stakeholders are affected? | Management Approach |
| Not applicable. | Not applicable. | Not applicable. |

-

³ International Union for Conservation of Nature

Environmental impact management

Air Emissions

<u>GHG</u>

| Disclosure | Quantity | Units |
|---|----------|-------------|
| Direct (Scope 1) GHG Emissions | 300.66 | Tonnes CO₂e |
| Energy indirect (Scope 2) GHG Emissions | 4,643.20 | Tonnes CO₂e |
| Emissions of ozone-depleting substances (ODS) | 5.23 | Tonnes |

| What is the impact and where does it occur? What is the organization's involvement in the impact? | Which stakeholders are affected? | Management Approach |
|--|----------------------------------|---|
| Added ODS or ODP. Encourage the use of identified refrigerants that are not ODS. | All. | Reduce air pollution and incorporate environmental protection through RA 8739, or better known as Philippine Clean Air Act of 1999. |
| What are the Risk/s Identified? | Which stakeholders are affected? | Management Approach |
| Environmental pollution. | All MSRGI stores. | Reduce air pollution and incorporate environmental protection through RA 8739, or better known as Philippine Clean Air Act of 1999. |
| What are the Opportunity/ies Identified? | Which stakeholders are affected? | Management Approach |
| Select Retail Electricity Supplier to those MRSGI stores certified as Contestable Customers by the ERC who are using renewable means of electricity source, but then the amount of the generation rate will always matter in this option. Also, venture into more renewable energy source such as solar. | All MSRGI stores. | Reduce air pollution and incorporate environmental protection through RA 8739, or better known as Philippine Clean Air Act of 1999. |

<u>Air pollutants</u>

| Disclosure | Quantity | Units |
|--------------------------------------|----------|-------|
| NO _x | 0.15 | kg |
| SO _x | 0.00 | kg |
| Persistent organic pollutants (POPs) | N/A | kg |
| Volatile organic compounds (VOCs) | N/A | kg |
| Hazardous air pollutants (HAPs) | N/A | kg |
| Particulate matter (PM) | 193.80 | kg |

| What is the impact and where does it occur? What is the organization's involvement in the impact? | Which stakeholders are affected? | Management Approach |
|---|--|--|
| The lower the value of these air pollutants the better for the environment. These pollutants usually occur from the smoke emission of the genset units. | All MRSGI stores equipped with genset units. | Follow DENR mandates for the allowed pollutants parameter numbers. |
| What are the Risk/s Identified? | Which stakeholders are affected? | Management Approach |
| Air pollution. | All MRSGI stores equipped with genset units. | Follow DENR mandates for the allowed pollutants parameter numbers. |
| What are the Opportunity/ies Identified? | Which stakeholders are affected? | Management Approach |
| Well maintained equipment and immediate mitigations for every failure in any parameter from the result of smoke emission test conducted. | All MRSGI stores equipped with genset units. | Follow DENR mandates for the allowed pollutants parameter numbers. |

Solid and Hazardous Wastes

Solid Waste

| Disclosure | Quantity | Units |
|-----------------------------|--------------|-------|
| Total solid waste generated | 5,586,645.82 | kg |
| Reusable | 5,082.00 | kg |
| Recyclable | 2,596,783.58 | kg |
| Composted | N/A | kg |
| Incinerated | N/A | kg |
| Residuals/Landfilled | 3,018,544.24 | kg |

| What is the impact and where does it occur? What is the organization's involvement in the impact? | Which stakeholders are affected? | Management Approach |
|---|----------------------------------|----------------------------------|
| There are costs in the recycled materials out of the solid waste generated, mostly coming from the carton packaging of the merchandise items. | All MRSGI stores. | Solid Waste Management approach. |
| What are the Risk/s Identified? | Which stakeholders are affected? | Management Approach |
| Segregation of waste is important to reduce quantities of each type of waste as only the general waste should go to the Municipal waste stream. | All MRSGI stores. | Solid Waste Management approach. |
| What are the Opportunity/ies Identified? | Which stakeholders are affected? | Management Approach |
| Reduces health and safety related risks to waste pickers and to the ecosystems; reduces the costs of waste; safe disposal of hazardous waste. | All MRSGI stores. | Solid Waste Management approach. |

Hazardous Waste

| Disclosure | Quantity | Units |
|---|----------|-------|
| Total weight of hazardous waste generated | 16,955 | kg |
| Total weight of hazardous waste transported | 400 | kg |

| What is the impact and where does it | Which stakeholders | Management Approach |
|--|-----------------------|-----------------------------------|
| occur? What is the organization's | are affected? | |
| involvement in the impact? | | |
| This waste is called hazardous because | All MRSGI stores that | Waste management approach to |
| its properties are dangerous to human | generate Hazardous | RA 6969, or better known as Toxic |
| health and environment. The | waste. | Substances and Hazardous and |
| organization's involvement is to | | Nuclear Waste Control of 1990. |
| disposed the hazardous waste through | | |
| proper channel accredited by DENR | | |

| What are the Risk/s Identified? | Which stakeholders | Management Approach |
|--|-------------------------------------|---|
| | are affected? | |
| They may cause damage for inadequate | All MRSGI stores that | Waste management approach to |
| handling and storage, transportation | generate Hazardous | RA 6969, or better known as Toxic |
| and treatment or disposal operations. | waste. | Substances and Hazardous and |
| | | Nuclear Waste Control of 1990. |
| | | |
| What are the Opportunity/ies | Which stakeholders | Management Approach |
| What are the Opportunity/ies Identified? | Which stakeholders are affected? | Management Approach |
| | | Management Approach Waste management approach to |
| Identified? | are affected? | |
| Identified? | are affected? All MRSGI stores that | Waste management approach to |

<u>Effluents</u>

| Disclosure | Quantity | Units |
|----------------------------------|----------|-------|
| Total volume of water discharges | 360,004 | m^3 |
| Percent of wastewater recycled | 0.00% | % |

| What is the impact and where does it occur? What is the organization's involvement in the impact? | Which stakeholders are affected? | Management Approach |
|---|--|--|
| Waste water discharges are always connected with the industrial operation. In so doing, the effluent being discharge should comply with the standards parameters set forth by DENR. | All MRSGI Stores equipped with STP and those that are inter-connected to the other STP facilities. | Waste management approach to RA 9275, or better known as Philippine Clean Water Act of 2004. |
| What are the Risk/s Identified? | Which stakeholders are affected? | Management Approach |
| Wastewater effluent that are affecting the reactions and diffusions of pollutants in water bodies. | All MRSGI Stores equipped with STP and those that are inter-connected to the other STP facilities. | Waste management approach to RA 9275, or better known as Philippine Clean Water Act of 2004. |
| What are the Opportunity/ies Identified? | Which stakeholders are affected? | Management Approach |
| Secure necessary Discharge Permit for those who has the potential to discharge regulated effluent through the water body or stream. | All MRSGI Stores equipped with STP and those that are inter-connected to the other STP facilities. | Waste management approach to RA 9275, or better known as Philippine Clean Water Act of 2004. |

Environmental compliance

Non-compliance with Environmental Laws and Regulations

| Disclosure | Quantity | Units |
|---|----------|-------|
| Total amount of monetary fines for non-compliance | 74,500 | PhP |
| with environmental laws and/or regulations | | |
| No. of non-monetary sanctions for non-compliance with | 1 | # |
| environmental laws and/or regulations | | |
| No. of cases resolved through dispute resolution | 1 | # |
| mechanism | | |

| What is the impact and where does it occur? What is the organization's involvement in the impact? | Which stakeholders are affected? | Management Approach |
|--|----------------------------------|--|
| The monetary sanctions are fines superseding the non-compliance of a certain mandate from any of the Environmental Law if mitigations were not met. | All MRSGI stores. | Waste management approach to the Environmental Mandates. |
| What are the Risk/s | Which stakeholders | Management Approach |
| Identified? | are affected? | |
| Based on the provisions of the Environmental Law, hefty penalties to establishment closure are the consequences to face for failure to mitigate any violation of the mandates. | All MRSGI stores. | Waste management approach to the Environmental Mandates. |
| What are the Opportunity/ies Identified? | Which stakeholders are affected? | Management Approach |
| Clean environment and free sanction and monetary fines from the Environmental Law enforcers. | All MRSGI stores. | Waste management approach to the Environmental Mandates. |

SOCIAL

Employee Management

Employee Hiring and Benefits

Employee data

| Disclosure | Quantity | Units |
|--|---------------------------|-------|
| Total number of employees ⁴ | 7,355 | # |
| a. Number of female employees | 3,914 | # |
| b. Number of male employees | 3,441 | # |
| Attrition rate ⁵ | 18.00% | rate |
| Ratio of lowest paid employee against minimum wage | Lowest paid is at min. | ratio |
| | wage; no lower than that. | |

Employee benefits

| List of Benefits | Y/N | % of female employees who availed for the | % of male employees who availed for the |
|--|-----|---|---|
| | | year | year |
| SSS | Υ | 52.00% | 48.00% |
| PhilHealth | Υ | 52.00% | 48.00% |
| Pag-ibig | Υ | 52.00% | 48.00% |
| Parental leaves | Υ | 0.63% | 0.87% |
| Vacation leaves | Υ | 34.97% | 33.60% |
| Sick leaves | Υ | 35.00% | 33.25% |
| Medical benefits (aside from PhilHealth) | Υ | 41.73% | 39.25% |
| Housing assistance (aside from Pag-ibig) | Υ | None | None |
| Retirement fund (aside from SSS) | Υ | 0.05% | 0.05% |
| Further education support | Υ | 14.10% | 10.58% |
| Company stock options | N | | |
| Telecommuting | N | | |
| Flexible-working Hours | Υ | 6.39% | 3.22% |
| (Others) | N | | |

| What is the impact and where does it occur? What is the organization's involvement in the impact? | Management Approach |
|---|---------------------|
| Not applicable. | Not applicable. |
| What are the Risk/s Identified? | Management Approach |
| Not applicable. | Not applicable. |
| What are the Opportunity/ies Identified? | Management Approach |
| Not applicable. | Not applicable. |

⁴ Employees are individuals who are in an employment relationship with the organization, according to national law or its application (GRI Standards 2016 Glossary)

5 Attrition are = (no. of new hires – no. of turnover)/(average of total no. of employees of previous year and total no. of employees of current

year)

Employee Training and Development

| Disclosure | Quantity | Units |
|--|----------|----------------|
| Total training hours provided to employees | | |
| a. Female employees | 21,644 | hours |
| b. Male employees | 20,309 | hours |
| Average training hours provided to employees | | |
| a. Female employees | 3 | hours/employee |
| b. Male employees | 3 | hours/employee |

| What is the impact and where does it occur? What is the organization's involvement in the impact? | Management Approach |
|---|---|
| It provides impact to the pillar of learning and growth. Training resources support (e.g. budget, training logistics, etc.) | A mix of virtual and physical (face-to-face) training. Prioritization to leadership training, store operations functional training, and continuing support to foundational training (e.g. Customer Service, HACCP, BOSH, PCO, etc.) |
| What are the Risk/s Identified? | Management Approach |
| Not applicable. | Not applicable. |
| What are the Opportunity/ies Identified? | Management Approach |
| Not applicable. | Not applicable. |

Labor-Management Relations

| Disclosure | Quantity | Units |
|---|-----------------|-------|
| % of employees covered with Collective Bargaining | Not applicable. | % |
| Agreements | | |
| Number of consultations conducted with employees | Not applicable. | # |
| concerning employee-related policies | | |

| What is the impact and where does it occur? What is | Management Approach |
|---|---------------------|
| the organization's involvement in the impact? | |
| Not applicable. | Not applicable. |
| What are the Risk/s Identified? | Management Approach |
| Not applicable. | Not applicable. |
| What are the Opportunity/ies Identified? | Management Approach |
| Not applicable. | Not applicable. |

Diversity and Equal Opportunity

| Disclosure | Quantity | Units |
|---|----------|-------|
| % of female workers in the workforce | 53.22% | % |
| % of male workers in the workforce | 46.78% | % |
| Number of employees from indigenous communities and/or vulnerable sector* | 0 | # |

^{*}Vulnerable sector includes, elderly, persons with disabilities, vulnerable women, refugees, migrants, internally displaced persons, people living with HIV and other diseases, solo parents, and the poor or the base of the pyramid (BOP; Class D and E).

| What is the impact and where does it occur? What is the organization's involvement in the impact? | Management Approach |
|---|---------------------|
| Not applicable. | Not applicable. |
| What are the Risk/s Identified? | Management Approach |
| Not applicable. | Not applicable. |
| What are the Opportunity/ies Identified? | Management Approach |
| Not applicable. | Not applicable. |

Workplace Conditions, Labor Standards, and Human Rights Occupational Health and Safety

| Disclosure | Quantity | Units |
|--------------------------------|------------|-----------|
| Safe Man-Hours | 18,910,000 | Man-hours |
| No. of work-related injuries | 22 | # |
| No. of work-related fatalities | 0 | # |
| No. of work related ill-health | 15 | # |
| No. of safety drills | 35 | # |

| What is the impact and where does it occur? What is the organization's involvement in the impact? | Management Approach |
|---|---------------------|
| Not applicable. | Not applicable. |
| What are the Risk/s Identified? | Management Approach |
| Not applicable. | Not applicable. |
| What are the Opportunity/ies Identified? | Management Approach |
| Not applicable. | Not applicable. |

Labor Laws and Human Rights

| Disclosure | Quantity | Units |
|---|----------|-------|
| No. of legal actions or employee grievances involving forced or child labor | Nil | # |

Do you have policies that explicitly disallows violations of labor laws and human rights (e.g. harassment, bullying) in the workplace?

| Topic | Y/N | If Yes, cite reference in the company policy |
|--------------|-----|--|
| Forced labor | N | |
| Child labor | N | |
| Human Rights | N | |

| What is the impact and where does it occur? What is the organization's involvement in the impact? | Management Approach |
|---|---------------------|
| Not applicable. | Not applicable. |
| What are the Risk/s Identified? | Management Approach |
| Not applicable. | Not applicable. |
| What are the Opportunity/ies Identified? | Management Approach |
| Not applicable. | Not applicable. |

Supply Chain Management

Do you have a supplier accreditation policy? If yes, please attach the policy or link to the policy: Yes. Kindly see the Annex 1 of 2022 Sustainability Report.

Do you consider the following sustainability topics when accrediting suppliers?

| Topic | Y/N | If Yes, cite reference in the supplier policy |
|---------------------------|-----|---|
| Environmental performance | N | |
| Forced labor | N | |
| Child labor | N | |
| Human rights | N | |
| Bribery and corruption | Υ | Procurement Policy, No-Gift Policy, among others set out by MRSGI's Standard Operating Procedures |

| What is the impact and where does it occur? What is the organization's involvement in the impact? | Management Approach |
|---|---------------------|
| Not applicable. | Not applicable. |
| What are the Risk/s Identified? | Management Approach |
| Not applicable. | Not applicable. |
| What are the Opportunity/ies Identified? | Management Approach |
| Not applicable. | Not applicable. |

Relationship with Community

Significant Impacts on Local Communities

| Operations with significant (positive or negative) impacts on local communities (exclude CSR projects; this has to be business operations) | Location | Vulnerable groups (if applicable)* | Does the particular operation have impacts on indigenous people (Y/N)? | Collective or individual rights that have been identified that or particular concern for the community | Mitigating measures (if negative) or enhancement measures (if positive) |
|--|-------------|--|--|--|---|
| Not applicable. | Not | Not | Not | Not | Not |
| | applicable. | applicable. | applicable. | applicable. | applicable. |

^{*}Vulnerable sector includes children and youth, elderly, persons with disabilities, vulnerable women, refugees, migrants, internally displaced persons, people living with HIV and other diseases, solo parents, and the poor or the base of the pyramid (BOP; Class D and E)

For operations that are affecting IPs, indicate the total number of Free and Prior Informed Consent (FPIC) undergoing consultations and Certification Preconditions (CPs) secured and still operational and provide a copy or link to the certificates if available: <u>Not applicable</u>.

| Certificates | Quantity | Units |
|----------------------------------|----------|-------|
| FPIC process is still undergoing | N/A | # |
| CP secured | N/A | # |

| What are the Risk/s Identified? | Management Approach |
|--|---------------------|
| Not applicable. | Not applicable. |
| What are the Opportunity/ies Identified? | Management Approach |
| Not applicable. | Not applicable. |

Customer Management

Customer Satisfaction

| Disclosure | Score | Did a third party conduct the customer satisfaction study (Y/N)? |
|-----------------------|-------|--|
| Customer satisfaction | N/A | N |

| What is the impact and where does it occur? What is the organization's involvement in the impact? | Management Approach |
|--|---|
| Collecting customer feedback is crucial to understand how our customers think about us to create better strategies in improving customer retention, and measure customer satisfaction and loyalty. | We have various customer feedback channels to capture our customers' sentiments, and inputs: 1. Digital Customer Satisfaction Survey, 2. Digital Net Promoter Score Survey, 3. In-store Suggestion Box, 4. Social Media (MRS. G Chatbot on Messenger, Facebook, and Instagram), Customer Care Email (metrocares@metroretail.ph). The feedback captured gives us the opportunity to improve the customers' experience with the MRSGI brand as this helps us identify areas that needs immediate improvement. |
| What are the Risk/s Identified? | Management Approach |
| There can be differences on how people understand the survey questions. | The survey questions remain simple and easy to understand. Simplifying the questions avoids miscommunication in the survey process. A total of 38,573 customers all over the Philippines completed the customer satisfaction and net promoter score survey. |
| What are the Opportunity/ies Identified? | Management Approach |
| Not applicable. | Not applicable. |

Health and Safety

| Disclosure | Quantity | Units |
|--|----------|-------|
| No. of substantiated complaints on product or service health and safety* | 5 | # |
| No. of complaints addressed | 5 | # |

^{*}Substantiated complaints include complaints from customers that went through the organization's formal communication channels and grievance mechanisms as well as complaints that were lodged to and acted upon by government agencies.

| What is the impact and where does it occur? What is the organization's involvement in the impact? | Management Approach |
|--|--|
| Customer accidents mostly happen in supermarket area such as slipping from wet floors or tripped from obstructions. These were immediately responded and aided with treatment. | All of the customer's accidents were immediately responded by ERT team and support from local emergency response units as well as assistance in hospitalization of such customers involved in accidents. |
| What are the Risk/s Identified? | Management Approach |
| Company reputation and customers' welfare are most at risk when the accidents happen where it can easily escalate through social media. | The reputational risks involving customers accidents especially those requiring hospitalization are being handled with urgency and importance to avoid escalating to negative media exposure. |
| What are the Opportunity/ies Identified? | Management Approach |
| Consistent enforcement of safety program together with the sound maintenance program for the equipment and supermarket appliances in order to serve the shoppers in a safe manner. | With influx of customers due to weakening of COVID infection last year, the management were able to prioritize the customer welfare on safe shopping inside a safe shopping environment as well as reliable facilities to serve the customers. |

Marketing and labelling

| Disclosure | Quantity | Units |
|---|----------|-------|
| No. of substantiated complaints on marketing and labelling* | Nil | # |
| No. of complaints addressed | Nil | # |

^{*}Substantiated complaints include complaints from customers that went through the organization's formal communication channels and grievance mechanisms as well as complaints that were lodged to and acted upon by government agencies.

| What is the impact and where does it occur? What is the organization's involvement in the impact? | Management Approach |
|---|---------------------|
| Not applicable. | Not applicable. |
| What are the Risk/s Identified? | Management Approach |
| Not applicable. | Not applicable. |
| What are the Opportunity/ies Identified? | Management Approach |
| Not applicable. | Not applicable. |

Customer privacy

| Disclosure | Quantity | Units |
|--|----------|-------|
| No. of substantiated complaints on customer privacy* | Nil | # |
| No. of complaints addressed | Nil | # |
| No. of customers, users and account holders whose | Nil | # |
| information is used for secondary purposes | | |

^{*}Substantiated complaints include complaints from customers that went through the organization's formal communication channels and grievance mechanisms as well as complaints that were lodged to and acted upon by government agencies.

| What is the impact and where does it occur? What is the organization's involvement in the impact? | Management Approach |
|---|---------------------|
| Not applicable. | Not applicable. |
| What are the Risk/s Identified? | Management Approach |
| Not applicable. | Not applicable. |
| What are the Opportunity/ies Identified? | Management Approach |
| Not applicable. | Not applicable. |

Data Security

| Disclosure | Quantity | Units |
|--|----------|-------|
| No. of data breaches, including leaks, thefts and losses | Nil | # |
| of data | | |

| What is the impact and where does it occur? What is the organization's involvement in the impact? | Management Approach | | | | | |
|---|---------------------|--|--|--|--|--|
| Not applicable. | Not applicable. | | | | | |
| What are the Risk/s Identified? | Management Approach | | | | | |
| Not applicable. | Not applicable. | | | | | |
| What are the Opportunity/ies Identified? | Management Approach | | | | | |
| Not applicable. | Not applicable. | | | | | |

UN SUSTAINABLE DEVELOPMENT GOALS

Product or Service Contribution to UN SDGs

Key products and services and its contribution to sustainable development.

| Key Products and Services | Societal Value / Contribution to UN SDGs | Potential Negative Impact of Contribution | Management Approach to Negative Impact |
|---|--|--|---|
| Metro Department Stores Metro Supermarket Super Metro Hypermarket Ancillary Businesses | Poverty Reduction Decent and economic growth Sustainable Cities and Communities Reduced inequalities Good health and well- being | Possibility of missed opportunities to serve the needs of communities | MRSGI continuous to expand into areas where it can serve the needs of far-flung communities and sustain its development |
| MRSGI CSR Programs | Partnerships for the goals | Possibility of being unable to serve the needs of the more vulnerable sector | MRSGI, through its Corporate Affairs Department, implements various community-related programs. |

2022 SUSTAINABILITY REPORT: Annex 1- Supplier Accreditation Policy

| 200 | | Document No. | GM-EBS-PCS-005 | | | | |
|-------------------------|--------------------------|---------------|----------------|--|--|--|--|
| | E – BUSINESS SUITE (EBS) | Date Released | July 14, 2017 | | | | |
| METRO | GUIDELINES MANUAL | Revision No. | 000 | | | | |
| RETAIL STORES GROUP INC | GENERAL LOSS PREVENTION | Page 1 of 8 | | | | | |
| Section | Procurement | | | | | | |
| Subject | Supplier Accreditation | | | | | | |

1.0 Objectives

To provide policies and operating guidelines in accrediting a supplier.

2.0 Scope

This module covers the end to end process of accrediting a supplier

3.0 Acronyms/ Definitions

NVIS - New Vendor Information Slip

D & B - Dun And BradStreet

4.0 General Guidelines

4.1 New Supplier shall be introduce to D & B. No D&B accreditation NO MRSGI accreditation.

Note: All suppliers shall required to register and pass through Dun and BradStreet for accreditation.

Suppliers shall pay the accreditation pay and other required fees directly to D&B.

4.2 D&B will forward the results of their evaluation to MRSGI. See Exhibit 5 – D&B Result Indicators.

Note: D & B Vendor Information Report shall include but not limited to:

- (a) Composite Rating based on Criteria for vendor accreditation
- (b) Risk Assessment
- (c) Current Investigation Findings
- (d) Financial Information & Related Metrics
- (e) Bank Related Information (if any)
- (f) Trade Payment Summary
- (g) Accounts Referred for Collection (if any)
- (h) Company Registration History
- (i) Principals: Stockholders, Director and Executives
- (j) Registered Charges (if any)
- (k) Operations Related Information
- (I) Corporate Linkage (if any)

2022 SUSTAINABILITY REPORT: Annex 1- Supplier Accreditation Policy

| 0.0 | | Document No. | GM-EBS-PCS-005 |
|---------------------------|--|------------------------|-------------------------|
| | E – BUSINESS SUITE (EBS) | Date Released | July 14, 2017 |
| METRU | GUIDELINES MANUAL | Revision No. | 000 |
| RETAIL STORES GROUP, INC. | GENERAL LOSS PREVENTION | Page 2 of 8 | |
| Section | Procurement | | |
| Subject | Supplier Accreditation | | |
| | oplier with a remarks falling to shall be as | special by - Trade : | Chief Financial Officer |
| | | | |
| and | Chief Merchandising Officer/ Deputy CMO, Non-Tra- | de: Chief Financial Of | ficer and VP – Supply |
| Cha | in, if the supplier is qualified to be accredited. | | |
| Not | e: evaluation result falls in the | See Exhibit 5 | |
| 4.4 Enr | ollment in Oracle EBS shall only commence when co | mplete required docu | ments is submitted as |
| | attachment to the accomplished NVIS.Enrollment i | | |
| con | nplete required documents is submitted as an attachn | ment to the accomplis | hed NVIS |
| | process of an extraction of the state of the | none to and accomplic | |
| | | | |
| | | | |
| | | | |
| | | | |
| | | | |
| | | | |
| | | | |
| | | | |
| | | | |
| | | | |
| | | | |
| | | | |
| | | | |
| | | | |
| | | | |
| | | | |
| | | | |
| | | | |
| | | | |
| | | | |
| | | | |
| | | | |



SEC eFast Initial Acceptance

noreply-cifssost@sec.gov.ph <noreply-cifssost@sec.gov.ph>

Tue, Apr 11, 2023 at 5:12 PM

Greetings!

SEC Registration No: CS200315877

Company Name: METRO RETAIL STORES GROUP, INC. DOING BUSINESS UNDER THE NAME AND STYLE OF THE FOLLOWING BUSINESS NAMES: 1. THE METRO GAISANO 2. METRO GAISANO PHARMACY 3. METRO GAISANO CAFE 4. SUPER METRO GAISANO 5. METRO AYALA CENTER 6. METRO PLAZA STORE- TOLEDO 7. METRO GAISANO EXPRESS MART 8. TITA GWAPA SUPERTINDA 9. METRO GOURMET DINING 10. METRO FRESH 'N EASY 11. METRO WHOLESALEMART 12. METRO MARKET MARKET DEPARTMENT STORE & SUPERMARKET 13. METRO ALABANG DEPARTMENT STORE & SUPERMARKET 14. METRO HI-PER 15. METRO GAISANO MARKET 16. METRO LEGAZPI DEPT. STORE & SUPERMARKET 17. METRO LUCENA DEPARTMENT STORE & SUPERMARKET 18. METRO ANGELSE CITY DEPARTMENT STORE & SUPERMARKET 19. METRO ANGELES CITY PHARMACY

Document Code: AFS

This serves as temporary receipt of your submission. Subject to verification of form and quality of files of the submitted report. Another email will be sent as proof of review and acceptance.

Thank you.

REMINDER: TO ALL FILERS OF REPORTS IN THE e-FAST Please strictly follow the instruction stated in the form. Filings not in accordance with the prescribed template for the following reports will be automatically reverted by the system to the filer. 1. General Information Sheet (GIS-Stock) 2. General Information Sheet (GIS-Non-stock) 3. General Information Sheet (GIS-Foreign stock & non-stock) 4. Broker Dealer Financial Statements (BDFS) 5. Financing Company Financial Statements (FCFS) 6. Investment Houses Financial Statements (IHFS) 7. Publicly – Held Company Financial Statement 8. General Form for Financial Statements 9. Financing Companies Interim Financial Statements (FCIF) 10. Lending Companies Interim Financial Statements (LCIF) Per Section 18 of SEC Memorandum Circular No. 3 series of 2021, the reckoning date of receipt of reports is the date the report was initially submitted to the eFast, if the filed report is compliant with the existing requirements. A report, which was reverted or rejected, is considered not filed or not received. A notification will be sent to the filer, stating the reason for the reports rejection in the remarks box.

SECURITIES AND EXCHANGE COMMISSION

SEC Headquarters, 7907 Makati Avenue, Salcedo Village, Barangay Bel-Air, Makati City, 1209, Metro Manila, Philippines

THIS IS AN AUTOMATED MESSAGE - PLEASE DO NOT REPLY DIRECTLY TO THIS EMAIL

COVER SHEET

for

AUDITED FINANCIAL STATEMENTS

| | | | | | | | | | | | | | | | | | | | SEC Registration Number | | | | | | | | | | |
|--|---|-----|--------|-------|--------------|-------|-------------|-------|-------|------|----|------|---------------|-------|-------|----------|-------|-----|-------------------------|------|-------|------|-------|-----|------|------|---------|-------|------|
| | | | | | | | | | | | | | | | | | | | С | S | 2 | 0 | 0 | 3 | 1 | 5 | 8 | 7 | 7 |
| | | | | | | | | | | | | | | | | | | | | • | | | | | | | | | |
| | | N Y | | | | _ | Ι_ | Ι_ | | | | | | | | | _ | | | _ | | | | | | | | | |
| M | E | T | R | 0 | | R | E | Т | Α | ı | L | | S | T | 0 | R | E | S | | G | R | 0 | U | Р | , | | | | |
| I | N | С | • | | | | | | | | | | | | | | | | | | | | | | | | | | |
| | | | | | | | | | | | | | | | | | | | | | | | | | | | | | |
| | | | | | | | | | | | | | | | | | | | | | | | | | | | | | |
| | | | | | | | | | | | | | | | | | | | | | | | | | | | | | |
| | PRINCIPAL OFFICE(No. / Street / Barangay / City / Town / Province) | | | | | | | | | | | | | | | | | | | | | | | | | | | | |
| ٧ | ı | С | S | Α | L | | В | U | ı | L | D | ı | N | G | , | | С | 0 | R | N | Ε | R | | 0 | F | | С | • | D |
| • | | S | Ε | N | 0 | | Α | N | D | | W | • | 0 | • | | S | E | N | 0 | | S | T | R | E | E | T | S | , | |
| G | U | I | Z | 0 | , | | N | o | R | T | Н | | R | E | С | L | Α | М | Α | T | I | 0 | N | | Α | R | E | Α | , |
| М | Α | N | D | Α | U | Ε | | С | ı | Т | Υ | , | | С | Ε | В | U | | | | | | | | | | | | |
| | | | | | | | | | | | | | | | | | | | | | | | | | | _ | | | |
| | | | _ | Тур | | ĺ | | | | | D | epar | | | uirin | | repo | ort | | | | Seco | ondar | Ė | ense | | e, If A | pplic | able |
| | | Α | Α | F | S | | | | | | | | С | R | М | D | | | | | | | | N | / | Α | | | |
| | | | | | | | | | | | СО | ΜP | A N | Y IN | IFO | R M | ATI | O N | | | | | | | | | | | |
| | | (| | | | | ddres | iS | | 1 | | | | | ephor | | | er |] [| | | 1 | | | ımbe | r | | | |
| | | | | | al.s oret | | | | | | | (| 032 | 2) 23 | 36-8 | 3390 |) | | | | | | | N/A | • | | | | |
| | | | | ieti | oi e i | anı | <i>7</i> 11 | | | | | | | | | | | | | | | | | | | | | | |
| | No. of Stockholders Annual Meeting (Month / Day) Fiscal Year (Month / Day) | | | | | | | | | ı | | | | | | | | | | | | | | | | | | | |
| | 21 First Friday of May December 31 | | | | | | | | | | | | | | | | | | | | | | | | | | | | |
| | | | | | | | | | | | CC | ONTA | CT PI | ERSO | N INF | ORN | /ATIO | ON. | | | | | | | | | | | |
| | | | | | | | Т | he de | esign | ated | | | | | | | | | the C | orpo | ratio | n | | | | | | | |
| | | Nam | e of (| Conta | act Pe | ersor | 1 | | 7 | | | Er | nail <i>A</i> | Addre | ess | | | , , | Tele | pho | ne N | umbe | er/s | 1 | 1 | Mobi | le Nu | mbe | r |
| Joselito G. Orense joel.orense @metroretail.ph | | | | | | | (03 | 32) | 236 | 5-77 | 93 | | | 1 | N/A | \ | | | | | | | | | | | | | |
| | | | | | | | | | | | | | | | | | | j , | | | | | | | | | | | |
| | CONTACT PERSON'S ADDRESS | | | | | | | | | | | | | | | | | | | | | | | | | | | | |
| | Vicsal bldg., Corner of C.D.Seno& W.O. Seno Sts., Guizo, North Reclamation Area, Mandaue City, Cebu | | | | | | | | | | | | | | | | | | | | | | | | | | | | |

- NOTE 1: In case of death, resignation or cessation of office of the officer designated as contact person, such incident shall be reported to the Commission within thirty (30) calendar days from the occurrence thereof with information and complete contact details of the new contact person

 designated.
- **2:** All Boxes must be properly and completely filled-up. Failure to do so shall cause the delay in updating the corporation's records with the Commission and/or non-receipt of Notice of Deficiencies. Further, non-receipt of Notice of Deficiencies shall not excuse the corporation from liability for its deficiencies.





STATEMENT OF MANAGEMENT'S RESPONSIBILITY FOR FINANCIAL STATEMENTS

The management of Metro Retail Stores Group, Inc. is responsible for the preparation and fair presentation of the financial statements including the schedules attached therein, for the years ended December 31, 2022 and 2021, in accordance with the prescribed financial reporting framework indicated therein, and for such internal control as management determines is necessary to enable the preparation of financial statements that are free from material misstatement, whether due to fraud or error.

In preparing the financial statements, management is responsible for assessing the Company's ability to continue as a going concern and using the going concern basis of accounting unless management either intends to liquidate the Company or to cease operations, or has no realistic alternative but to do so.

The Board of Directors is responsible for overseeing the Company's financial reporting process.

The Board of Directors reviews and approves the financial statements including the schedules attached therein, and submits the same to the stockholders or members.

Sycip Gorres Velayo and Co. (SGV), the independent auditor appointed by the stockholders, has audited the financial statements of the company in accordance with Philippine Standards on Auditing, and in its report to the stockholders or members, has expressed its opinion on the fairness of the presentation upon

completion of such audit.

FRANK S. GAISANO Chairman of the Board

FRANK S. GAISANO Chief Executive Officer

JOSELITO G. GRENSE

Chief Financial Officer March 31, 2023

SUBSCRIBED AND SWORN to before me this their respective Philippine passports as follows:

APR 0 5 2023

DPQA SECTION

affiants exhibiting to me

their respective Philippine passports as follows:

Passport No.Date of IssuePlace of IssueFrank S. GaisanoP5597665A12 JAN 2018DFA NCR SouthJoselito G. OrenseP8825848A20 SEP 2018DFA NCR South

Doc. No. 287
Page No. 79
Book No. 1

Series of 20 33

Notary Public City of Taguing Until 31 December 2024

IBP O.R. No. 251632 issued on December 19, 2022

ATTY, JENNYLYN R. QJANO-SABADO

PTR No. 9563520 / 3 January 2023/ Makati City

Appointment No. 9 (2023-2024) CEBU PRINCIPAL OFFICE MCLE Compilario Rotti Rechamation Area, Mandaue City, Philippines Unit 25, G/F Fiesta Market) Market Drits No. (+63 32) 236-9516

Roll No. 71171



STATEMENT OF MANAGEMENT'S RESPONSIBILITY FOR ANNUAL INCOME TAX RETURN

The Management of METRO RETAIL STORES GROUP, INC. is responsible for all information and representations contained in the Annual Income Tax Return for the year ended December 31, 2022. Management is likewise responsible for all *information* and representations contained in the financial statements accompanying the Annual Income Tax Return covering the same reporting period. Furthermore, the Management is responsible for all information and representations contained in all the other tax returns filed for the reporting period, including, but not limited, to the value added tax and/or percentage tax returns, withholding tax returns, documentary stamp tax returns, and any all other tax returns.

In this regard, the Management affirms that the attached audited financial statements for the year ended December 31, 2022 and the accompanying Annual Income Tax Return are in accordance with the books and records of METRO RETAIL STORES GROUP, INC., complete and correct in all materials respects. Management likewise affirms that:

- a. The Annual Income Tax Return has been prepared in accordance with the provisions of the National Internal Revenue Code, as amended, and pertinent tax regulations and other issuances of the Department of Finance and the Bureau of Internal Revenue;
- b. Any disparity of figures in the submitted reports arising from the preparation of financial statements pursuant to financial accounting standards and the preparation of the income tax return pursuant to tax accounting rules has been reported as reconciling items and maintained in the Company's books and records in accordance with the requirements of Revenue Regulations No. 8-2007 and other relevant issuances;
- c. METRO RETAIL STORES GROUP, INC, has filed all applicable tax returns, reports and statements required to be filed under Philippine tax laws for the reporting period, and all taxes and other impositions shown thereon to be due and payable have been paid for the reporting period, except those contested in good faith.


| | 7,011 / | R | | 51. |
|------------------------------|-------------------------|---------------------|-----------------------|---|
| | FRANK S. GAISANO | CARREALICE AN ADMIN | LREVENLATTY. JENNYLY | N R DIANO-SABADO |
| | Chairman of the Boand | LARGE INAPAYERS DI | Notary Pul | blig Zity of Taguig |
| | July 1 | Approx | IBP 0.1. No. 251632 i | December 2024 ssued on December 19, 2022 |
| | FRANK S. GAISANO | W AR 1 1-2 | | 3 January 2023/ Makati City t No. 9 (2023-2024) |
| 284 | Chief Executive Officer | DPGA SECTION 131 | MCLE Complia | nce No. VII-0003699 |
| DOC. NO. | a. 11 Co. | 1.0 | 1/ | sta Market Market Ext. Taguig City |
| Page No. 17; Book No. 15; | JOSELITO G. ORENSE | | Roll | No. 71171 |
| Series of 2023 | Chief Financial Officer | | | |
| | HARATARI 12023 NID | APR | R 0 5 2023 | AGUIG CITY |
| | JESCHABE 1024 ND SWC | | this day at | ACOIG CITY |



SyCip Gorres Velayo & Co 6760 Ayata Avenue 1226 Makati City Philippines Tel (632) 8891 0307 Fax: (632) 8819 0872 ev.com/ph

INDEPENDENT AUDITOR'S REPORT

The Stockholders and the Board of Directors
Metro Retail Stores Group, Inc.
Vicsal Building, Corner of C.D. Seno and W.O. Seno Stree
Guizo, North Reclamation Area, Mandaue City, Cebu



Report on the Audit of the Financial Statements

Opinion

We have audited the financial statements of Metro Retail Stores Group, Inc., which comprise the statements of financial position as at December 31, 2022 and 2021, and the statements of comprehensive income, statements of changes in equity and statements of cash flows for each of the three years in the period ended December 31, 2022, and notes to the financial statements, including a summary of significant accounting policies.

In our opinion, the accompanying financial statements present fairly, in all material respects, the financial position of Metro Retail Stores Group, Inc. as at December 31, 2022 and 2021, and its financial performance and its cash flows for each of the three years in the period ended December 31, 2022 in accordance with Philippine Financial Reporting Standards (PFRSs).

Basis for Opinion

We conducted our audits in accordance with Philippine Standards on Auditing (PSAs). Our responsibilities under those standards are further described in the *Auditor's Responsibilities for the Audit of the Financial Statements* section of our report. We are independent of the Company in accordance with the Code of Ethics for Professional Accountants in the Philippines (Code of Ethics) together with the ethical requirements that are relevant to our audit of the financial statements in the Philippines, and we have fulfilled our other ethical responsibilities in accordance with these requirements and the Code of Ethics. We believe that the audit evidence we have obtained is sufficient and appropriate to provide a basis for our opinion.

Key Audit Matters

Key audit matters are those matters that, in our professional judgment, were of most significance in our audit of the financial statements of the current period. These matters were addressed in the context of our audit of the financial statements as a whole, and in forming our opinion thereon, and we do not provide a separate opinion on these matters. For each matter below, our description of how our audit addressed the matter is provided in that context.





We have fulfilled the responsibilities described in the *Auditor's Responsibilities for the Audit of the Financial Statements* section of our report, including in relation to this matter. Accordingly, our audit included the performance of procedures designed to respond to our assessment of the risks of material misstatement of the financial statements. The results of our audit procedures, including the procedures performed to address the matters below, provide the basis for our audit opinion on the accompanying financial statements.

Existence and completeness of merchandise inventories

The Company's inventories comprise 24% of its total assets as at December 31, 2022. The Company operates 62 stores (consisting of department stores, supermarkets and hypermarkets) and 10 warehouses across Luzon and Visayas. We focused on this area since inventories are material to the financial statements and are located in various sites across the country.

The Company's disclosures about inventories are included in Note 7 to the financial statements.

Audit Response

We observed the conduct of inventory count at selected stores and warehouses and performed test counts. We traced the results of the test counts to the inventory compilation to determine if the inventory compilation reflects actual inventory count results. We also traced the last documents used for shipping, receiving, transfers which were obtained during the inventory count observation to the accounting records of sales and purchases. We obtained the reconciliation of the valued physical inventory compilation and compared this with the general ledger account balances and tested selected reconciling items. On a sampling basis, we tested the rollforward and rollback procedures on inventory quantities from the date of inventory count to reporting date.

Other Information

Management is responsible for the other information. The other information comprises the information included in the SEC Form 20-IS (Definitive Information Statement), SEC Form 17-A and Annual Report for the year ended December 31, 2022, but does not include the financial statements and our auditor's report thereon. The SEC Form 20-IS (Definitive Information Statement), SEC Form 17-A and Annual Report for the year ended December 31, 2022 are expected to be made available to us after the date of this auditor's report.

Our opinion on the financial statements does not cover the other information and we will not express any form of assurance conclusion thereon.





In connection with our audits of the financial statements, our responsibility is to read the other information identified above when it becomes available and, in doing so, consider whether the other information is materially inconsistent with the financial statements or our knowledge obtained in the audits, or otherwise appears to be materially misstated.

Responsibilities of Management and Those Charged with Governance for the Financial Statements

Management is responsible for the preparation and fair presentation of these financial statements in accordance with PFRSs, and for such internal control as management determines is necessary to enable the preparation of financial statements that are free from material misstatement, whether due to fraud or error.

In preparing the financial statements, management is responsible for assessing the Company's ability to continue as a going concern, disclosing, as applicable, matters related to going concern and using the going concern basis of accounting unless management either intends to liquidate the Company or to cease operations, or has no realistic alternative but to do so.

Those charged with governance are responsible for overseeing the Company's financial reporting process.

Auditor's Responsibilities for the Audit of the Financial Statements

Our objectives are to obtain reasonable assurance about whether the financial statements as a whole are free from material misstatement, whether due to fraud or error, and to issue an auditor's report that includes our opinion. Reasonable assurance is a high level of assurance, but is not a guarantee that an audit conducted in accordance with PSAs will always detect a material misstatement when it exists.

Misstatements can arise from fraud or error and are considered material if, individually or in the aggregate, they could reasonably be expected to influence the economic decisions of users taken on the basis of these financial statements.

As part of an audit in accordance with PSAs, we exercise professional judgment and maintain professional skepticism throughout the audit. We also:

Identify and assess the risks of material misstatement of the financial statements, whether due to
fraud or error, design and perform audit procedures responsive to those risks, and obtain audit
evidence that is sufficient and appropriate to provide a basis for our opinion. The risk of not
detecting a material misstatement resulting from fraud is higher than for one resulting from error, as
fraud may involve collusion, forgery, intentional omissions, misrepresentations, or the override of
internal control.





- Obtain an understanding of internal control relevant to the audit in order to design audit procedures
 that are appropriate in the circumstances, but not for the purpose of expressing an opinion on the
 effectiveness of the Company's internal control.
- Evaluate the appropriateness of accounting policies used and the reasonableness of accounting estimates and related disclosures made by management.
- Conclude on the appropriateness of management's use of the going concern basis of accounting and, based on the audit evidence obtained, whether a material uncertainty exists related to events or conditions that may cast significant doubt on the Company's ability to continue as a going concern. If we conclude that a material uncertainty exists, we are required to draw attention in our auditor's report to the related disclosures in the financial statements or, if such disclosures are inadequate, to modify our opinion. Our conclusions are based on the audit evidence obtained up to the date of our auditor's report. However, future events or conditions may cause the Company to cease to continue as a going concern.
- Evaluate the overall presentation, structure and content of the financial statements, including the disclosures, and whether the financial statements represent the underlying transactions and events in a manner that achieves fair presentation.

We communicate with those charged with governance regarding, among other matters, the planned scope and timing of the audit and significant audit findings, including any significant deficiencies in internal control that we identify during our audit.

We also provide with those charged with governance with a statement that we have complied with relevant ethical requirements regarding independence, and to communicate with them all relationships and other matters that may reasonably be thought to bear on our independence, and where applicable, related safeguards.

From the matters communicated with those charged with governance, we determine those matters that were of most significance in the audit of the financial statements of the current period and are therefore the key audit matters. We describe these matters in our auditor's report unless law or regulation precludes public disclosure about the matter or when, in extremely rare circumstances, we determine that a matter should not be communicated in our report because the adverse consequences of doing so would reasonably be expected to outweigh the public interest benefits of such communication.





Report on the Supplementary Information Required Under Bangko Sentral ng Pilipinas (BSP) Circular No. 1075 and Revenue Regulations 15-2010

Our audits were conducted for the purpose of forming an opinion on the basic financial statements taken as a whole. The supplementary information required under BSP Circular No. 1075 in Note 29 and Revenue Regulations 15-2010 in Note 30 to the financial statements are presented for purposes of filing with the BSP and Bureau of Internal Revenue, respectively, and are not required parts of the basic financial statements. Such information are the responsibility of the management of Metro Retail Stores Group, Inc. The information have been subjected to the auditing procedures applied in our audit of the basic financial statements. In our opinion, the information are fairly stated, in all material respects, in relation to the basic financial statements taken as a whole.

The engagement partner on the audit resulting in this independent auditor's report is Ma. Genalin Q. Arevalo.

SYCIP GORRES VELAYO & CO.

Ma. Génalin Q. Arevalo

Partner

CPA Certificate No. 108517

Tax Identification No. 224-024-926

The Genelin a. anevals

BOA/PRC Reg. No. 0001, August 25, 2021, valid until April 15, 2024

SEC Partner Accreditation No. 108517-SEC (Group A)

Valid to cover audit of 2021 to 2025 financial statements of SEC covered institutions SEC Firm Accreditation No. 0001-SEC (Group A)

Valid to cover audit of 2021 to 2025 financial statements of SEC covered institutions BIR Accreditation No. 08-001998-123-2023, January 25, 2023, valid until January 24, 2026 PTR No. 9369773, January 3, 2023, Makati City

March 31, 2023



STATEMENTS OF FINANCIAL POSITION

| | ι | December 31 |
|--|------------------------|------------------------|
| | 2022 | 2021 |
| ASSETS | | |
| Current Assets | | |
| Cash and cash equivalents (Notes 4 and 27) | P5,162,583,002 | ₽ 1,671,751,798 |
| Short-term investments (Notes 5 and 27) | | 1,091,644,133 |
| Receivables (Notes 6 and 27) | 954,824,757 | 669,943,462 |
| Merchandise inventories (Note 7) | 5,495,332,780 | 4,163,043,783 |
| Other current assets (Notes 8 and 27) | 630,372,608 | 702,255,561 |
| Total Current Assets | 12,243,113,147 | 8,298,638,737 |
| Noncurrent Assets | | |
| Property and equipment (Note 9) | 5,294,353,429 | 5,325,379,067 |
| Right-of-use ("ROU") assets (Note 24) | 4,307,663,208 | 4,700,055,422 |
| Deferred tax assets - net (Note 23) | 393,572,613 | 606,630,930 |
| Other noncurrent assets (Notes 10 and 27) | 500,309,676 | 505,051,360 |
| Total Noncurrent Assets | 10,495,898,926 | 11,137,116,779 |
| TOTAL ASSETS | ₽22,739,012,073 | P19,435,755,516 |
| LIABILITIES AND EQUITY | | |
| Current Liabilities | | |
| Trade and other payables (Notes 11 and 27) | P4,820,527,987 | \$3,536,960,607 |
| Contract liabilities (Note 12) | 104,828,812 | 99,893,390 |
| Income tax payable | 23,734,498 | - |
| Loans payable – current portion (Notes 13 and 27) | 130,208,334 | 1,000,000,000 |
| Lease liabilities - current portion (Notes 24 and 27) | 156,724,371 | 212,043,486 |
| Total Current Liabilities | 5,236,024,002 | 4,848,897,483 |
| Noncurrent Liabilities | | |
| Lease liabilities – net of current portion (Notes 24 and 27) | 5,106,227,807 | 5,362,911,707 |
| Retirement benefit obligation (Note 21) | 470,417,519 | 536,848,593 |
| Loans payable – net of current portion (Notes 13 and 27) | 2,850,878,173 | 496,669,910 |
| Other noncurrent liabilities (Notes 14 and 27) | 14,473,976 | 17,130,032 |
| Total Noncurrent Liabilities | 8,441,997,475 | 6,413,560,242 |
| Total Liabilities | 13,678,021,477 | 11,262,457,725 |
| Equity | | |
| Capital stock (Note 15) | 3,429,375,000 | 3,429,375,000 |
| Additional paid-in capital (Note 15) | 2,455,542,149 | 2,455,542,149 |
| Treasury stock (Note 15) | (207,150,258) | |
| Retained earnings (Note 15) | 3,289,176,015 | 2,371,901,941 |
| Remeasurement gain on defined benefit obligation (Note 21) | 94,047,690 | 19,051,631 |
| Total Equity | 9,060,990,596 | 8,173,297,791 |
| TOTAL LIABILITIES AND EQUITY | 201041 | ₽19,435,755,516 |
| 11111 | | 127, 123, 133,310 |

See accompanying Notes to Financial Statements. DPGA SECTION



STATEMENTS OF COMPREHENSIVE INCOME

| | | Years Ended Dec | ember 31 |
|--|--|-----------------|---|
| | 2022 | 2021 | 2020 |
| REVENUE | | | |
| Net sales (Note 16) | P38,101,661,412 | ₽31,211,348,935 | ₽31,286,312,987 |
| Rentals (Notes 22 and 24) | 243,657,457 | 172,466,727 | 146,843,483 |
| Tremais (Notes Ez alla EV) | 38,345,318,869 | 31,383,815,662 | 31,433,156,470 |
| COSTS AND EXPENSES | | | |
| Cost of sales (Note 18) | 30,053,235,521 | 25,336,357,749 | 24,960,173,867 |
| Operating expenses (Note 19) | 6,886,725,835 | 5,962,470,235 | 6,775,499,850 |
| Operating expenses (Note 15) | 36,939,961,356 | 31,298,827,984 | 31,735,673,717 |
| | | | |
| OPERATING INCOME (LOSS) | 1,405,357,513 | 84,987,678 | (302,517,247) |
| OTHER INCOME (CHARGES)(Note 17) | | | |
| Interest and other income | 350,851,441 | 39,456,118 | 269,182,058 |
| Finance costs | (523,494,595) | (469,455,919) | (512,183,440) |
| | (172,643,154) | (429,999,801) | (243,001,382) |
| INCOME (LOSS) BEFORE INCOME TAX | 1,232,714,359 | (345,012,123) | (545,518,629) |
| THEOME (LOSS) BEFORE INCOME TAX | 2,232,714,333 | (343,012,123) | (545,516,625) |
| PROVISION FOR (BENEFIT FROM) INCOME TA (Note 23) | X | | |
| Current | 289,525,704 | 34,531,735 | 143,886,188 |
| Deferred | 25,914,581 | (61,442,629) | (239,813,226) |
| | 315,440,285 | (26,910,894) | (95,927,038) |
| NET INCOME (LOSS) | 917,274,074 | (318,101,229) | (449,591,591) |
| OTHER COMPREHENSIVE INCOME (LOSS) | | | |
| Not to be reclassified to profit or loss in | | | |
| subsequent periods | | | |
| Remeasurement gain (loss) on defined | | | |
| benefit obligation (Note 21) | 99,994,745 | 80,512,638 | (63,250,628) |
| Income tax effect (Note 23) | (24,998,686) | (22,875,626) | |
| | 74,996,059 | 57,637,012 | (44,275,440) |
| TOTAL COMPREHENSIVE INCOME (LOSS) | P 992, 27 0,133 | (P260,464,217) | (2 493,867,031) |
| | | , , , , , | |
| Basic/Diluted Earnings (Loss) Per Share (Note 25) | ₽0.28 | (₽0.09) | (₽0.13) |
| (Note 23) | The state of the s | | (+0.13) |
| Construction Makes As Fire and State | THE WORLD CONTROL AS | | |
| See accompanying Notes to Financial Statements. | (TT) CONTERS DIVISI | UNICERU | |
| 1183 | 1 | 47/11 | |
| 180 | 1 | 1001 | |
| DPG | A SECTION INSTALL | | |
| | The second | | 1904 (1940 (1941) (1941) (1941) (1941) (1941) (1941) (1941) (1941) (1941) |

STATEMENTS OF CHANGES IN EQUITY

For the years ended December 31, 2022, 2021 and 2020

| | | | | | Remeasurement | |
|---|----------------|-----------------|----------------|-------------------|-----------------------------------|----------------|
| | | Additional | | | Gain (Loss) on Defined Benefit | |
| | Capital Stock | Paid-in Capital | Treasury Stock | Retained Earnings | Obligation | |
| | (Note 15) | (Note 15) | (Note 15) | (Note 15) | (Note 21) | Total |
| At January 1, 2022 | ₽3,429,375,000 | ₽2,455,542,149 | (₽102,572,930) | ₽2,371,901,941 | ₽19,051,631 | ₽8,173,297,791 |
| Net income for the year | _ | _ | - | 917,274,074 | - | 917,274,074 |
| Other comprehensive income | - | - | - | - | 74,996,059 | 74,996,059 |
| Total comprehensive income (loss) | - | - | - | 917,274,074 | 74,996,059 | 992,270,133 |
| Acquisition of treasury stock (Note 15) | - | - | (104,577,328) | - | - | (104,577,328) |
| At December 31, 2022 | ₽3,429,375,000 | ₽2,455,542,149 | (₱207,150,258) | ₽3,289,176,015 | ₽94,047,690 | ₽9,060,990,596 |
| | | | | | | |
| At January 1, 2021 | ₽3,429,375,000 | ₽2,455,542,149 | ₽- | ₽2,690,003,170 | (₽38,585,381) | ₽8,536,334,938 |
| Net loss for the year | - | - | - | (318,101,229) | - | (318,101,229) |
| Other comprehensive income | _ | _ | _ | _ | 57,637,012 | 57,637,012 |
| Total comprehensive income (loss) | _ | - | - | (318,101,229) | 57,637,012 | (260,464,217) |
| Acquisition of treasury stock (Note 15) | _ | - | (102,572,930) | _ | - | (102,572,930) |
| At December 31, 2021 | ₽3,429,375,000 | ₽2,455,542,149 | (₱102,572,930) | ₽2,371,901,941 | ₽19,051,631 | ₽8,173,297,791 |
| | | | | | | |
| At January 1, 2020 | ₽3,429,375,000 | ₽2,455,542,149 | ₽- | ₽3,345,357,261 | ₽5,690,059 | ₽9,235,964,469 |
| Net loss for the year | - | - | - | (449,591,591) | - | (449,591,591) |
| Other comprehensive loss | _ | - | _ | _ | (44,275,440) | (44,275,440) |
| Total comprehensive loss | _ | - | - | (449,591,591) | (44,275,440) | (493,867,031) |
| Declaration of dividends (Note 15) | _ | _ | - | (205,762,500) | _ | (205,762,500) |
| At December 31, 2020 | ₽3,429,375,000 | ₽2,455,542,149 | ₽- | ₽2,690,003,170 | (₽38,585,381) | ₽8,536,334,938 |

See accompanying Notes to Financial Statements.



STATEMENTS OF CASH FLOWS

| | Years Ended December 31 | | |
|--|-----------------------------|--------------------------------|---|
| | 2022 | 2021 | 2020 |
| CASH FLOWS FROM OPERATING ACTIVITIES | | | |
| Income (loss) before income tax | ₽1,232,714,359 | (₱345,012,123) | (₱545,518,629) |
| Adjustments for: | | | |
| Depreciation and amortization of property and equipment (Note 9) | 595,215,592 | 606,735,487 | 497,444,254 |
| Finance costs (Note 17) | 523,494,595 | 469,455,919 | 512,183,440 |
| Depreciation and amortization of ROU assets - net (Note 24) | 389,328,155 | 518,263,490 | 859,437,309 |
| Gain on lease modification (Note 24) | (106,318,492) | (4,830,438) | (84,463,838) |
| Retirement benefits costs (Note 21) | 67,799,324 | 68,241,526 | 88,378,081 |
| Interest income (Note 17) | (60,965,124) | (29,076,640) | (50,751,483) |
| Gain on insurance claims - net (Note 17) | (53,681,402) | - | (104,364,149) |
| Foreign currency exchange losses (gains) (Note 17) Provision for impairment and write off of nonfinancial assets | (48,874,026) | (2,761,482) | 6,164,814 |
| (Notes 8 and 19) | (33,608,129) | 23,660,791 | 133,358,471 |
| Provision for impairment and write off of receivables | | | |
| (Notes 6 and 19) | 11,515,752 | 23,447,783 | 24,292,248 |
| Casualty loss from typhoon Odette (Notes 7, 9 and 17) | - | 34,387,035 | - |
| Provision for decline in inventories values (Note 7) | 35,167,252 | 20,076,626 | 45,465,268 |
| Loss (gain) on retirement/disposal of property and equipment | | | |
| (Note 9) | (14,675,584) | 4,649,628 | 4,532,824 |
| Loss on stores closure - net (Note 19) | | 4 207 227 602 | 217,449,025 |
| Operating income before working capital changes Decrease (increase) in: | 2,537,112,272 | 1,387,237,602 | 1,603,607,635 |
| Merchandise inventories | (1,367,456,249) | 764,605,251 | (390,509,258) |
| Receivables | (236,200,479) | (25,440,019) | 339,300,631 |
| Other current assets | 20,513,896 | (212,725,910) | (22,274,650) |
| Increase (decrease) in: | .,, | <i>\</i> | (, , , , , , , , , , , , , , , , , , , |
| Trade and other payables | 1,285,202,619 | (1,112,623,056) | (834,521,785) |
| Contract liabilities | 4,935,422 | 17,759,650 | (21,392,097) |
| Other noncurrent liabilities | (2,656,056) | 11,505,169 | 290,785 |
| Cash flows generated from operations | 2,241,451,425 | 830,318,687 | 674,501,261 |
| Interest paid | (124,105,588) | (56,362,076) | (27,123,619) |
| Interest received | 54,449,958 | 33,253,093 | 57,013,949 |
| Income tax paid | (63,822,791) | (28,834,164) | (352,087,946) |
| Retirement benefits paid | (34,235,653) | (14,488,298) | (88,643,728) |
| Proceeds from insurance claims on merchandise inventory and | | | 200 720 207 |
| business interruption | 2 072 727 254 | 762 007 242 | 208,728,297 |
| Net cash provided by operating activities | 2,073,737,351 | 763,887,242 | 472,388,214 |
| CASH FLOWS FROM INVESTING ACTIVITIES | (544 707 700) | (700 705 503) | (727 204 464) |
| Acquisition of property and equipment (Note 9) | (544,727,723) | (790,785,583) | (737,201,461) |
| Proceeds from sale of property and equipment Proceeds from (availment of) short-term investments | 49,400,000 1,091,644,133 | 179,000,301 | (641,069,460) |
| Decrease (increase) in other noncurrent assets | (72,605,645) | 43,168,298 | (32,054,926) |
| Net cash provided by(used in) investing activities | 523,710,765 | (568,616,984) | (1,410,325,847) |
| | 323,710,703 | (308,010,364) | (1,410,323,847) |
| CASH FLOWS FROM FINANCING ACTIVITIES Proceeds from loan availment (Note 13) | 2,500,000,000 | 1 200 000 000 | 1 500 000 000 |
| Purchase of treasury stock (Note 15) | (104,577,328) | 1,300,000,000 (102,572,930) | 1,500,000,000 |
| Payments of: | (104,377,320) | (102,372,330) | |
| Loans payable | (1,000,000,000) | (1,300,000,000) | _ |
| Lease liabilities (Note 24) | (532,163,610) | (677,225,703) | (1,001,989,894) |
| Debt issue cost (Note 13) | (18,750,000) | (3,750,000) | - |
| Cash dividends (Note 15) | - | _ | (205,762,268) |
| Net cash provided by (used in) financing activities | 844,509,062 | (783,548,633) | 292,247,838 |
| NET INCREASE (DECREASE) IN CASH AND CASH EQUIVALENTS | 3,441,957,178 | (588,278,375) | (645,689,795) |
| EFFECT OF CHANGES IN FOREIGN EXCHANGE RATE (Note 17) | 48,874,026 | 2,761,482 | (6,164,814) |
| CASH AND CASH EQUIVALENTS AT BEGINNING OF YEAR | 1,671,751,798 | 2,257,268,691 | 2,909,123,300 |
| CASH AND CASH EQUIVALENTS AT END OF YEAR (Note 4) | ₽5,162,583,002 | ₽1,671,751,798 | ₽2,257,268,691 |

See accompanying Notes to Financial Statements.



NOTES TO FINANCIAL STATEMENTS

1. Corporate Information and Approval of the Financial Statements

Corporate Information

Metro Retail Stores Group, Inc. (MRSGI; the Company) was incorporated and registered with the Philippine Securities and Exchange Commission (the SEC) on August 28, 2003 in the Republic of the Philippines. The Company is 80.07%-owned by Vicsal Development Corporation (VDC), 0.76%-owned by Value Shop Stores, Inc., and the rest by the public. Its primary purpose is to buy, sell and trade, goods, wares and merchandise of every kind and description and in general to carry on the businesses of a supermarket, hypermarket and department store operator. The Company began commercial operations on November 19, 2004.

The Company's common stock was listed with the Philippine Stock Exchange (PSE) on November 24, 2015 (see Note 15).

The Company's principal place of business is located at Vicsal Building, corner of C.D. Seno and W.O. Seno Streets, Guizo North Reclamation Area, Mandaue City, Cebu.

Approval of the Financial Statements

The financial statements of the Company as of December 31, 2022 and 2021 and for each of the three years in the year ended December 31, 2022 were approved and authorized for issue by the Board of Directors (BOD) on March 31, 2023.

2. Basis of Preparation, Statement of Compliance and Summary of Significant Accounting Policies

Basis of Preparation

The financial statements of the Company have been prepared on a historical cost basis and are presented in Philippine Peso (P), which is the Company's functional currency. Amounts are rounded off to the nearest Philippine Peso, except where otherwise indicated.

Statement of Compliance

The accompanying financial statements have been prepared in accordance with Philippine Financial Reporting Standards (PFRSs).

Adoption of New and Amended Accounting Standards and Interpretations

The accounting policies adopted in the preparation of the Company's financial statements are consistent with those of the previous financial year except for the following new accounting pronouncements. Adoption of these pronouncements did not have any significant impact on the Company's financial position or performance, unless otherwise indicated:

Amendments to PFRS 3, Business Combinations, Reference to the Conceptual Framework

The amendments are intended to replace a reference to the Framework for the Preparation and Presentation of Financial Statements, issued in 1989, with a reference to the Conceptual Framework for Financial Reporting issued in March 2018 without significantly changing its requirements. The amendments added an exception to the recognition principle of PFRS 3,



Business Combinations to avoid the issue of potential 'day 2' gains or losses arising for liabilities and contingent liabilities that would be within the scope of PAS 37, *Provisions, Contingent Liabilities and Contingent Assets* or Philippine IFRIC-21, Levies, if incurred separately.

At the same time, the amendments add a new paragraph to PFRS 3 to clarify that contingent assets do not qualify for recognition at the acquisition date.

The amendments are effective for annual reporting periods beginning on or after January 1, 2022.

• Amendments to PAS 16, Property, Plant and Equipment: Proceeds before Intended Use

The amendments prohibit entities deducting from the cost of an item of property, plant and equipment, any proceeds from selling items produced while bringing that asset to the location and condition necessary for it to be capable of operating in the manner intended by management. Instead, an entity recognizes the proceeds from selling such items, and the costs of producing those items, in profit or loss.

The amendment is effective for annual reporting periods beginning on or after January 1, 2022 and must be applied retrospectively to items of property, plant and equipment made available for use on or after the beginning of the earliest period presented when the entity first applies the amendment.

The amendments are not expected to have a material impact on the Company.

• Amendments to PAS 37, Onerous Contracts - Costs of Fulfilling a Contract

The amendments specify which costs an entity needs to include when assessing whether a contract is onerous or loss-making. The amendments apply a "directly related cost approach". The costs that relate directly to a contract to provide goods or services include both incremental costs and an allocation of costs directly related to contract activities. General and administrative costs do not relate directly to a contract and are excluded unless they are explicitly chargeable to the counterparty under the contract.

The amendments are effective for annual reporting periods beginning on or after January 1, 2022.

The Company will apply these amendments to contracts for which it has not yet fulfilled all its obligations at the beginning of the annual reporting period in which it first applies the amendments.

- Annual Improvements to PFRSs 2018–2020 Cycle
 - Amendments to PFRS 1, First-time Adoption of Philippines Financial Reporting Standards,
 Subsidiary as a first-time adopter

The amendment permits a subsidiary that elects to apply paragraph D16(a) of PFRS 1 to measure cumulative translation differences using the amounts reported by the parent,



based on the parent's date of transition to PFRS. This amendment is also applied to an associate or joint venture that elects to apply paragraph D16(a) of PFRS 1.

The amendment is effective for annual reporting periods beginning on or after January 1, 2022 with earlier adoption permitted.

 Amendments to PFRS 9, Financial Instruments, Fees in the '10 percent' test for derecognition of financial liabilities

The amendment clarifies the fees that an entity includes when assessing whether the terms of a new or modified financial liability are substantially different from the terms of the original financial liability. These fees include only those paid or received between the borrower and the lender, including fees paid or received by either the borrower or lender on the other's behalf. An entity applies the amendment to financial liabilities that are modified or exchanged on or after the beginning of the annual reporting period in which the entity first applies the amendment.

The amendment is effective for annual reporting periods beginning on or after January 1, 2022 with earlier adoption permitted. The Company will apply the amendments to financial liabilities that are modified or exchanged on or after the beginning of the annual reporting period in which the entity first applies the amendment.

Amendments to PAS 41, Agriculture, Taxation in fair value measurements

The amendment removes the requirement in paragraph 22 of PAS 41 that entities exclude cash flows for taxation when measuring the fair value of assets within the scope of PAS 41.

An entity applies the amendment prospectively to fair value measurements on or after the beginning of the first annual reporting period beginning on or after January 1, 2022 with earlier adoption permitted.

These amendments are not expected to have a material impact on the Company.

Standards and Interpretation Issued but not yet Effective

Pronouncements issued but not yet effective are listed below. The Company intends to adopt the following pronouncements when they become effective. Unless otherwise indicated, the Company does not expect that the future adoption of the said pronouncements will have a significant impact on its financial statements.

Effective beginning on or after January 1, 2023

 Amendments to PAS 12, Deferred Tax related to Assets and Liabilities arising from a Single Transaction

The amendments narrow the scope of the initial recognition exception under PAS 12, so that it no longer applies to transactions that give rise to equal taxable and deductible temporary differences.



The amendments also clarify that where payments that settle a liability are deductible for tax purposes, it is a matter of judgment (having considered the applicable tax law) whether such deductions are attributable for tax purposes to the liability recognized in the financial statements (and interest expense) or to the related asset component (and interest expense).

An entity applies the amendments to transactions that occur on or after the beginning of the earliest comparative period presented for annual reporting periods on or after January 1, 2023.

Amendments to PAS 8, Definition of Accounting Estimates

The amendments introduce a new definition of accounting estimates and clarify the distinction between changes in accounting estimates and changes in accounting policies and the correction of errors. Also, the amendments clarify that the effects on an accounting estimate of a change in an input or a change in a measurement technique are changes in accounting estimates if they do not result from the correction of prior period errors.

An entity applies the amendments to changes in accounting policies and changes in accounting estimates that occur on or after January 1, 2023 with earlier adoption permitted.

• Amendments to PAS 1, Classification of Liabilities as Current or Noncurrent

The amendments clarify paragraphs 69 to 76 of PAS 1, *Presentation of Financial Statements*, to specify the requirements for classifying liabilities as current or noncurrent. The amendments clarify:

- What is meant by a right to defer settlement;
- That a right to defer must exist at the end of the reporting period;
- That classification is unaffected by the likelihood that an entity will exercise its deferral right; and
- That only if an embedded derivative in a convertible liability is itself an equity instrument would the terms of a liability not impact its classification

The amendments are effective for annual reporting periods beginning on or after January 1, 2023 and must be applied retrospectively. The Company is currently assessing the impact the amendments will have on current practice and whether existing loan agreements may require renegotiation.

Effective beginning on or after January 1, 2025

• PFRS 17, Insurance Contracts

PFRS 17 is a comprehensive new accounting standard for insurance contracts covering recognition and measurement, presentation and disclosure. Once effective, PFRS 17 will replace PFRS 4, *Insurance Contracts*. This new standard on insurance contracts applies to all types of insurance contracts (i.e., life, non-life, direct insurance and re-insurance), regardless of the type of entities that issue them, as well as to certain guarantees and financial instruments with discretionary participation features. A few scope exceptions will apply.



The overall objective of PFRS 17 is to provide an accounting model for insurance contracts that is more useful and consistent for insurers. In contrast to the requirements in PFRS 4, which are largely based on grandfathering previous local accounting policies, PFRS 17 provides a comprehensive model for insurance contracts, covering all relevant accounting aspects. The core of PFRS 17 is the general model, supplemented by:

- A specific adaptation for contracts with direct participation features (the variable fee approach)
- A simplified approach (the premium allocation approach) mainly for short-duration contracts

On December 15, 2021, the FRSC amended the mandatory effective date of PFRS 17 from January 1, 2023 to January 1, 2025. This is consistent with Circular Letter No. 2020-62 issued by the Insurance Commission which deferred the implementation of PFRS 17 by two (2) years after its effective date as decided by the IASB.

PFRS 17 is effective for reporting periods beginning on or after January 1, 2025, with comparative figures required. Early application is permitted.

Deferred effectivity

 Amendments to PFRS 10, Consolidated Financial Statements, and PAS 28, Sale or Contribution of Assets between an Investor and its Associate or Joint Venture

The amendments address the conflict between PFRS 10 and PAS 28 in dealing with the loss of control of a subsidiary that is sold or contributed to an associate or joint venture. The amendments clarify that a full gain or loss is recognized when a transfer to an associate or joint venture involves a business as defined in PFRS 3. Any gain or loss resulting from the sale or contribution of assets that does not constitute a business, however, is recognized only to the extent of unrelated investors' interests in the associate or joint venture.

On January 13, 2016, the Financial Reporting Standards Council deferred the original effective date of January 1, 2016 of the said amendments until the International Accounting Standards Board (IASB) completes its broader review of the research project on equity accounting that may result in the simplification of accounting for such transactions and of other aspects of accounting for associates and joint ventures.

Summary of Significant Accounting Policies

The following accounting policies were applied in the preparation of the Company's financial statements:

<u>Current and Noncurrent Classification</u>

The Company presents assets and liabilities in the statement of financial position based on current / noncurrent classification. An asset is current when it is:

- Expected to be realized or intended to be sold or consumed in the normal operating cycle;
- Held primarily for the purpose of trading;
- Expected to be realized within twelve months after the reporting period; or,



 Cash and cash equivalents unless restricted from being exchanged or used to settle a liability for at least twelve months after the reporting period.

All other assets are classified as noncurrent.

A liability is current when:

- It is expected to be settled in normal operating cycle;
- It is held primarily for the purpose of trading;
- It is due to be settled within twelve months after the reporting period; or,
- There is no unconditional right to defer the settlement of the liability for at least twelve months after the reporting period.

The Company classifies all other liabilities as noncurrent.

Deferred tax assets and liabilities are classified as noncurrent assets and liabilities, respectively.

Cash and Cash Equivalents

Cash pertains to cash on hand and in banks. Cash in banks represent cash funds that are deposited in various bank accounts of the Company. Cash equivalents are short-term, highly liquid investments that are readily convertible to known amount of cash with original maturities of three (3) months or less from the date of acquisition and that are subject to an insignificant risk of changes in value.

Short-term Investments

Short-term investments are short-term, highly liquid investment with maturities of more than three (3) months but less than one year and are intended for short term cash requirement of the Company.

Financial assets

Initial recognition and measurement

Financial assets are classified, at initial recognition, as subsequently measured at amortized cost, fair value through other comprehensive income (FVOCI), and fair value through profit or loss (FVPL).

The classification of financial assets at initial recognition depends on the financial asset's contractual cash flow characteristics and the Company's business model for managing them. With the exception of trade receivables that do not contain a significant financing component or for which the Company has applied the practical expedient, the Company initially measures a financial asset at its fair value plus, in the case of a FVPL, transaction costs. Trade receivables that do not contain a significant financing component are measured at the transaction price determined under PFRS 15.

In order for a financial asset to be classified and measured at amortized cost or FVOCI, it needs to give rise to cash flows that are 'solely payments of principal and interest (SPPI)' on the principal amount outstanding. This assessment is referred to as the SPPI test and is performed at an instrument level.



The Company's business model for managing financial assets refers to how it manages its financial assets in order to generate cash flows. The business model determines whether cash flows will result from collecting contractual cash flows, selling the financial assets, or both.

Purchases or sales of financial assets that require delivery of assets within a time frame established by regulation or convention in the market place (regular way trades) are recognized on the trade date, i.e., the date that the Company commits to purchase or sell the asset.

Subsequent measurement

For purposes of subsequent measurement, financial assets are classified in four categories:

- Financial assets at amortized cost (debt instruments)
- FVOCI with recycling of cumulative gains and losses (debt instruments)
- Financial assets designated at FVOCI with no recycling of cumulative gains and losses upon derecognition (equity instruments)
- Financial assets at FVPL

Financial assets at amortized cost (debt instruments)

This category is the most relevant to the Company. The Company measures financial assets at amortized cost if both of the following conditions are met:

- The financial asset is held within a business model with the objective to hold financial assets in order to collect contractual cash flows; and,
- The contractual terms of the financial asset give rise on specified dates to cash flows that are solely payments of principal and interest on the principal amount outstanding.

Financial assets at amortized cost are subsequently measured using the effective interest (EIR) method and are subject to impairment. Gains and losses are recognized in the profit or loss when the asset is derecognized, modified or impaired.

The Company's financial assets at amortized cost include cash and cash equivalents, short-term investments, trade receivables, rentals and receivable from related parties, accrued interest receivable and security deposits under "Other current assets" and lodged in "Deposits" under "Other noncurrent assets".

Financial assets at fair value through OCI (debt instrument)

The Company measures debt instruments at fair value through OCI if both of the following conditions are met:

- The financial asset is held within a business model with the objective of both holding to collect contractual cash flows and selling; and,
- The contractual terms of the financial asset give rise on specified dates to cash flows that are solely payments of principal and interest on the principal amount outstanding.

For debt instruments at fair value through OCI, interest income, foreign exchange revaluation and impairment losses or reversals are recognized in the profit or loss and computed in the same manner as for financial assets measured at amortized cost. The remaining fair value changes are



recognized in OCI. Upon derecognition, the cumulative fair value change recognized in OCI is recycled to profit or loss.

The Company has no debt instruments measured at fair value through OCI.

Financial assets designated at fair value through OCI (equity instruments)

Upon initial recognition, the Company can elect to classify irrevocably its equity investments as equity instruments designated at fair value through OCI when they meet the definition of equity under PAS 32, Financial Instruments: Presentation and are not held for trading. The classification is determined on an instrument-by-instrument basis.

Gains and losses on these financial assets are never recycled to profit or loss. Dividends are recognized as other income in the profit or loss when the right of payment has been established, except when the Company benefits from such proceeds as a recovery of part of the cost of the financial asset, in which case, such gains are recorded in OCI. Equity instruments designated at fair value through OCI are not subject to impairment assessment.

The Company has no financial assets designated at fair value through OCI.

Financial assets at fair value through profit or loss

Financial assets at fair value through profit or loss include financial assets held for trading, financial assets designated upon initial recognition at fair value through profit or loss, or financial assets mandatorily required to be measured at fair value. Financial assets are classified as held for trading if they are acquired for the purpose of selling or repurchasing in the near term. Derivatives, including separated embedded derivatives, are also classified as held for trading unless they are designated as effective hedging instruments. Financial assets with cash flows that are not solely payments of principal and interest are classified and measured at fair value through profit or loss, irrespective of the business model. Notwithstanding the criteria for debt instruments to be classified at amortized cost or at fair value through OCI, as described above, debt instruments may be designated at fair value through profit or loss on initial recognition if doing so eliminates, or significantly reduces, an accounting mismatch.

Financial assets at fair value through profit or loss are carried in the statement of financial position at fair value with net changes in fair value recognized in the profit or loss.

The Company has no financial assets measured at FVPL.

Derecognition

A financial asset (or, where applicable, a part of a financial asset or part of a Company of similar financial assets) is primarily derecognized (i.e., removed from the Company's statement of financial position) when:

- The rights to receive cash flows from the asset have expired; or,
- The Company has transferred its rights to receive cash flows from the asset or has assumed an obligation to pay the received cash flows in full without material delay to a third party under a 'pass-through' arrangement-and either (a) the Company has transferred substantially all the risks and rewards of the asset, or (b) the Company has neither transferred nor retained substantially all the risks and rewards of the asset, but has transferred control of the asset.



When the Company has transferred its rights to receive cash flows from an asset or has entered into a passthrough arrangement, it evaluates if, and to what extent, it has retained the risks and rewards of ownership. When it has neither transferred nor retained substantially all of the risks and rewards of the asset, nor transferred control of the asset, the Company continues to recognize the transferred asset to the extent of its continuing involvement. In that case, the Company also recognizes an associated liability. The transferred asset and the associated liability are measured on a basis that reflects the rights and obligations that the Company has retained.

Continuing involvement that takes the form of a guarantee over the transferred asset is measured at the lower of the original carrying amount of the asset and the maximum amount of consideration that the Company could be required to repay.

Impairment of financial assets

The Company recognizes an allowance for expected credit losses (ECLs) for all debt instruments not held at fair value through profit or loss. ECLs are based on the difference between the contractual cash flows due in accordance with the contract and all the cash flows that the Company expects to receive, discounted at an approximation of the original effective interest rate. The expected cash flows will include cash flows from the sale of collateral held or other credit enhancements that are integral to the contractual terms.

ECLs are recognized in two stages. For credit exposures for which there has not been a significant increase in credit risk since initial recognition, ECLs are provided for credit losses that result from default events that are possible within the next 12-months (a 12-month ECL). For those credit exposures for which there has been a significant increase in credit risk since initial recognition, a loss allowance is required for credit losses expected over the remaining life of the exposure, irrespective of the timing of the default (a lifetime ECL).

For trade receivables and rentals the Company applies a simplified approach in calculating ECLs. Therefore, the Company does not track changes in credit risk, but instead recognizes a loss allowance based on lifetime ECLs at each reporting date. The Company has established a provision matrix that is based on its historical credit loss experience, adjusted for forward-looking factors specific to the debtors and the economic environment.

The Company considers a financial asset in default when contractual payments are 90 days past due. However, in certain cases, the Company may also consider a financial asset to be in default when internal or external information indicates that the Company is unlikely to receive the outstanding contractual amounts in full before taking into account any credit enhancements held by the Company. A financial asset is written off when there is no reasonable expectation of recovering the contractual cash flows.

Significant increase in credit risk

In assessing whether the credit risk on a financial instrument has increased significantly since initial recognition, the Company compares the risk of a default occurring on the financial instrument as at the reporting date with the risk of a default occurring on the financial instrument as at the date of initial recognition. In making this assessment, the Company considers both quantitative and qualitative information that is reasonable and supportable, including historical experience and forward looking information that is available without undue cost or effort.



Irrespective of the outcome of the above assessment, the Company presumes that the credit risk on a financial asset has increased significantly since initial recognition when contractual payments are more than 30 days past due, unless the Company has reasonable and supportable information that demonstrates otherwise.

Despite the foregoing, the Company assumes that the credit risk on a financial instrument has not increased significantly since initial recognition if the financial instrument is determined to have low credit risk at the reporting date. A financial instrument is determined to have low credit risk if i) the financial instrument has a low risk of default, ii) the borrower has a strong capacity to meet its contractual cash flow obligations in the near term and iii) adverse changes in economic and business conditions in the longer term may, but will not necessarily, reduce the ability of the borrower to fulfill its contractual cash flow obligations. The Company considers a financial asset to have low credit risk when it has an internal or external credit rating of "investment grade" as per globally understood definition.

Definition of default

The Company considers that default has occurred when a financial asset is more than 90 days past due and when an internally developed information indicate that the debtor is unlikely to pay the Company in full unless the Company has reasonable and supportable information to demonstrate that a more lagging default criterion is more appropriate.

Write-off policy

The Company writes off a financial asset when there is information indicating that the counterparty is in severe financial difficulty and there is no realistic prospect of recovery, e.g. when the counterparty has been placed under liquidation or has entered into bankruptcy proceedings, or in the case of trade receivables, when the amounts are over two years past due, whichever occurs sooner. Financial assets written off may still be subject to enforcement activities under the Company's recovery procedures, taking into account legal advice where appropriate. Any recoveries made are recognized in profit or loss.

Measurement and recognition of expected credit losses

The measurement of expected credit losses is a function of the probability of default, loss given default (i.e. the magnitude of the loss if there is a default) and the exposure at default. The assessment of the probability of default and loss given default is based on historical data adjusted by forward-looking information as described above. As for the exposure at default, for financial assets, this is represented by the assets' gross carrying amount at the reporting date.

For financial assets, the expected credit loss is estimated as the difference between all contractual cash flows that are due to the Company in accordance with the contract and all the cash flows that the Company expects to receive, discounted at the original effective interest rate. For a lease receivable, the cash flows used for determining the expected credit losses is consistent with the cash flows used in measuring the lease receivable in accordance with PFRS 16, *Leases*.

If the Company has measured the loss allowance for a financial instrument at an amount equal to lifetime ECL in the previous reporting period, but determines at the current reporting date that the conditions for lifetime ECL are no longer met, the Company measures the loss allowance at an amount equal to 12-month ECL at the current reporting date.



The Company recognizes an impairment gain or loss in profit or loss for all financial instruments with a corresponding adjustment to their carrying amount through a loss allowance account.

Financial liabilities

Initial recognition and measurement

Financial liabilities are classified, at initial recognition, as financial liabilities at fair value through profit or loss, loans and borrowing, payables, or as derivatives designated as hedging instruments in an effective hedge, as appropriate.

All financial liabilities are recognized initially at fair value and, in the case of loans and borrowings and payables, net of directly attributable transaction costs.

The Company's financial liabilities include trade and other payables (excluding statutory payables), loans payable, lease liabilities and other noncurrent liabilities.

Subsequent measurement

The measurement of financial liabilities depends on their classification, as described below:

Financial liabilities at fair value through profit or loss

Financial liabilities at fair value through profit or loss include financial liabilities held for trading and financial liabilities designated upon initial recognition as at fair value through profit or loss only if the criteria in PFRS 9 are satisfied.

Financial liabilities are classified as held for trading if they are incurred for the purpose of repurchasing in the near term. This category also includes derivative financial instruments entered into by the Company that are not designated as hedging instruments in hedge relationships as defined by PFRS 9. Separated embedded derivatives are also classified as held for trading unless they are designated as effective hedging instruments.

Gains or losses on liabilities held for trading are recognized in the profit or loss. Financial liabilities designated upon initial recognition at fair value through profit or loss are designated at the initial date of recognition, and only if the criteria in PFRS 9 are satisfied. The Company has not designated any financial liability at FVPL.

Financial liabilities at amortized cost

This is the category most relevant to the Company. After initial recognition, interest-bearing loans and borrowings are subsequently measured at amortized cost using the effective interest rates (EIR) method. Gains and losses are recognized in the profit or loss when the liabilities are derecognized as well as through the EIR amortization process.

Amortized cost is calculated by taking into account any discount or premium on acquisition and fees or costs that are an integral part of the EIR. The EIR amortization is included as finance costs in the profit or loss. This category generally applies to trade and other payables (excluding statutory payables), loans payable, lease liabilities and other noncurrent liabilities.

Derecognition

A financial liability is derecognized when the obligation under the liability is discharged, cancelled or has expired. When an existing financial liability is replaced by another from the same lender on

substantially different terms, or the terms of an existing liability are substantially modified, such an exchange or modification is treated as a derecognition of the original liability and the recognition of a new liability, and the difference in the respective carrying amount is recognized in profit or loss.

Fair Value Measurement

Fair value is the price that would be received to sell an asset or paid to transfer a liability in an orderly transaction between market participants at the measurement date. The fair value measurement is based on the presumption that the transaction to sell the asset or transfer the liability takes place either:

- In the principal market for the asset or liability, or
- In the absence of a principal market, in the most advantageous market for the asset or liability

The principal or the most advantageous market must be accessible to the Company.

The fair value of an asset or a liability is measured using the assumptions that market participants would use when pricing the asset or liability, assuming that market participants act in their economic best interest.

For the purpose of fair value disclosures, the Company has determined classes of assets and liabilities on the basis of the nature, characteristics and risks of the asset or liability and the level of the fair value hierarchy as disclosed in Note 27.

Offsetting of Financial Assets and Financial Liabilities

Financial assets and financial liabilities are offset and the net amount reported in the statement of financial position if, and only if, there is a currently enforceable legal right to offset the recognized amounts and there is an intention to settle on a net basis, or to realize the asset and settle the liability simultaneously. The Company assesses that it has a currently enforceable right of offset if the right is not contingent on a future event, and is legally enforceable in the normal course of business, event of default, and event of insolvency or bankruptcy of the Company and all of the counterparties.

Merchandise Inventories

Merchandise inventories are stated at the lower of cost and net realizable value (NRV). Cost which includes all cost directly attributable to acquisition such as purchase price and transport cost is determined using the weighted average cost (WAC) method. NRV is the estimated selling price in the ordinary course of business, less estimated costs necessary to make the sale. The Company provides for estimated inventory losses based on the Company's experience. The provision is adjusted periodically to reflect the actual physical inventory count results.

Other Assets

Deposits

Deposits include payments to lessors for rental, payments to utility companies for meter deposits which will be offset against the Company's outstanding balance at the end of the contract term. This also include deposits for future land acquisition for the acquisition of certain land. The Deed of Absolute Sale (DOAS) for the property will be executed upon fulfillment by both parties of certain undertakings and conditions. This is expected to be transferred to "Property and equipment" within

one year upon fulfillment of the conditions. These are recognized at the actual payments at transaction date.

Prepayments

Prepayments include advance payments for insurance and rentals which are amortized or consumed within the entity's normal operating cycle.

Supplies

Supplies pertain to office and store supplies purchased by the Company for general and administrative purposes. These are recorded at cost and taken to profit and loss upon issuance.

Advances to Suppliers

Advances to suppliers are down payments to the Company's suppliers for the acquisition of supplies, merchandise inventories, property and equipment and other services. These are recognized based on the amount paid at the transaction date and are applied when the goods are received or services are rendered.

Value-Added Tax (VAT)

Revenues, expenses, and assets are recognized net of the amount of VAT, if applicable.

When VAT from sales of goods and/or services (output VAT) exceeds VAT passed on from purchases of goods or services (input VAT), the excess is recognized as payable in the statement of financial position. When VAT passed on from purchases of goods or services (input VAT) exceeds VAT from sales of goods and/or services (output VAT), the excess is recognized as an asset in the statement of financial position to the extent of the recoverable amount.

Deferred Input VAT

Deferred input VAT represents input VAT on purchase of capital goods exceeding one million pesos. The related input VAT is recognized over five years or the useful life of the capital goods, whichever is shorter.

Property and Equipment

Items of property and equipment are carried at cost less accumulated depreciation, amortization and any impairment in value.

The initial cost of property and equipment comprises its purchase price, including import duties, taxes and any directly attributable costs of bringing the property and equipment to its working condition and location for its intended use, including borrowing cost. Expenditures incurred after the property and equipment have been placed into operation, such as repairs and maintenance costs, are normally recognized in profit or loss in the period in which they are incurred. The cost of an item of property and equipment include costs incurred relating to leases of assets that are used to construct an item of property and equipment, such as depreciation of right-of-use assets. In situations where it can be clearly demonstrated that the expenditures would result in an increase in future economic benefits expected to be obtained from the use of an item of property and equipment beyond its originally assessed standard of performance, the expenditures are capitalized as additional cost of such property and equipment.



Construction-in-progress are carried at cost (including borrowing cost) and transferred to the related property and equipment account when the construction and related activities to prepare the property for its intended use are complete, and the property is ready for occupation.

When assets are sold or retired, the cost and related accumulated depreciation or amortization and accumulated impairment in value are removed from the accounts and any resulting gain or loss is reflected in profit or loss.

Depreciation and amortization is calculated on a straight-line method over the estimated useful lives (EUL) of the property and equipment, except for leasehold improvements, which are amortized over the term of the lease or the EUL of the improvements, whichever is shorter.

| | Years |
|----------------------------|----------------------------|
| Machinery and equipment | 10 to 15 |
| Store and office equipment | 3 to 10 |
| Computer equipment | 3 to 5 |
| Transportation equipment | 3 to 10 |
| Leasehold improvements | 3 to 25 or the lease term, |
| | whichever is shorter |

Depreciation and amortization of an item of property and equipment begins when it becomes available for use, i.e., when it is in the location and condition necessary for it to be capable of operating in the manner intended by management.

An item of property and equipment is derecognized upon disposal or when no future economic benefits are expected from its use or disposal. Any gain or loss arising on derecognition of the asset (calculated as the difference between the net disposal proceeds and the carrying amount of the asset) is included in profit or loss in the year the asset is derecognized.

The assets' useful lives and methods of depreciation and amortization are reviewed and adjusted, if appropriate, at each reporting date.

Fully depreciated property and equipment are retained in the accounts while still in use although no further depreciation is credited or charged.

Borrowing Costs

Borrowing costs are directly attributable to the acquisition or construction of an asset that necessarily takes a substantial period of time to get ready for its intended use or sale are capitalized as part of the cost of the respective assets (included in "property and equipment" account in the statement of financial position). All other borrowing costs are expensed in the period in which they occur. Borrowing costs consist of interest expense from lease liabilities.

Company as Lessee

Right-of-use assets

The Company recognizes right-of-use assets at the commencement date of the lease (i.e., the date the underlying asset is available for use). Right-of-use assets are measured at cost, less any accumulated depreciation and impairment losses. The cost of right-of-use assets includes the amount of lease liabilities recognized, initial direct costs incurred, and lease payments made at or before the commencement date less any lease incentives received and estimate of costs to be



incurred by the lessee in dismantling and removing the underlying asset, restoring the site on which it is located or restoring the underlying asset to the condition required by the terms and conditions of the lease, unless those costs are incurred to produce inventories. Unless the Company is reasonably certain to obtain ownership of the leased asset at the end of the lease term, the recognized right-of-use assets are depreciated on a straight-line basis over the shorter of its estimated useful life and the lease term as follow.

| | Years |
|----------|---------|
| Land | 4 to 41 |
| Building | 2 to 27 |

Carrying amount of right-of-use assets are adjusted for any remeasurement of lease liabilities. It is decreased to reflect the partial or full termination of the lease for lease modifications that decrease the scope of the lease. The Company recognizes in profit or loss any gain or loss relating to the partial or full termination of the lease. For all other lease modifications, the Company makes a corresponding adjustment to the right-of-use asset.

Right-of-use assets are subject to impairment. Refer to the accounting policies in section impairment of non-financial assets.

Lease liabilities

At the commencement date of the lease, the Company recognizes lease liabilities measured at the present value of lease payments to be made over the lease term. The lease payments include fixed payments (including in substance fixed payments) less any lease incentives receivable, variable lease payments that depend on an index or a rate, and amounts expected to be paid under residual value guarantees. The lease payments also include the exercise price of a purchase option reasonably certain to be exercised by the Company and payments of penalties for terminating a lease, if the lease term reflects the Company exercising the option to terminate. The variable lease payments that do not depend on an index or a rate are recognized as expense in the period on which the event or condition that triggers the payment occurs.

In calculating the present value of lease payments, the Company uses the incremental borrowing rate at the lease commencement date if the interest rate implicit in the lease is not readily determinable. After the commencement date, the amount of lease liabilities is increased to reflect the accretion of interest and reduced for the lease payments made. In addition, the carrying amount of lease liabilities is remeasured if there is a modification, a change in the lease term, a change in the in-substance fixed lease payments (e.g., changes to future payments resulting from a change in an index or rate used to determine such lease payments) or a change in the assessment to purchase the underlying asset. PFRS 16 requires certain adjustments to be expensed, while others are added to the cost of the related right-of-use asset.

Short-term leases and leases of low-value assets

The Company applies the short-term lease recognition exemption to its short-term leases of machinery and equipment (i.e., those leases that have a lease term of 12 months or less from the commencement date and do not contain a purchase option). It also applies the leases of low-value assets recognition exemption to leases of office equipment that are considered of low value (i.e., below ₱250,000). Lease payments on short-term leases and leases of low-value assets are recognized as expense on a straight-line basis over the lease term.



Rent concession

The Company recognizes rent concessions arising as a direct consequence of the COVID-19 pandemic as variable lease payments, particularly as a deduction from depreciation of right-of-use assets having met all the following criteria of amendments to PFRS 16, COVID-19 related Rent Concessions:

- The rent concession is a direct consequence of COVID-19;
- The change in lease payments results in a revised lease consideration that is substantially the same as, or less than, the lease consideration immediately preceding the change;
- Any reduction in lease payments affects only payments originally due on or before June 30, 2022; and
- There is no substantive change to other terms and conditions of the lease.

Company as Lessor

Leases in which the Company does not transfer substantially all the risks and rewards incidental to ownership of an asset are classified as operating leases. Rental income arising is accounted for on a straight-line basis over the lease terms and is included in revenue in the statement of comprehensive income due to its operating nature. Initial direct costs incurred in negotiating and arranging an operating lease are added to the carrying amount of the leased asset and recognized over the lease term on the same basis as rental income. Contingent rents are recognized as revenue in the period in which they are earned.

<u>Impairment of Nonfinancial Assets</u>

The Company assesses at each reporting date whether there is an indication that other current assets (excluding security deposits), property and equipment, right-of-use assets and other noncurrent assets (excluding security deposits -noncurrent) may be impaired. If any such indication exists, or when annual impairment testing for an asset is required, the Company makes an estimate of the asset's recoverable amount. An asset's recoverable amount is the higher of an asset's or cash-generating unit's (CGU) fair value less costs to sell and its value-in-use and is determined for an individual asset, unless the asset does not generate cash inflows that are largely independent of those from other assets or groups of assets.

Where the carrying amount of an asset exceeds its recoverable amount, the asset is considered impaired and is written down to its recoverable amount. In assessing value-in-use, the estimated future cash flows are discounted to their present value using a pre-tax discount rate that reflects current market assessments of the time value of money and the risks specific to the asset. Impairment losses of continuing operations are recognized in profit or loss in those expense categories consistent with the function of the impaired asset.

An assessment is made at each reporting date as to whether there is any indication that previously recognized impairment losses may no longer exist or may have decreased. If such indication exists, the recoverable amount is estimated. A previously recognized impairment loss is reversed only if there has been a change in the estimates used to determine the asset's recoverable amount since the last impairment loss was recognized. If that is the case the carrying amount of the asset is increased to its recoverable amount. That increased amount cannot exceed the carrying amount that would have been determined, net of depreciation, had no impairment loss been recognized for the asset in prior years. Such reversal is recognized in profit or loss, unless the asset is carried at a revalued amount, in which case the reversal is treated as a revaluation increase. After such a



reversal, the depreciation charge is adjusted in future periods to allocate the asset's revised carrying amount less any residual value on a systematic basis over its remaining useful life.

Retirement Benefit Obligation

The Company has an unfunded, non-contributory defined benefit retirement plan covering substantially all of its employees. The Company's pension liability is the aggregate of the present value of the defined benefit obligation at the end of the reporting period.

The cost of providing benefits under the defined benefit plans is actuarially determined using the projected unit credit method.

Pension cost comprises the following:

- service cost;
- interest on the pension liability; and
- remeasurements of pension liability.

Service costs which include current service costs, past service cost and gains and losses on non-routine settlements are recognized in expense in profit or loss. Past service costs are recognized when plan amendment or curtailment occurs. These amounts are calculated annually by independent qualified actuaries.

Interest on the Company's pension liability is the change during the period in the pension liability that arises from the passage of time which is determined by applying the discount rate based on government bonds to the pension liability. Interest on the Company's pension liability is recognized as expense in profit or loss.

Remeasurements comprising actuarial gains and losses are recognized immediately in other comprehensive income in the period in which they arise. Remeasurements are not reclassified to profit or loss in subsequent periods.

<u>Equity</u>

Capital Stock and Additional paid-in capital

The Company has issued capital stock that is classified as equity. Incremental costs directly attributable to the issuance of new capital stock are shown in equity as a deduction from the proceeds.

Amount of contribution in excess of par value is accounted for as an additional paid-in capital.

Treasury shares

Own equity instruments which are reacquired (treasury shares) are recognized at cost and deducted from equity. No gain or loss is recognized in profit or loss on the purchase, sale, issue or cancellation of the Company's own equity instruments. Any difference between the carrying amount and the consideration, if reissued, is recognized in additional paid-in capital. Voting rights related to treasury shares are nullified for the Company and no dividends are allocated to them respectively. When the shares are retired, the capital stock account is reduced by its par value and the excess of cost over par value upon retirement is debited to additional paid-in capital to the



extent of the specific or average additional paid-in capital when the shares were issued and to retained earnings for the remaining balance.

The retained earnings is restricted to payments of dividends to the extent of the cost of treasury shares.

Retained Earnings

The amount included in retained earnings includes accumulated profit (loss) less dividends. Dividends are recognized as a liability and deducted from equity when they are approved by the Company's BOD. Interim dividends, if any, are deducted from equity when they are paid. Dividends for the year that are approved after the reporting date are dealt with as an event after the reporting date.

Retained earnings may also include effect of changes in accounting policy as may be required by the standard's transitional provisions. Retained earnings may be appropriated for any investments and funding of certain reserve accounts to be established pursuant to the requirements of the lenders in accordance with the agreement. When appropriation is no longer needed, it is reversed.

Revenue from Contracts with Customers

The Company recognized revenue from sale of goods to retail customers, including the related loyalty program. Sale of goods includes food, beverage, grocery items, fashion items (e.g. shoes, bags, clothing, cosmetics), household items, home improvement products, consumer electronics and appliances, toys, and prescription and over-the-counter pharmaceutical products.

Revenue is measured based on the consideration specified in a contract with a customer and excludes amounts collected on behalf of third parties. The Company recognizes revenue when it transfers control of a product or service to a customer.

Sale of goods

The Company sells goods directly to customers through its own stores.

For sale of goods through stores, revenue is recognized when the control of the goods has transferred to the customer, being at the point the customer purchases the goods at the store. Payment of the transaction price is due immediately at the point the customer purchases the goods.

Sale of loyalty points, gift checks and stored value cards.

The Company operates a loyalty program where retail customers accumulate points for purchases made at the Company's stores that can be redeemed against any future purchases at any of the Company's stores, subject to a minimum number of points obtained. The Company also sells gift checks and stored value cards which can be used to redeem goods.

The Company allocates the consideration received to loyalty points, gift checks and stored value cards. This allocation is based on the relative stand-alone selling prices. The stand-alone selling price is estimated based on the equivalent value given when the points are redeemed by the customer and the likelihood of redemption, as evidenced by the Company's historical experience. The amount allocated to these items is deferred and is recognized as revenue when redeemed or the likelihood of the customer redeeming becomes remote. The deferred revenue is included in contract liabilities.



Contract Balances

Receivables

A receivable represents the Company's right to an amount of consideration that is unconditional (i.e., only the passage of time is required before payment of the consideration is due).

Contract liabilities

A contract liability is the obligation to transfer goods or services to a customer for which the Company has received consideration (or an amount of consideration is due) from the customer. If a customer pays consideration before the Company transfers goods or services to the customer, a contract liability is recognized when the payment is made or the payment is due (whichever is earlier). Contract liabilities are recognized as revenue when the Company performs under the contract.

Rental

Rental income is recognized in profit or loss on a straight-line basis over the lease term or based on the terms of the lease as applicable.

Interest Income

Interest income pertains to income recognized as the interest accrues using the effective interest method.

Other Income

Other operating income pertains to scrap sales from items such as non-reusable cartons, sacks, containers and other items from the Company's stores, insurance recovery and other miscellaneous income. Other income is recognized upon completion of the earning process and the collectability of the amount is reasonably assured.

Expenses

Expenses are decreases in economic benefits during the accounting period in the form of outflows or decreases of assets or incurrence of liabilities that result in decreases in equity, other than those relating to distributions to equity participants. Expenses are generally recognized when the service is used or the expenses incurred.

Cost of Sales

Cost of sales consists of inventory costs related to goods which the Company has sold. Inventory costs include all costs of purchase, costs of conversion and other costs incurred, net of all related discounts, in bringing the inventories to their present location and condition.

Operating Expenses

Operating expenses constitute costs of administering the business and selling and marketing expenses associated with the development and execution of marketing promotion activities. These are recognized as expenses when it is probable that a decrease in future economic benefit related to a decrease in an asset or an increase in a liability has occurred and the decrease in economic benefits can be measured reliably.

Income Taxes

Current Income Tax

Current income tax assets and current income tax liabilities for the current and prior periods are measured at the amount expected to be recovered from or paid to the taxation authorities. The tax rates and tax laws used to compute the amount are those that have been enacted or substantively enacted as of the reporting date.

Deferred Tax

Deferred tax is provided, using the liability method, on all temporary differences at the reporting date between the tax bases of assets and liabilities and their carrying amount for financial reporting purpose. Deferred tax assets are recognized for all deductible temporary differences, carryforward benefits of the excess of minimum corporate income tax (MCIT) over the regular corporate income tax (RCIT) and unused tax losses from net operating loss carryover (NOLCO), to the extent that it is probable that sufficient future taxable profits will be available against which the deductible temporary differences and the carry-forward benefits of excess MCIT and NOLCO can be utilized.

The carrying amount of deferred tax assets are reviewed at each reporting date and reduced to the extent that it is no longer probable that sufficient future taxable profits will be available to allow all or part of the deferred tax assets to be utilized before their reversal or expiration. Unrecognized deferred tax assets are reassessed at each reporting date and are recognized to the extent that it has become probable that sufficient future taxable profits will allow the deferred tax assets to be recovered.

Deferred tax assets and deferred tax liabilities are measured at the tax rates that are expected to apply in the period when the asset is realized or the liability is settled, based on tax rates and tax laws that have been enacted or substantively enacted at the reporting date.

Deferred tax assets and deferred tax liabilities are offset if a legally enforceable right exists to offset current tax assets against current tax liabilities and the deferred taxes relate to the same taxable entity and the same taxation authority.

Segment Reporting

The Company's store operations is its only income generating activity and such is the measure used by the chief operating decision maker (CODM) in allocating resources. Information on reporting segment is represented in Note 26 to the financial statements.

Earnings Per Share (EPS)

Basic EPS is computed by dividing net income of the Company by the weighted average number of common shares issued and outstanding during the year.

Diluted EPS amounts are calculated by dividing the net income attributable to the Company (after deducting interest on the convertible preferred shares, if any) by the weighted average number of ordinary shares outstanding during the year plus the weighted average number of ordinary shares that would be issued on the conversion of all the dilutive potential ordinary shares into ordinary shares.



The weighted average number of common shares used in the calculation of the basic/diluted EPS is determined on the basis of the weighted average number of shares of the Company during the year.

Foreign Currency Transactions

Transactions in foreign currencies are recorded using the exchange rate at the date of the transaction. Monetary assets and liabilities denominated in foreign currencies are translated to the functional currency using the closing rate of exchange prevailing at the reporting date. Foreign exchange differences between rate at transaction date and rate at settlement date or reporting date are credited to or charged against current operations. Nonmonetary items that are denominated in foreign currency are translated using the exchange rates as at the dates of the initial transactions.

Contingencies

Contingent liabilities are not recognized in the financial statements but are disclosed unless the possibility of an outflow of resources embodying economic benefits is remote. Contingent assets are not recognized in the financial statements but disclosed in the notes to financial statements when an inflow of economic benefits is probable. Contingent assets are assessed continually to ensure that developments are appropriately reflected in the financial statements. If it has become virtually certain that an inflow of economic benefits will arise, the asset and the related income are recognized in the financial statements.

Events after the Reporting Date

Events after the reporting date that provide additional information about the Company's position at the reporting date (adjusting events) are reflected in the financial statements. Events after the reporting date that are not adjusting events are disclosed when material.

3. Significant Accounting Judgments, Estimates and Assumptions

The preparation of the financial statements in accordance with PFRS requires the Company to exercise judgment, make accounting estimates and use assumptions that affect the reported amounts of assets, liabilities, income and expenses and disclosure of contingent assets and contingent liabilities. Future events may occur which will cause the assumptions used in arriving at the accounting estimates to change.

The effects of any change in accounting estimates are reflected in the Company's financial statements as they become reasonably determinable. Accounting assumptions, estimates and judgments are continually evaluated and are based on historical experience and other factors, including expectations of future events that are believed to be reasonable under the circumstances.

Judgments

In the process of applying the Company's accounting policies, management has made the following judgments, apart from those involving estimations, which has the most significant effects on the amounts recognized in the financial statements:



Determination of lease term of contracts with renewal and termination options - Company as a lessee

The Company determines the lease term as the non-cancellable term of the lease, together with any periods covered by an option to extend the lease if it is reasonably certain to be exercised.

The Company has several lease contracts that include extension and termination options. The Company applies judgment in evaluating whether it is reasonably certain whether or not to exercise the option to renew or terminate the lease. That is, it considers all relevant factors that create an economic incentive for it to exercise either the renewal or termination. After the commencement date, the Company reassesses the lease term if there is a significant event or change in circumstances that is within its control and affects its ability to exercise or not to exercise the option to renew or to terminate (e.g., construction of significant leasehold improvements or significant customization to the leased asset).

The Company included the renewal period as part of the lease term for some leases of land and building with shorter non-cancellable period. It is probable that the Company will exercise its option to renew for these leases because there will be a significant negative effect on production if a replacement asset is not readily available.

Determining whether the loyalty points, gift checks and stored value cards provide material rights to customers

The Company has a loyalty points program which allows customers to accumulate points that can be redeemed for future purchases at any of the Company's stores, subject to a minimum number of points obtained. The loyalty points give rise to a separate performance obligation as the Company assessed that they provide a material right to the customer. Transaction price is allocated to these items issued to customers based on relative stand-alone selling price and recognized as a contract liability until these are redeemed. Revenue is recognized upon redemption of products by the customer. The Company also has gift checks and stored value cards which can be redeemed for future purchases at any of the Company's stores.

Contingencies

The Company in the ordinary course of business is a party to various legal proceedings and is subject to certain claims and exposures. The assessment of the probability of the outcome of these claims and exposures has been developed in consultation with the Company's counsels and is based upon an analysis of potential results. The Company's management and counsels believe that the eventual liabilities under these lawsuits, claims or exposures, if any, will not have a material effect on its financial statements.

Accordingly, no provision for probable losses was recognized by the Company in 2022 and 2021.

Estimates and Assumptions

The key assumptions concerning the future and other key sources of estimation uncertainties at the reporting date that have a significant risk of causing a material adjustment to the carrying amounts of assets and liabilities within the next financial year are as follows:

Assessing NRV of Inventories

NRV of inventories are assessed regularly based on the prevailing selling prices of inventories less the estimated cost necessary to sell. Increase in the NRV will increase the carrying amount of



inventories but only to the extent of their original acquisition costs. In the event that NRV is lower than cost, the decline is recognized as an expense.

The Company recognized provision for shrinkage and decline in inventory values amounting to ₱35.17 million and ₱20.08 million in 2022 and 2021, respectively. Allowance for shrinkage and decline in inventory values amounted to₱100.71 million and ₱65.54 million as of December 31, 2022 and 2021, respectively (see Note 7). Merchandise inventories amounted to ₱5,495.33 million and ₱4,163.04 million as of December 31, 2022 and 2021, respectively (see Note 7).

Provision for expected credit losses of trade receivables, rentals and security deposits

The Company uses a provision matrix to calculate ECLs for trade receivables, rentals and security deposits. The provision rates are based on days past due for groupings of customer segment that have similar loss patterns (i.e., customer type and guarantor).

The provision matrix is initially based on the Company's historical observed default rates. The Company will calibrate the matrix to adjust the historical credit loss experience with forward-looking information including COVID-19 impact. At every reporting date, the historical observed default rates are updated and changes in the forward-looking estimates are analyzed.

The assessment of the correlation between historical observed default rates, forecast economic conditions and ECLs is a significant estimate. The amount of ECLs is sensitive to changes in circumstances and of forecast economic conditions. The Company's historical credit loss experience and forecast of economic conditions may also not be representative of customer's actual default in the future.

The Company has considered impact of COVID-19 pandemic and revised its assumptions in determining variables and loss rates in the computation of ECL. The changes in the gross carrying amount of receivables from the Company's sales during the year and impact of COVID-19 pandemic did not materially affect the allowance for ECLs.

The Company recognized provision for expected credit losses of receivables amounting to ₱5.27 million and ₱7.38 million in 2022 and 2021, respectively. Allowance for expected credit losses of receivables amounted to₱38.93 million and ₱35.61 million as of December 31, 2022 and 2021, respectively. The carrying amount of receivables, net of valuation allowance, amounted to ₱954.82 million and ₱669.94 million as of December 31, 2022 and 2021, respectively (see Note 6).

Allowance for impairment losses on security deposit amounted to ₱2.55 million and ₱6.22 million as of December 31, 2022 and 2021, respectively. The carrying amount of security deposit, net of impairment losses, amounted to ₱217.83 million and ₱218.22 million as of December 31, 2022 and 2021, respectively (see Notes 8 and 10).

Evaluation of Impairment of Nonfinancial Assets

The Company reviews other current assets (excluding security deposits), property and equipment, right-of-use assets and other noncurrent assets (excluding security deposits - noncurrent) with definite lives for impairment of value.



The impairment evaluation for nonfinancial assets includes considering certain indications of impairment such as significant changes in asset usage, significant decline in asset's market value, obsolescence, or physical damage of an asset, significant underperformance relative to expected historical or projected operating results and significant negative industry or economic trends.

The Company permanently closed two of its stores in 2020 and decided to reduce lease spaces in certain stores in 2021 and 2022. The company has also approved the permanent closure of two of its stores in 2023. These events and conditions are impairment indicators requiring the assessment of the recoverable amount of the 'property and equipment' and 'right-of-use assets'.

The Company estimates the recoverable amount as the higher of the fair value less cost to sell and value in use. In determining the present value of estimated future cash flows expected to be generated from the continued use of the assets, the Company is required to make estimates and assumptions that may affect the above-mentioned nonfinancial assets. For property and equipment and right-of-use assets, this requires an estimation of the recoverable amount which is the fair value less costs to sell or value-in-use of the CGU to which the property and equipment and right-of-use assets pertains to. Estimating a value-in-use amount requires management to make an estimate of the expected future cash flows for the cash generating unit and also to choose a suitable discount rate in order to calculate the present value of cash flows.

The significant assumptions used in the valuation are discount rates of 9.6%-12.4% and 9.7%–10.5% in 2022 and 2021, respectively, with an average growth rate of 3%. In 2021, the Company also considered in its assumptions the impact of COVID-19 on sales and the updated costs structure based on changes implemented during the year.

As of December 31, 2022 and 2021, the carrying value of the Company's nonfinancial assets are, as follows:

| | 2022 | 2021 |
|---|-----------------|-----------------------------|
| Other current assets* (see Note 8) | ₽508,075,181 | ₽638,784,417 |
| Property and equipment (see Note 9) | 5,294,353,429 | 5,325,379,067 |
| Right-of-use assets (see Note 24) | 4,307,663,208 | 4,700,055,422 |
| Other noncurrent assets** (see Note 10) | 312,827,117 | 257,962,509 |
| | ₽10,422,918,935 | ₽10,922, 181,415 |

^{*}Excluding security deposits, net of allowance

In 2022, the Company recognized provision for impairment loss amounting to \$\mathbb{P}27.97\$ million pertaining to leasehold improvements and building machineries and equipment which may not be recoverable with the approved permanent closure of two non-performing stores in 2023 (see Notes 9 and 19).

In 2022 and 2021, the Company recognized a net provision for impairment loss amounting to nil and \$\mathbb{P}6.22\$ million, respectively, which pertains to estimated unrecoverable security deposits and long outstanding advances to nontrade suppliers (see Note 8 and 10).



^{**}Excluding security deposits, net of allowance and deposit to utility companies

Leases - Estimating the incremental borrowing rate

The Company cannot readily determine the interest rate implicit in the lease, therefore, it uses its incremental borrowing rate (IBR) to measure lease liabilities. The IBR is the rate of interest that the Company would have to pay to borrow over a similar term, and with a similar security, the funds necessary to obtain an asset of a similar value to the right-of-use asset in a similar economic environment. The IBR therefore reflects what the Company 'would have to pay', which requires estimation when no observable rates are available or when they need to be adjusted to reflect the terms and conditions of the lease. The Company estimates the IBR using observable inputs (such as market interest rates) when available and is required to make certain entity-specific estimates (such as the Company's stand-alone credit rating).

The Company's lease liabilities amounted to ₱5,262.95 million and ₱5,574.95 million as of December 31, 2022 and 2021, respectively (see Note 24).

Estimating Retirement Benefits Obligation

The determination of the Company's obligation and cost of pension is dependent on the selection of certain assumptions in calculating such amounts. Those assumptions are described in Note 21 of the financial statements and include, among others, discount rates and future salary increase rates.

Actual results that differ from the Company's assumptions are accumulated and amortized over future periods and therefore, generally affect the Company's recognized expenses and recorded obligation in such future periods. While management believes that its assumptions are reasonable and appropriate, significant differences in the actual experience or significant changes in the assumptions may materially affect the Company's retirement benefits obligation.

The Company's retirement benefits costs amounted to ₽67.80 million, ₽68.24 million and ₽88.38 million in 2022, 2021 and 2020, respectively. Retirement benefits obligation amounted to ₽470.42 million and ₽536.85 million as of December 31, 2022 and 2021, respectively (see Note 21).

4. Cash and Cash Equivalents

This account consists of:

| | 2022 | 2021 |
|------------------|----------------|----------------|
| Cash on hand | ₽209,836,470 | ₽135,648,257 |
| Cash in banks | 2,126,827,451 | 1,434,909,883 |
| Cash equivalents | 2,825,919,081 | 101,193,658 |
| | ₽5,162,583,002 | ₽1,671,751,798 |

Cash in banks earn interest at the respective bank deposit rates. Cash equivalents are made for varying periods of up to three months, depending on the immediate cash requirements of the Company, and earn annual interest at the respective short-term rates that range from 0.10%–4.50% in 2022, 0.10%–2.00% in 2021 and 0.10%–4.50% in 2020.

Interest income earned from cash and cash equivalents amounted to ₹40.13 million, ₹6.77 million and ₹14.96 million in 2022, 2021 and 2020, respectively (see Note 17).



5. **Short-term Investments**

This account pertains to money market placements made for varying periods of up to one year depending on the immediate cash requirement of the Company and earn annual interest at the respective short-term investment rates that range from 1.89% to 2.05%, 1.70% to 2.00%, and 2.0% to 5.25% in 2022, 2021 and 2020, respectively.

Short term investments as of December 31, 2022 and 2021 amounted to nil and ₱1,091.64 million, respectively.

Interest income earned from short-term investments amounted to ₱19.63 million, ₱21.43 million and ₱28.34 million in 2022, 2021 and 2020, respectively (see Note 17).

6. Receivables

This account consists of:

| | 2022 | 2021 |
|---|--------------|--------------|
| Trade | | |
| Third parties | ₽682,401,888 | ₽584,619,138 |
| Rentals | 81,238,183 | 39,095,564 |
| Nontrade | | |
| Related parties (see Note 22) | 120,897,945 | 21,346,974 |
| Receivable from insurance | 53,681,402 | _ |
| Receivable from SSS | 30,062,455 | 23,034,715 |
| Accrued interest receivable | 10,296,471 | 4,079,885 |
| Others | 15,173,408 | 33,373,205 |
| | 993,751,752 | 705,549,481 |
| Less allowance for expected credit losses | (38,926,995) | (35,606,019) |
| | ₽954,824,757 | ₽669,943,462 |

Trade receivables from third parties pertain to credit sales mainly from the Company's credit account holders and credit card companies. These are noninterest-bearing and are generally collectible within 30–90 days.

Rentals pertain to receivables from tenants that lease spaces in the Company's stores. These are noninterest-bearing and are collectible within 15 days.

As of December 31, 2022, the Company recognized receivable from insurance pertaining to Insurance claims for the damage in inventory and assets amounting to ₱45.44 million and business interruption claims amounting to ₱8.24 million (see Note 17). As of March 31, 2023, this is already fully collected.

Receivable from Social Security System (SSS) pertains to maternity loans proceeds and are collectible within one (1) year.



Others consist of advances to employees and construction cash bond for store fit-outs and are collectible within the year.

Movements in the allowance for expected credit losses for individually and collectively impaired trade and rentals from third parties follow:

Trade receivables

| | 2022 | 2021 | 2020 |
|------------------------------|-------------|-------------|---------------------|
| At January 1 | ₽25,606,019 | ₽21,595,332 | ₽11,612,412 |
| Add provisions (see Note 19) | 5,272,136 | 7,376,230 | 9,982,920 |
| Less write-off | (1,951,160) | (3,365,543) | _ |
| At December 31 | ₽28,926,995 | ₽25,606,019 | ₽ 21,595,332 |

Rentals

| <u>. </u> | 2022 | 2021 | 2020 |
|--|-------------|-------------|---------------------|
| At January 1 | ₽10,000,000 | ₽10,000,000 | ₽- |
| Add provisions (see Note 19) | _ | _ | 10,000,000 |
| At December 31 | ₽10,000,000 | ₽10,000,000 | ₽ 10,000,000 |

The Company has directly written off receivables which are deemed uncollectible amounting to ₽6.24 million, ₽16.07 million and ₽4.31 million in 2022, 2021 and 2020, respectively (see Note 19).

7. Merchandise Inventories

The rollforward analysis of this account follows:

| | 2022 | 2021 | 2020 |
|----------------------------------|------------------|------------------|------------------|
| Beginning inventory | ₽4,163,043,783 | ₽4,981,620,260 | ₽4,636,576,270 |
| Add purchases – net | 31,415,449,276 | 24,568,611,392 | 25,276,452,552 |
| Cost of goods available for sale | 35,578,493,059 | 29,550,231,652 | 29,913,028,822 |
| Less cost of merchandise sold | | | |
| (Note 18) | (29,982,451,133) | (25,287,751,375) | (24,885,943,294) |
| Less inventory loss due | | | |
| to typhoon Odette | | | |
| (see Note 17) | _ | (33,894,600) | _ |
| | 5,596,041,926 | 4,228,585,677 | 5,027,085,528 |
| Less allowance for shrinkage and | | | |
| decline in inventory values | | | |
| (see Note 3) | (100,709,146) | (65,541,894) | (45,465,268) |
| Ending inventory | ₽5,495,332,780 | ₽4,163,043,783 | ₽4,981,620,260 |
| | | | |

Net purchases include cost of inventory, freight charges, insurance and customs duties.

In December 2021, various stores in Visayas were hit by typhoon Odette. The cost of the damaged inventories amounted to ₱33.89 million (see Note 17).



The inventories carried at NRV, which is the lower of cost or NRV, amounted to ₱27.42 million and ₱41.33 million as of December 31, 2022 and 2021, respectively. The related costs of the inventories carried at NRV amounted to ₱82.17 million and ₱106.87 million as of December 31, 2022 and 2021, respectively.

The Company recognized provision for decline in inventory values and shrinkage amounting to ₱35.17 million, ₱20.08 million and ₱45.47 million in 2022, 2021 and 2020, respectively. These are lodged under "Others" in the Cost of Sales section in the statements of comprehensive income (see Note 18).

No inventories have been used or pledged as security for the Company's obligations in 2022 and 2021. The Company does not have any purchase commitments as of December 31, 2022 and 2021.

8. Other Current Assets

This account consists of:

| | 2022 | 2021 |
|---------------------------------|--------------|--------------|
| Input VAT - net | ₽187,983,257 | 172,979,561 |
| Security deposits - current | 124,847,427 | 69,694,588 |
| Prepayments | 121,028,920 | 127,432,839 |
| Advances to trade suppliers | | |
| Related parties (see Note 22) | 101,031,984 | ₽194,523,890 |
| Third parties | 6,296,916 | 5,128,128 |
| Supplies | 52,141,333 | 52,678,665 |
| Deferred input VAT - current | 39,634,557 | 61,011,134 |
| Prepaid income tax | - | 25,071,986 |
| | 632,964,394 | 708,520,791 |
| Allowance for impairment losses | (2,591,786) | (6,265,230) |
| | ₽630,372,608 | ₽702,255,561 |

Advances to suppliers pertain to down payments made to suppliers for purchases of merchandise inventories, supplies and other services.

Input VAT pertains to taxes imposed on purchase of goods and services. These are expected to be fully amortized within one year.

Prepayments consist of prepaid insurance and advance rental payments on short-term leases.

Security deposits - current pertains to leases with remaining lease period of one year or less from reporting period.

Supplies pertain to office and store supplies purchased by the Company for general and administrative purposes. These are recognized at cost.



Allowance for impairment losses pertains to estimated unrecoverable security deposits and longoutstanding advances to third party trade suppliers. Movements in the allowance for impairment loss for other current assets follow:

Security deposits

| | 2022 | 2021 | 2020 |
|---------------------------------|-------------|------------|------|
| At January 1 | ₽6,223,444 | ₽- | ₽- |
| Provision for impairment losses | | | |
| (see Note 19) | _ | 6,223,444 | _ |
| Reclassification (Note 10) | (3,673,444) | _ | _ |
| At December 31 | ₽2,550,000 | ₽6,223,444 | ₽- |

Advances to trade suppliers

| | 2022 | 2021 | 2020 |
|----------------|---------|---------|-------------|
| At January 1 | ₽41,786 | ₽41,786 | ₽5,984,803 |
| Write-off | _ | _ | (5,943,017) |
| At December 31 | ₽41,786 | ₽41,786 | ₽41,786 |

The Company has directly written off security deposits identified to be unrecoverable amounting to ₱11.55 million, ₱17.44 million and nil in 2022, 2021 and 2020 respectively. This is recognized under operating expenses in the statements of comprehensive income (see Note 19).



9. **Property and Equipment**

<u>2022</u>

| | | | | | | Building and | Construction- | |
|-------------------------------------|--------------|----------------|------------------|-----------------------|----------------|---------------------|---------------|----------------|
| | | Machinery and | Store and Office | Computer | Transportation | Leasehold | in-Progress | |
| | Land | Equipment | Equipment | Equipment | Equipment | Improvements | (Note 24) | Total |
| Cost: | | | | | | | | |
| At January 1 | ₽231,169,293 | ₽1,533,566,340 | ₽1,968,887,208 | ₽1,448,870,378 | ₽388,423,082 | ₽3,646,207,888 | ₽225,940,834 | ₽9,443,065,023 |
| Additions | 787,906 | 58,175,778 | 63,943,626 | 53,421,611 | _ | 69,225,845 | 409,417,954 | 654,972,720 |
| Retirements/Disposals | _ | (7,553,915) | (20,082,708) | (5,711,273) | (382,621,361) | (39,157,770) | - | (455,127,027) |
| Reclassifications | - | 77,628,765 | 36,821,829 | 931,650 | (5,801,721) | 226,915,836 | (336,496,359) | _ |
| At December 31 | 231,957,199 | 1,661,816,968 | 2,049,569,955 | 1,497,512,366 | _ | 3,903,191,799 | 298,862,429 | 9,642,910,716 |
| Less Accumulated Depreciation | | | | | | | | |
| and Amortization: | | | | | | | | |
| At January 1 | _ | 263,115,196 | 1,586,927,878 | 1,139,199,617 | 338,534,922 | 789,908,343 | _ | 4,117,685,956 |
| Depreciation and amortization | _ | 138,514,225 | 146,757,924 | 102,851,428 | 18,795,174 | 188,296,841 | _ | 595,215,592 |
| (see Notes 18 and 19) | | | | | | | | |
| Retirements/Disposals | _ | (7,488,403) | (19,549,491) | (5,704,442) | (354,037,498) | (5,534,748) | _ | (392,314,583) |
| Reclassifications | - | 3,285,804 | 953,012 | _ | (3,292,598) | (946,218) | - | _ |
| At December 31 | - | 397,426,822 | 1,715,089,323 | 1,236,346,603 | - | 971,724,218 | _ | 4,320,586,967 |
| Less: Allowance for impairment loss | | | | | | | | |
| Impairment Losses (see Note 19) | - | 3,594,748 | _ | _ | - | 24,375,573 | _ | 27,970,321 |
| Net Book Value | ₽231,957,199 | ₽1,260,795,398 | ₽334,480,632 | ₽261,165,763 | ₽- | ₽2,907,092,008 | ₽298,862,429 | ₽5,294,353,429 |



2021

| | | | | | | Building and | Construction- | |
|-------------------------------------|----------------|----------------|------------------|----------------|----------------|---------------------|-----------------|----------------|
| | | Machinery and | Store and Office | Computer | Transportation | Leasehold | in-Progress | |
| | Land | Equipment | Equipment | Equipment | Equipment | Improvements | (Note 24) | Total |
| Cost: | | | | | | | | |
| At January 1 | ₽45,000,000 | ₽989,153,965 | ₽1,978,811,171 | ₽1,345,720,931 | ₽386,280,889 | ₽2,171,123,080 | ₽1,722,787,774 | ₽8,638,877,810 |
| Additions | 186,169,293 | 359,275,201 | 74,187,455 | 52,869,786 | 3,350,625 | 26,040,851 | 280,694,574 | 982,587,785 |
| Retirements | _ | (35,327,454) | (122,617,669) | (18,628,345) | (1,208,432) | (618,672) | _ | (178,400,572) |
| Reclassifications | _ | 220,464,628 | 38,506,251 | 68,908,006 | _ | 1,449,662,629 | (1,777,541,514) | _ |
| At December 31 | 231,169,293 | 1,533,566,340 | 1,968,887,208 | 1,448,870,378 | 388,423,082 | 3,646,207,888 | 225,940,834 | 9,443,065,023 |
| Less Accumulated Depreciation | | | | | | | | |
| and Amortization: | | | | | | | | |
| At January 1 | _ | 168,343,540 | 1,529,542,223 | 1,036,785,450 | 288,913,552 | 627,128,055 | _ | 3,650,712,820 |
| Depreciation and amortization | - | 104,438,732 | 161,273,010 | 118,957,374 | 50,144,548 | 171,921,823 | - | 606,735,487 |
| (see Notes 18 and 19) | | | | | | | | |
| Retirements | _ | (15,392,063) | (105,413,548) | (16,543,207) | (523,178) | (1,890,355) | _ | (139,762,351) |
| Reclassifications | _ | 5,724,987 | 1,526,193 | _ | _ | (7,251,180) | _ | _ |
| At December 31 | - | 263,115,196 | 1,586,927,878 | 1,139,199,617 | 338,534,922 | 789,908,343 | - | 4,117,685,956 |
| Less: Allowance for impairment loss | | | | | | | | |
| At January 1 | - - | 18,119,395 | 13,807,376 | 1,569,386 | _ | - | _ | 33,496,157 |
| Write-off | - - | (18,119,395) | (13,807,376) | (1,569,386) | _ | - | _ | (33,496,157) |
| December 31 | _ | _ | _ | _ | _ | - | _ | |
| Net Book Value | ₽231,169,293 | ₽1,270,451,144 | ₽381,959,330 | ₽309,670,761 | ₽49,888,160 | ₽2,856,299,545 | ₽225,940,834 | ₽5,325,379,067 |

In 2022, the Company recognized provision for impairment loss for the immovable property and equipment of two stores approved to be closed in 2023 amounting to \$\mathbb{2}7.97\$ million under "Provision for impairment of nonfinancial assets" in the Operating Expenses section of the statement of comprehensive income (see Note 19).

In December 2021, various stores in Visayas were hit by typhoon Odette. The net book value of the damaged fixed assets amounted to ₹0.49 million. This was included under other income (charges) section of the statement of comprehensive income (see Note 17).



In September 2020, the Company closed two stores and derecognized the related leasehold improvements with a carrying value of \$\frac{2}{3}22.29\$ million. This was included under "Loss on stores closure - net" in the Operating Expenses section of the statements of comprehensive income (see Note 19). Additionally, the Company recognized provision for impairment loss for the remaining immovable property and equipment of the closed stores with a carrying amount of \$\frac{2}{3}3.50\$ million under "Provision for impairment of nonfinancial assets" in the Operating Expenses section of the statement of comprehensive income (see Note 19). In 2021, the Company completed the sale and disposal of the aforementioned immovable property and equipment and recognized an income of \$\frac{2}{6}6.33\$ million recognized in other income (charges) in the statement of comprehensive income. Consequently, the allowance for impairment loss recognized in 2020 was written-off in 2021.

In 2022, Company sold and retired property and equipment from various stores with carrying values of \$\frac{2}{3}4.72\$ million and recognized a gain on sale and retirement of \$\frac{2}{1}4.68\$ million. In 2021 and 2020, carrying values of retired property and equipment amounted to \$\frac{2}{4}.65\$ million and \$\frac{2}{4}.53\$ million, respectively. These were included under "Others" in the Other (Charges) Income section of the statements of comprehensive income (see Note 17). Construction-in-progress pertains to ongoing construction of building and leasehold improvement on stores, installation and related activities of certain leasehold improvements or other equipment necessary to prepare it for use. These are located in various locations and are transferred to the related property and equipment account once construction is completed and is ready for service.

Borrowing costs from loans payable capitalized to construction in progress amounted to \$\frac{2}{4}.32\$ million and \$\frac{2}{5}.02\$ million in 2022 and 2021, respectively (see Note 13).

There are no items of property and equipment that are pledged as security to liabilities as of December 31, 2022 and 2021.

The Company has contractual purchase commitments related to construction-in-progress amounting to ₹765.57 million and ₹289.82 million as of December 31, 2022 and 2021, respectively.



10. Other Noncurrent Assets

This account consists of:

| | 2022 | 2021 |
|--|----------------------|--------------|
| Deposits | ₽229,025,395 | ₽290,489,082 |
| Advances to nontrade suppliers | | |
| Third parties | 226,362,463 | 101,940,328 |
| Related parties (see Note 22) | 22,450,521 | 39,167,965 |
| Deferred input VAT | 34,916,989 | 82,226,233 |
| | 512,755,368 | 513,823,608 |
| Less allowance for impairment loss (see Note 19) | (12,445,692) | (8,772,248) |
| | ₱500,309,67 6 | ₽505,051,360 |

Deposits consist of the following:

| | 2022 | 2021 |
|-------------------------------|--------------|--------------|
| Security deposits | ₽95,531,108 | ₽154,750,728 |
| Deposit to utility companies* | 91,951,451 | 92,338,123 |
| Others | 41,542,836 | 43,400,231 |
| | ₽229,025,395 | ₽290,489,082 |

^{*}Deposit to utility companies is presented at cost since the timing and amounts of future cash flows are linked to the termination of the contract which cannot be reasonably and reliably estimated.

Accretions of the security deposits amounted to ₱1.21 million, ₱0.88 million and ₱7.45 million in 2022, 2021 and 2020, respectively and are presented under "Interest and other income" in the statements of comprehensive income (see Note 17).

Others under "Deposits" pertain to payments made in relation to a lease agreement that has not yet commenced.

Advances to nontrade suppliers pertain to advance payments made for the acquisition of property and equipment and are to be delivered up to six months.

Deferred input VAT arises from purchases of capital goods above \$\mathbb{2}1.00\$ million prior to 2022. This is amortized for a period of five years or over the useful life of the asset purchased, whichever is shorter.

Allowance for impairment losses pertains to long outstanding advances to nontrade suppliers and security deposits. In 2020, allowance for impairment loss amounting to \$\mathbb{2}8.17\$ million as a result of the closure of a non-performing store in 2018 was written-off.



Movements in the allowance for impairment loss for advances to supplier follow:

| | 2022 | 2021 | 2020 |
|---------------------------|-------------|--------------------|------------|
| At January 1 | ₽8,772,248 | ₽8,772,248 | ₽8,772,248 |
| Reclassification (Note 8) | 3,673,444 | _ | |
| December 31 | ₽12,445,692 | ₽ 8,772,248 | ₽8,772,248 |

11. Trade and Other Payables

This account consists of:

| | 2022 | 2021 |
|-------------------------------|----------------|----------------|
| Trade | | |
| Third parties | ₽3,257,205,865 | ₽2,283,372,264 |
| Related parties (see Note 22) | 33,107,812 | 23,897,296 |
| Nontrade | | |
| Third parties | 510,371,092 | 365,464,453 |
| Related parties (see Note 22) | 44,907,446 | 20,532,248 |
| Accrued expenses | 473,731,762 | 383,657,912 |
| Credit cash bonds | 241,652,844 | 250,884,882 |
| Taxes payable | 61,335,831 | 52,356,238 |
| Others | 198,215,335 | 156,795,314 |
| | ₽4,820,527,987 | ₽3,536,960,607 |

Trade payables pertain to payables to third parties and related parties arising mainly from purchases of merchandise inventories. These are generally noninterest-bearing and are normally settled in 30 days.

Nontrade payables consist of purchases of supplies, property and equipment and other services and retention payables to contractors for the Company's store equipment, leasehold improvements and liabilities in line with the Company's operating expenses. These are normally settled within twelve months.

Accrued expenses consist of:

| | 2022 | 2021 |
|---------------------------|----------------------|--------------|
| Suppliers and contractors | ₽ 146,358,298 | ₽129,824,159 |
| Utilities | 115,123,772 | 71,923,516 |
| Short-term rentals | 81,189,838 | 59,945,719 |
| Marketing-related cost | 21,846,947 | 19,066,888 |
| Professional fees | 14,076,720 | 6,728,939 |
| Other accruals | 95,136,187 | 96,168,691 |
| | ₽ 473,731,762 | ₽383,657,912 |



Other accruals pertain to government remittances, retirement benefits and other operating related expenses.

Credit cash bonds pertain to cash bonds received by the Company as security for the unpaid balances of the receivables from credit account holders. This will be refunded if the account holder no longer wants to avail of the Company's credit line. These bonds earn interest annually at a fixed rate ranging from 1%−6% based on accumulated cash bond and purchases volume. Finance cost included in profit or loss pertaining to cash bonds amounted to №8.91 million, №10.74 million and №12.13 million in 2022, 2021 and 2020, respectively. Interest incurred from cash bonds are settled through deduction from the Company's receivables from these credit account holders (see Note 17).

Taxes payable pertains to amount of taxes withheld by the Company on income payments yet to be remitted to the government.

Others include amounts payable to government agencies for mandatory contributions and payments to the SSS, Philippine Health Insurance Corporation (PHIC), and the Home Development Mutual Fund (HDMF), current portion of tenants deposits which pertains to security deposits from tenants for the lease of space in the Company's stores with remaining lease period of one year or less from reporting period and other sundry payables.

12. Contract Liabilities

This account consists of:

| | 2022 | 2021 |
|---------------------------------|--------------|-------------|
| Gift check outstanding | ₽40,017,200 | ₽42,395,434 |
| Accrued customer loyalty reward | 39,593,712 | 30,129,692 |
| Stored value cards | 25,217,900 | 27,368,264 |
| | ₽104,828,812 | ₽99,893,390 |

These items can only be redeemed from the Company's own stores. These are recognized as revenue upon redemption and are expected to be redeemed within twelve months.

The rollforward analysis of this account follows:

| | 2022 | 2021 |
|---------------------------------------|-----------------|-----------------|
| At January 1 | ₽99,893,390 | ₽82,133,740 |
| Deferred during the year | 1,869,561,186 | 1,494,046,141 |
| Recognized as revenue during the year | (1,864,625,764) | (1,476,286,491) |
| At December 31 | ₽104,828,812 | ₽99,893,390 |



13. Loans Payable

This account consists of the following:

| | 2022 | 2021 |
|--|----------------|-----------------|
| Long-term bank loans with nominal interest rates | | |
| ranging from 4.0%–5.6% per annum | ₽3,000,000,000 | ₽500,000,000 |
| Short-term bank loans with floating interest rates | | |
| ranging from 2.75%- 3.0% per annum | _ | 1,000,000,000 |
| | 3,000,000,000 | 1,500,000,000 |
| Less current portion of loans payable and | | |
| unamortized debt issue cost | (130,208,334) | (1,000,000,000) |
| | 2,869,791,666 | 500,000,000 |
| Less noncurrent portion unamortized debt issue | | |
| cost | (18,913,493) | (3,330,090) |
| Noncurrent portion of loans payable | ₽2,850,878,173 | ₽496,669,910 |

Short-term bank loans

The Company availed short-term notes payable from local banks in an aggregate amount of nil and ₱800.00 million in 2022 and 2021, respectively, with floating interest rates ranging from 2.75%–3.00% per annum. These are payable within twelve months after the reporting date and were availed for additional working capital requirements. The Company paid short-term loans in 2022 and 2021 amounting to ₱1,000.00 million and ₱1,300.00 million, respectively.

Outstanding balance of short-term bank loans amounted to nil and \$1,000.00 million as of December 31, 2022 and 2021, respectively.

Long-term bank loans

On March 30, 2021, the Company availed an unsecured long-term loan of ₱500.00 million payable in thirty-two equal quarterly installments of ₱15.63 million commencing on June30, 2023 to March 28, 2031. The loan bears a nominal interest rate of 4.0% per annum.

On March 3, 2022, the Company availed an unsecured long-term loan of ₱500.00 million payable in thirty-six equal quarterly installments of ₱13.89 million commencing on June 5, 2023 to March 3, 2032. The loan bears a nominal interest rate of 4.0%-5.6% per annum.

On March 17, 2022, the Company availed an unsecured long-term loan of ₱500.00 million payable in thirty-six equal quarterly installments of ₱13.89 million commencing on June 5, 2023 to March 3, 2032. The loan bears a nominal interest rate of 4.0%-5.6% per annum.

On March 24, 2022, the Company availed an unsecured long-term loan of ₱1,500.00 million payable in twenty equal quarterly installments of ₱75.00 million commencing on June 24, 2024 to March 23, 2029. The loan bears a nominal interest rate of 5.09% per annum.

Long-term bank loans were availed to finance construction of new store buildings.



The Company's long-term debt consists of:

| | 2022 | 2021 |
|------------------------------------|----------------|--------------|
| 10-year loan due on March 28, 2031 | ₽500,000,000 | ₽500,000,000 |
| 10-year loan due on March 3, 2032 | 500,000,000 | _ |
| 10-year loan due on March 3, 2032 | 500,000,000 | _ |
| 7-year loan due on March 23, 2029 | 1,500,000,000 | _ |
| | 3,000,000,000 | 500,000,000 |
| Less unamortized debt issue cost | (18,913,493) | (3,330,090) |
| | ₽2,981,086,507 | ₽496,669,910 |

The Company has no negative covenants and no prepayment options for its loans payable outstanding as of December 31, 2022 and 2021.

Interest expense from bank loans amounted to ₱121.05 million, ₱53.30 million and ₱21.95 million in 2022, 2021 and 2020, respectively (see Notes 9 and 17).

Borrowing costs from loans payable capitalized to construction in progress amounted to ₹4.32 million and ₹5.02 million in 2022 and 2021, respectively (see Note 9).

The movement of the unamortized debt issue cost follows:

| | 2022 | 2021 |
|----------------|-------------|------------|
| At January 1 | ₽3,330,090 | ₽- |
| Additions | 18,750,000 | 3,750,000 |
| Amortization | (3,166,597) | (419,910) |
| At December 31 | ₽18,913,493 | ₽3,330,090 |

The repayment schedule of Company's long-term debt is as follows:

| | 2022 | 2021 |
|-----------|----------------|--------------|
| 2022 | ₽- | ₽- |
| 2023 | 130,208,333 | 46,875,000 |
| 2024 | 398,611,111 | 62,500,000 |
| 2025 | 473,611,111 | 62,500,000 |
| 2026-2032 | 1,997,569,445 | 328,125,000 |
| | ₽3,000,000,000 | ₽500,000,000 |

14. Other Noncurrent Liabilities

Other noncurrent liabilities pertain to security deposits from tenants for the lease of space in the Company's stores, with remaining lease period of more than one year from the reporting period. These security deposits are refundable to the tenants upon termination of contract.



Other noncurrent liabilities as of December 31, 2022 and 2021 amounted to ₱14.47 million and ₱17.13 million, respectively (see Notes 24 and 27).

15. Equity

Capital Stock

The Company's common stock consists of:

| | 2022 | | 2021 | |
|--------------------------------|----------------|-----------------|----------------|-----------------|
| | No. of shares | Amount | No. of shares | Amount |
| Common stock - ₽1.00 par value | | | | |
| Authorized | 10,000,000,000 | ₽10,000,000,000 | 10,000,000,000 | ₽10,000,000,000 |
| Issued | 3,429,375,000 | 3,429,375,000 | 3,429,375,000 | 3,429,375,000 |
| Outstanding, beginning of year | 3,355,996,000 | 3,326,802,070 | 3,429,375,000 | 3,429,375,000 |
| Treasury shares acquired | | | | |
| during the year | (73,693,000) | (104,577,328) | (73,379,000) | (102,572,930) |
| Outstanding, end of year | 3,282,303,000 | ₽3,222,224,742 | 3,355,996,000 | ₽3,326,802,070 |

The Company was listed on the Main Board of the PSE on November 24, 2015 wherein it offered 905,375,000 shares at an offer price of ₱3.99 per share.

As of December 31, 2022 and 2021, the Company has 21 and 24 existing shareholders, respectively.

Additional Paid-in Capital

The Company recorded additional paid-in capital amounting to ₱2,455.54 million, net of transaction costs. The Company incurred transaction costs incidental to the IPO amounting to ₱251.53 million charged against "Additional paid-in capital" in the statements of financial position.

Treasury Shares

On January 22, 2021, the BOD of the Company has approved the implementation of a share buyback program of up to \$\mathbb{2}300.00\$ million worth of the Company's common shares to be taken from the Company's existing cash (without using the IPO proceeds) and supported by the unrestricted retained earnings.

In 2022 and 2021, the Company bought back from the market 73,693,000 shares and 73,379,000 shares or ₱104.58 million and ₱102.57 million, respectively. As of December 31, 2022 and 2021, the Company repurchased a total of 147,072,000 shares and 73,379,000 shares, respectively, for a total amount of ₱207.15 million and ₱102.57 million, respectively. These treasury shares are recorded at cost.

Stock Option Plan

The BOD and stockholders of the Company have adopted resolutions on July 27, 2015 approving the establishment of a stock option plan to offer up to 103,320,000 shares out of its unissued capital stock to key personnel. The Company has not yet implemented the stock plan as of date of this report.



On December 23, 2022, the Board of Directors has approved the MRSGI Executive Stock Option Plan or MESOP. The Company has allotted 1% of the total outstanding capital stock as of December 20, 2022 or 32,832,230 common shares out of its Treasury Shares for the MESOP. In a Special Meeting of the stockholders held on February 7, 2023, the stockholders of MRSGI owning at least 2/3 of the total outstanding capital stock have ratified the MESOP. The MESOP shall only be implemented after obtaining the required approval from the Securities and Exchange Commission. An application for the approval of the MESOP was submitted to the Commission on February 17, 2023. As of March 31, 2023, the Commission has not yet approved the MESOP.

Retained Earnings

On May 14, 2020, the BOD approved the declaration of cash dividends amounting to ₱205.76 million or ₱0.06 per share, out of the Company's retained earnings as of December 31, 2019 to stockholders of record as of May 29, 2020 which was paid on June 15, 2020.

The retained earnings is restricted to payments of dividends to the extent of the cost of treasury shares.

Capital Management

The primary objective of the Company's capital management is to ensure that it maintains a strong credit rating and healthy capital ratios in order to support its business and maximize shareholder value.

The Company manages its capital structure and makes adjustments to it, in light of changes in economic conditions. To maintain or adjust the capital structure, the Company may adjust the dividend payment to shareholders, or issue new shares. No changes were made in the objectives, policies or processes for the years ended December 31, 2022 and 2021. The Company considers equity as capital excluding remeasurement effects on defined benefit obligation. The Company is not subject to externally imposed capital requirements.

The Company considers the following as capital:

| | 2022 | 2021 |
|----------------------------|----------------|----------------|
| Capital stock | ₽3,429,375,000 | ₽3,429,375,000 |
| Additional paid-in capital | 2,455,542,149 | 2,455,542,149 |
| Retained earnings | 3,289,176,015 | 2,371,901,941 |
| Treasury stock | (207,150,258) | (102,572,930) |
| | ₽8,966,942,906 | ₽8,154,246,160 |

16. Revenue from Contracts with Customers

All of the Company's net sales and portion of other income are revenue from contracts with customers recognized at a point in time or when it transfers control of a product to a customer.



The Company's revenue from contracts with customers accounted for under PFRS 15 are presented in the statements of comprehensive as follows:

| | 2022 | 2021 | 2020 |
|-----------------------------|-----------------|-----------------|-----------------|
| Net sales | ₽38,101,661,412 | ₽31,211,348,935 | ₽31,286,312,987 |
| Other income (see Note 17): | | | |
| Others | 68,100,742 | 20,314,671 | 30,834,628 |
| | ₽38,169,762,154 | ₽31,231,663,606 | ₽31,317,147,615 |

The following table disaggregates the Company's net sales by geographical markets and major goods or service lines for the years ended December 31, 2022, 2021 and 2020:

| | 2022 | 2021 | 2020 |
|------------------------------|------------------------|-----------------|-----------------|
| Geographical markets: | | | |
| Luzon | ₽12,999,828,695 | ₽11,634,257,160 | ₽11,456,946,134 |
| Visayas | 25,101,832,717 | 19,577,091,775 | 19,829,366,853 |
| Total revenue from contracts | | | |
| with customers from | | | |
| net sales | ₽38,101,661,412 | ₽31,211,348,935 | ₽31,286,312,987 |
| | | | |
| Major goods/service lines: | | | |
| Food retail | ₽27,558,361,389 | ₽24,376,405,905 | ₽24,434,738,268 |
| General merchandise | 10,543,300,023 | 6,834,943,030 | 6,851,574,719 |
| Total revenue from contracts | | | |
| with customers from | | | |
| net sales | ₽38,101,661,412 | ₽31,211,348,935 | ₽31,286,312,987 |

17. Other Income (Charges)

Interest and other income

| 2022 | 2021 | 2020 |
|--------------|--|--------------|
| ₽106,318,492 | ₽4,830,438 | ₽84,463,838 |
| 60,965,124 | 29,076,640 | 50,751,483 |
| 53,681,402 | _ | 104,364,149 |
| 48,874,026 | 2,761,482 | (6,164,814) |
| 12,911,655 | 16,859,922 | 4,932,774 |
| | | |
| _ | (34,387,035) | _ |
| 68,100,742 | 20,314,671 | 30,834,628 |
| ₽350,851,441 | ₽39,456,118 | ₽269,182,058 |
| | ₽106,318,492 60,965,124 53,681,402 48,874,026 12,911,655 | ₱106,318,492 |



Casualty loss from typhoon Odette pertains to cost of inventories and net book value of properties damaged last December 16, 2021 amounting to ₱33.89 million and ₱0.49 million, respectively. The Company already filed insurance claims related to these and has received insurance offer for the losses.

Interest income pertains to the interest earned from deposits in banks, cash placements and finance charges earned from short-term installment receivables from guarantors and employees.

Scrap sales pertain to the sale of non-reusable cartons, sacks, containers, and other scrap items from the Company's stores.

Gain on insurance claims pertains to insurance recoveries and reimbursement of losses against insurance coverage for property damages and business interruption claims in relation to the 2021 typhoon casualty losses.

Others include income from various sources such as parking income, lotto operations, penalties and others.

Finance costs

| | 2022 | 2021 | 2020 |
|-----------------------------------|--------------|--------------|--------------|
| Finance cost on lease liabilities | | | |
| (see Note 24) | ₽397,857,648 | ₽410,445,495 | ₽478,109,609 |
| Interest expense from bank loans | | | |
| (see Note 13) | 116,726,975 | 48,275,142 | 21,945,833 |
| Interest expense on cash bond | | | |
| (see Note 11) | 8,909,972 | 10,735,282 | 12,127,998 |
| | ₽523,494,595 | ₽469,455,919 | ₽512,183,440 |

18. Cost of Sales

| | 2022 | 2021 | 2020 |
|--------------------------------|-----------------|-----------------|-----------------|
| Cost of merchandise sold | | | |
| (see Note 7) | ₽29,982,451,133 | ₽25,287,751,375 | ₽24,885,943,294 |
| Others (see Notes 7, 9 and 20) | 70,784,388 | 48,606,374 | 74,230,573 |
| | ₽30,053,235,521 | ₽25,336,357,749 | ₽24,960,173,867 |

Others pertain to direct labor, other overhead costs, depreciation and amortization, and provision for decline in inventories values.

Depreciation and amortization charged to cost of sales amounted to ₹0.03 million, ₹0.05 million, and ₹0.15 million in 2022, 2021 and 2020, respectively (see Note 9).



19. Operating Expenses

| | 2022 | 2021 | 2020 |
|---|----------------|----------------|----------------|
| Personnel cost (see Note 20) | ₽1,708,345,310 | ₽1,646,863,783 | ₽1,983,235,812 |
| Rental (see Notes 22 and 24) | 1,290,582,389 | 802,565,292 | 584,216,674 |
| Light, water and communication | 1,131,136,263 | 758,921,442 | 690,812,973 |
| Depreciation and amortization of property and equipment | | | |
| (see Note 9) | 595,187,972 | 606,680,884 | 497,297,401 |
| Depreciation and amortization of right-of-use assets - net | | | |
| (see Note 24) | 389,328,155 | 518,263,490 | 859,437,309 |
| Contracted services (see Note 22) | 371,486,341 | 336,848,942 | 340,482,025 |
| Taxes and licenses | 342,747,716 | 359,305,821 | 450,029,872 |
| Repairs and maintenance | 277,133,141 | 199,703,664 | 227,485,633 |
| Supplies | 157,127,117 | 126,591,620 | 158,615,888 |
| Commission | 127,736,755 | 89,370,431 | 86,484,112 |
| Subscriptions | 121,883,420 | 111,916,552 | 76,725,647 |
| Advertising | 116,845,642 | 106,311,345 | 108,373,223 |
| Insurance | 107,736,040 | 112,398,330 | 105,559,758 |
| Professional fees | 93,708,383 | 89,934,377 | 85,032,406 |
| Transportation and travel | 40,191,769 | 20,442,148 | 84,235,819 |
| Representation and Entertainment Write-off of assets (see Notes 6 and | 32,334,577 | 25,243,540 | 57,571,947 |
| 8) | 17,789,308 | 33,508,900 | 4,309,328 |
| Provision for (reversal of): Impairment of receivables | 5,272,136 | 7 276 220 | 10.002.020 |
| (see Note 6) Impairment of nonfinancial assets (see Notes 8, 9, 10 | 3,272,130 | 7,376,230 | 19,982,920 |
| and 24) | (45,153,820) | 6,223,444 | 133,358,471 |
| Loss on stores closure - net | _ | _ | 217,449,025 |
| Others | 5,307,221 | 4,000,000 | 4,803,607 |
| | ₽6,886,725,835 | ₽5,962,470,235 | ₽6,775,499,850 |

Depreciation and amortization of right-of-use assets recorded in the statements of comprehensive income is net of the recognized effect of waived rentals for COVID-19 related rent concessions amounting to ₱51.24 million, ₱187.47 million and ₱228.16 million in 2022, 2021 and 2020, respectively (see Note 24).

Write-off of assets pertains to receivables, unrecoverable security deposits and advances to suppliers where there is no reasonable expectation of recovery and long outstanding advances to supplier.



Provision for impairment of nonfinancial assets pertains to provisions for impairment of property and equipment as a result of permanent store closures, right-of-use assets arising from the Company's planned reduction of lease premises, estimated forfeiture of security deposits due to planned reduction of lease premises and long outstanding advances to supplier and nonrefundable deposits relating to lease agreements that were already terminated.

In 2022, the Company recognized provision for impairment of property and equipment related to the pre-terminated leases amounting to \$27.97 million (see Note 9), net of gain on pretermination of lease contract of \$73.12 million (see Note 24).

Loss on stores closure in 2020 pertains to loss on retirement of property and equipment as a result of permanent stores closure amounting to ₱322.29 million (see Note 9), net of gain on pretermination of lease contract amounting to ₱104.84 million (see Note 24).

Others pertain to representation, entertainment, donations and contributions.

20. Personnel Cost

| | 2022 | 2021 | 2020 |
|---------------------------|----------------|------------------------|------------------------|
| Salaries and wages | ₽1,412,884,164 | ₽1,360,720,226 | ₽1,603,655,194 |
| Retirement benefits costs | | | |
| (Note 21) | 67,799,324 | 68,241,526 | 88,378,081 |
| Other employee benefits | 269,732,303 | 265,731,179 | 347,405,228 |
| | ₽1,750,415,791 | ₽ 1,694,692,931 | ₽ 2,039,438,503 |

Personnel cost that were recognized as cost of sales amounted to ₹20.55 million, ₹19.78 million and ₹20.92 million in 2022, 2021 and 2020, respectively.

Personnel cost that were capitalized as part of construction-in-progress amounted to ₱21.52 million, ₱28.05 million and ₱35.28 million in 2022, 2021 and 2020, respectively (see Note 9).

Other employee benefits consist of the required employer contributions to SSS, PHIC and HDMF, 13th month pay and other incentives.

21. Retirement Benefit Obligation

The Company has an unfunded, noncontributory defined benefit retirement plan. The accounting method and actuarial assumptions used were in accordance with the provisions of PAS 19. Actuarial valuation by an independent actuary was made based on employee data as of valuation dates.

The following tables summarize the components of the retirement benefit costs and the retirement benefit obligation recognized in the statements of financial position for the Company's retirement plan.



The components of net retirement benefit expense (included in "Personnel cost" under "Operating expenses") in the statements of comprehensive income are as follows:

| | 2022 | 2021 | 2020 |
|--------------------------------|-------------|-------------|-------------|
| Current service cost | ₽36,522,861 | ₽45,065,091 | ₽39,054,536 |
| Interest cost | 27,379,278 | 22,544,320 | 27,033,643 |
| Net transferred liabilities | 3,897,185 | _ | _ |
| Past service cost: curtailment | - | 632,115 | 22,289,902 |
| | ₽67,799,324 | ₽68,241,526 | ₽88,378,081 |

The remeasurement effects recognized in other comprehensive income (included in "Equity" under "Remeasurement (losses) gains on defined benefit obligation") in the statements of financial position are as follows:

| | 2022 | 2021 | 2020 |
|------------------------------|---------------------|-------------|---------------|
| Remeasurement(loss) gain due | | | _ |
| to: | | | |
| Changes in financial | | | |
| assumptions | ₽102,814,152 | ₽65,655,522 | (₽79,088,409) |
| Experience adjustments | (2,819,407) | 14,857,116 | 15,837,781 |
| | ₽99,994,745 | ₽80,512,638 | (₽63,250,628) |

The rollforward analysis of the retirement benefit obligation follow:

| | 2022 | 2021 |
|----------------------------------|---------------|--------------|
| At January 1 | ₽536,848,593 | ₽563,608,003 |
| Current service cost | 36,522,861 | 45,065,091 |
| Interest cost | 27,379,278 | 22,544,320 |
| Net transferred liabilities | 3,897,185 | _ |
| Benefits paid | (34,235,653) | (14,488,298) |
| Past service cost- curtailment | - | 632,115 |
| Remeasurement gain due to: | | |
| Changes in financial assumptions | (102,814,152) | (65,655,522) |
| Experience adjustments | 2,819,407 | (14,857,116) |
| At December 31 | ₽470,417,519 | ₽536,848,593 |

The benefits paid includes payments in connection with the Company's workforce rationalization and rightsizing program in response to the impact of COVID-19 pandemic.

The principal actuarial assumptions used in determining retirement obligations are as follows:

| | 2022 | 2021 | 2020 |
|----------------------|-------|-------|-------|
| Salary increase rate | 4.00% | 4.00% | 4.00% |
| Discount rate | 7.30% | 5.10% | 4.00% |



The sensitivity analysis below has been determined based on reasonably possible changes of each significant assumption on the defined benefit obligation as at the valuation date are open to subjectivity, assuming if all other assumptions were held constant and do not consider more complex scenarios in which changes other than those assumed may be deemed to be more reasonable.

| | 2022 | 2021 | | |
|----------------------|------------|----------------------------|------------|-------------------|
| | Increase | Net retirement | Increase | Net retirement |
| | (decrease) | benefit liability | (decrease) | benefit liability |
| Discount Rates | +1.0% | (2 36,055,755) | +1.0% | (₽49,019,360) |
| | -1.0% | 42,161,506 | -1.0% | 59,707,985 |
| Salary increase rate | +1.0% | ₽40,537,877 | +1.0% | ₽56,714,745 |
| | -1.0% | (35,189,203) | -1.0% | (47,399,337) |

The Company does not maintain a fund for its retirement benefit obligation. Shown below is the maturity analysis of the benefit payments as of December 31:

| | 2022 | 2021 |
|--------------------------------|----------------|----------------|
| 1 year and less | ₽- | ₽- |
| More than one year to 5 years | 230,514,015 | 213,218,476 |
| More than 5 years to 10 years | 257,225,242 | 232,591,469 |
| More than 10 years to 15 years | 326,116,200 | 332,044,197 |
| More than 15 years to 20 years | 2,214,632,289 | 2,266,652,956 |
| | ₽3,028,487,746 | ₽3,044,507,098 |

The weighted average duration of the defined benefit obligation is 14 years in 2022 and 2021.

22. Related Party Transactions

Parties are considered to be related if one party has the ability, directly or indirectly, to control the other party or exercise significant influence over the other party in making financial and operating decisions. Parties are also considered to be related if they are subject to common control. Related parties maybe individuals or corporate entities.

<u>Terms and Conditions of Transactions with Related Parties</u>

Transactions with related parties are made at terms agreed by the parties. Outstanding balances at year end are unsecured, noninterest-bearing and settled in cash usually within one year. There have been no guarantees or collaterals provided or received for any related party receivables or payables.



The significant related party transactions and outstanding balances as of and for the years ended December 31, 2022 and 2021 are as follows:

December 31, 2022

| December 31, 2022 | Amaunt Maluma | Outstanding | Towns and Conditions |
|---|----------------|------------------------|--|
| Parant Company (VDC) | Amount/Volume | Outstanding | Terms and Conditions |
| Parent Company (VDC) Advances (see Note 6; a) | ₽84,991,507 | ₽55,932,734 | Noninterest-bearing and due in 30 days, unsecured |
| Entities Under Common Control | | | |
| Advances and rental income (see Note 6; c and f) | 152,776,135 | 64,965,211 | Noninterest-bearing and due in 30 days, not impaired |
| Advances to suppliers (see Notes 8 and 10; d) | 1,039,404,940 | 123,482,505 | Noninterest-bearing and for application within 30 days, not impaired |
| Due from related parties | | ₽244,380,450 | |
| | | | |
| · | Amount/Volume | Outstanding | Terms and Conditions |
| Parent Company (VDC) | | /- | |
| Lease liabilities (see Note 24; b) | ₽2,221,455 | (P27,427,889) | Noninterest-bearing and payable in 30 days, unsecured |
| Rent expense (see Note 11; b) | 1,185,817,559 | (10,638,049) | Noninterest-bearing and for application within 30 days, unsecured |
| Management fee (see Note 11; e) | 40,781,093 | - | Noninterest-bearing and payable in 30 days, unsecured |
| Entities Under Common Control | | | |
| Purchase of goods (see Note 11;d) | 148,124,872 | (35,361,323) | Noninterest-bearing and payable in 30 days, unsecured |
| Purchases of services and rent expense (see Note 11; c) | 132,489,365 | (32,015,886) | Noninterest-bearing and payable in 30 days, unsecured |
| Due to related parties | | (₱105,443,147) | |
| | | | |
| <u>December 31, 2021</u> | Amount/Volume | Outstanding | Terms and Conditions |
| Entities Under Common Control | Amount/ volume | Outstanding | TETTIS ATA COTTAINED IS |
| Advances and rental income (see Note 6; c) | ₽72,241,236 | ₽21,346,974 | Noninterest-bearing and due in 30 days, not impaired |
| Advances to suppliers (see Notes 8 and 10; d) | 652,001,157 | 233,691,855 | Noninterest-bearing and for application within 30 days, not impaired |
| Due from related parties | | ₽255,038,829 | |



| | Amount/Volume | Outstanding | Terms and Conditions |
|---|---------------|----------------|---|
| Parent Company (VDC) | | | |
| Lease liabilities (see Note 24; b) | ₽6,680,102 | (₽75,128,391) | Noninterest-bearing and payable in 30 days, unsecured |
| Rent expense (see Note 11; b) | 940,128,962 | (9,910,811) | Noninterest-bearing and for application within 30 days, unsecured |
| Advances (see Note 11; a) | 5,972,681 | (2,168,547) | Noninterest-bearing and due in 30 days, unsecured |
| Management fee (see Note 11; e) | 57,988,660 | - | Noninterest-bearing and payable in 30 days, unsecured |
| Entities Under Common Control | | | |
| Purchase of goods (see Note 11; d) | 96,749,984 | (23,897,296) | Noninterest-bearing and payable in 30 days, unsecured |
| Purchases of services and rent expense (see Note 11; c) | 117,982,206 | (8,452,890) | Noninterest-bearing and payable in 30 days, unsecured |
| Due to related parties | | (₱119,557,935) | |

The Company, in the normal course of business, entered into the following transactions with related parties:

- a. Advances to VDC pertain to expenses paid by the Company on behalf of VDC and vice versa.
- b. Rentals from leases for the Company's store spaces and warehouses. The Company recognized "Lease liabilities" for fixed rent and "Prepayments" under Other Current Assets representing advance payments to the lessor to be applied to the subsequent billing and "Trade and other payables" for variable rent.
- c. The Company has receivables and payables pertaining to rental transactions in the Company's stores. These are noninterest-bearing and are collectible within 30 days.
- d. The Company has short-term noninterest-bearing receivables and payables in the normal course of business pertaining to the recovery of expenses, sales and purchases of goods and services.
- e. The Company entered into an agreement with VDC for legal and other services. Management fee is lodged in "Contracted services" under "Operating expenses" in the statements of comprehensive income.
- f. In 2022, the Company sold its used equipment to its affiliates amounting to \$\mathbb{P}49.40\$ million.

The Company has an approval requirement and limits on the amount and extent on any related party transactions which is 10% or higher of the Company's total assets based on its latest audited financial statements.

Cash placements and bank accounts with Wealth Development Bank Corporation (an entity under common control) amounted to ₱1,175.88 million and ₱662.07 million in 2022 and 2021, respectively, which earn interest based on prevailing market interest rates amounting to ₱7.06 million and ₱8.38 million in 2022 and 2021 respectively.



Compensation of the Company's key management personnel by benefit type follows:

| | 2022 | 2021 | 2020 |
|------------------------------|--------------|--------------|--------------|
| Short-term employee benefits | ₽115,724,245 | ₽114,053,170 | ₽128,968,021 |
| Post-employment benefits | 6,649,482 | 6,721,883 | 8,565,056 |

There are no amounts due to or due from members of key management as of December 31, 2022 and 2021.

The Company has not recognized any impairment losses on amounts due from related parties in 2022 and 2021. This assessment is undertaken each financial year through a review of the financial position of the related party and the market in which the related party operates.

23. Income Taxes

Provision for (benefit from) income tax consists of:

| | 2022 | 2021 | 2020 |
|-----------|--------------|---------------|---------------|
| Current | | | _ |
| MCIT/RCIT | ₽279,591,374 | ₽28,099,188 | ₽134,045,862 |
| Final | 9,934,330 | 6,432,547 | 9,840,326 |
| | 289,525,704 | 34,531,735 | 143,886,188 |
| Deferred | 25,914,581 | (61,442,629) | (239,813,226) |
| | ₽315,440,285 | (₽26,910,894) | (₽95,927,038) |

The Company's provision for current income tax in 2022, 2021 and 2020 represents regular corporate income tax and minimum corporate income tax, respectively.

The components of the Company's net deferred tax assets (liabilities) are as follows:

| | 2022 | 2021 |
|--|-----------------|-----------------|
| Recognized at profit or loss: | | _ |
| Lease liabilities (see Note 24) | ₽1,315,738,045 | ₽1,393,738,798 |
| Right-of-use assets, including provision for | | |
| impairment losses (see Note 24) | (1,078,534,577) | (1,165,095,622) |
| Retirement benefit obligation (see Note 21) | 86,255,150 | 127,861,604 |
| Provision for decline in value of inventories | | |
| (see Note 7) | 25,177,287 | 16,385,473 |
| Unrealized foreign exchange gain | (12,066,276) | _ |
| Contract liability from customer loyalty program | | |
| (see Note 12) | 9,898,428 | 7,532,423 |
| Allowance for impairment of receivables | | |
| (see Note 6) | 9,731,749 | 8,901,505 |
| Allowance for impairment of property and | | |
| equipment (see Note 9) | 6,992,580 | _ |
| | 6,992,580 | - |

(Forward)



| | 2022 | 2021 |
|--|--------------|--------------|
| Unamortized debt issuance cost (see Note 13) | (₽4,728,373) | (₽832,522) |
| Allowance for impairment of advances to | | |
| suppliers (see Note 10) | 3,759,370 | 3,759,369 |
| Excess MCIT | _ | 162,145,050 |
| NOLCO | _ | 37,964,065 |
| Casualty loss from Typhoon Odette | | |
| (see Note 17) | _ | 7,920,243 |
| | 362,223,383 | 600,280,386 |
| Recognized at other comprehensive income: | | |
| Remeasurement gain on defined benefit | | |
| obligation | 31,349,230 | 6,350,544 |
| | ₽393,572,613 | ₽606,630,930 |

The Company recognized net deferred tax liability in 2022 amounting to ₱25.00 million and ₱22.88 million in 2021, which pertains to income tax effect of the remeasurements of retirement benefits obligation recognized in OCI.

Details of the Company's excess MCIT over RCIT as of December 31, 2022 and 2021 follow:

| | | At | | | | At |
|----------|-------------------|--------------|----------|---------|--------------|--------------|
| Year | | December 31, | | | | December 31, |
| Incurred | Expiry Date | 2021 | Addition | Expired | Applied | 2022 |
| 2020 | December 31, 2023 | ₽100,534,397 | ₽- | ₽- | ₽100,534,397 | ₽- |
| 2021 | December 31, 2024 | 61,610,653 | _ | _ | 61,610,653 | _ |
| | | ₽162,145,050 | ₽- | ₽- | ₽162,145,050 | ₽— |

On September 30, 2020, the BIR issued Revenue Regulations No. 25-2020 implementing Section 4(bbb) of "Bayanihan to Recover As One Act" which states that the NOLCO incurred for taxable years 2020 and 2021 can be carried over and claimed as a deduction from gross income for the next five (5) consecutive taxable years immediately following the year of such loss.

As of December 31, 2022 and 2021, the Company has incurred NOLCO in taxable years 2021 and 2020 which can be claimed as deduction from the regular taxable income for the next five (5) consecutive taxable years pursuant to the Bayanihan to Recover As One Act, as follows:

| | | At | | | | At |
|----------|-------------------------|--------------|----------|---------|--------------|--------------|
| Year | | December 31, | | | | December 31, |
| Incurred | Availment Period | 2021 | Addition | Expired | Applied | 2022 |
| 2020 | 2021-2025 | ₽151,336,387 | ₽- | ₽- | ₽151,336,387 | ₽- |
| 2021 | 2022-2026 | 519,876 | _ | _ | 519,876 | _ |
| | · | ₽151,856,263 | _ | ₽- | ₽151,856,263 | ₽- |

Republic Act (RA) 11534 or the CREATE Act

President Rodrigo Duterte signed into law on March 26, 2021 the Republic Act (RA) 11534, otherwise known as the Corporate Recovery and Tax Incentives for Enterprises (CREATE) Act, to introduce reforms to the corporate income tax and incentives systems. It took effect last April 11, 2021.



The following are the key changes to the Philippine tax law pursuant to the CREATE Act which have an impact on the Group:

- Effective July 1, 2020, RCIT rate is reduced from 30% to 25% for domestic and resident foreign corporations except for domestic corporations with net taxable income not exceeding ₱5.0 million and with total assets not exceeding ₱100.0 million (excluding land on which the business entity's office, plant and equipment are situated) during the taxable year whose RCIT rate is reduced to 20%;
- Minimum corporate income tax MCIT rate reduced from 2% to 1% of gross income effective July 1, 2020 to June 30, 2023; and
- Imposition of improperly accumulated earnings tax is repealed.

The passage of CREATE Act into law on March 26, 2021 resulted to the measurement of the provision for current and deferred income tax using the revised income tax rate of 25% for the three months ended March 31, 2021. Accordingly, the differences in the amount of current and deferred income tax recognized in the books using the old income tax rate and the amount that should be recorded using the revised income tax rate under CREATE Act as of December 31, 2020, were adjusted in the December 31, 2021 balances of the deferred income tax and other comprehensive income, as follows:

| | Using Revised Tax Rate | Using Old Tax Rate | Effect in 2021 |
|----------------------------|---------------------------|-----------------------|----------------|
| Net Income | | | |
| 2020 MCIT Payable | ₽100,534,397 | ₽134,045,862 | (₱33,511,465) |
| 2020 Deferred Tax Assets | 449,177,794 | 551,579,130 | 102,401,336 |
| | | | 68,889,871 |
| Other Comprehensive Income | | | |
| 2020 Deferred Tax Assets | 13,737,333 | 16,484,799 | (2,747,466) |

The reconciliation of statutory income tax rate to effective income tax rate follows:

| | 2022 | 2021 | 2020 |
|-------------------------------|--------------|---------------|----------------|
| Provision for income tax | | | |
| computed at statutory rate | ₽308,178,590 | (₽86,253,031) | (₱163,655,589) |
| Tax effects of: | | | |
| Nondeductible expenses | 15,655,773 | 11,869,917 | 70,792,980 |
| Income subjected to final tax | (4,953,610) | (362,793) | (3,064,429) |
| Nontaxable excess of | | | |
| insurance proceeds on | | | |
| damaged fixed assets | (3,440,468) | (21,054,858) | - |
| Remeasurements to prior | | | |
| period taxes relating to | | | |
| changes in tax rates | _ | 68,889,871 | _ |
| | ₽315,440,285 | (₽26,910,894) | (₱95,927,038) |



24. Lease Commitments

Company as a lessee

The Company enters into lease agreements with third parties and related parties for Company's stores, warehouses and corporate office space. The Company also entered into lease arrangements covering various computer equipment used in the operations of the Company. These leases have terms ranging from one to 41 years and generally provide for either: (a) fixed monthly rent; or (b) minimum rent or a certain percentage of gross revenue, whichever is higher. Certain leases include a clause to enable upward revision on the rental charge on an annual basis based on prevailing market conditions.

The Company's obligations under its leases are subject to interest and penalty in cases of default of payment. There are several lease contracts that include extension and termination options and variable lease payments, which are further discussed below.

The Company also has certain leases of equipment and staff-houses with lease terms of 12 months or less and leases of equipment with low value. The Company applies the 'short-term lease' and 'lease of low-value assets' recognition exemptions for these leases.

The rollforward analysis of right-of-use assets follows:

December 31, 2022

| | Land | Building | Total |
|--------------------------------------|------------------------|----------------|----------------|
| Cost | | | |
| At January 1, 2022 | ₽ 1,760,106,298 | ₽5,001,943,908 | ₽6,762,050,206 |
| Lease modification | _ | (140,103,125) | (140,103,125) |
| At December 31, 2022 | 1,760,106,298 | 4,861,840,783 | 6,621,947,081 |
| Accumulated depreciation | | | |
| At January 1, 2022 | 800,465,064 | 1,161,667,406 | 1,962,132,470 |
| Depreciation | 59,679,624 | 374,542,598 | 434,222,222 |
| Lease modification | _ | (186,742,771) | (186,742,771) |
| At December 31, 2022 | 860,144,688 | 1,349,467,233 | 2,209,611,921 |
| Less allowance for impairment losses | - | (104,671,952) | (104,671,952) |
| Net Book Value | ₽899,961,610 | ₽3,407,701,598 | ₽4,307,633,208 |

December 31, 2021

| Becelinger 31, 2021 | | | | |
|-------------------------------|----------------|----------------|--------------|----------------|
| | Land | Building | IT Equipment | Total |
| Cost | | | | |
| At January 1, 2021 | ₽1,776,088,593 | ₽5,133,348,214 | ₽90,985,965 | ₽7,000,422,772 |
| Additions | _ | 36,484,176 | _ | 36,484,176 |
| Lease modification | _ | (114,016,662) | _ | (114,016,662) |
| Asset retirement | (15,982,295) | (53,871,820) | (90,985,965) | (160,840,080) |
| At December 31, 2021 | 1,760,106,298 | 5,001,943,908 | - | 6,762,050,206 |
| Accumulated depreciation | | | | |
| At January 1, 2021 | 539,250,489 | 867,248,983 | 85,888,872 | 1,492,388,344 |
| Depreciation | 277,196,870 | 429,427,633 | 5,097,093 | 711,721,596 |
| Lease modification | = | (81,137,390) | - | (81,137,390) |
| Asset retirement | (15,982,295) | (53,871,820) | (90,985,965) | (160,840,080) |
| At December 31, 2021 | 800,465,064 | 1,161,667,406 | - | 1,962,132,470 |
| Less allowance for impairment | | | | |
| losses | - | (99,862,314) | - | (99,862,314) |
| Net Book Value | ₽959,641,234 | ₽3,740,414,188 | ₽- | ₽4,700,055,422 |



In 2020, the Company derecognized right-of-use assets and lease liabilities amounting to ₽806.23 million and ₽911.07 million, respectively, due to the pre-termination of leases on stores closed, resulting to a recognition of gain amounting to ₽104.84 million, which is presented net of the loss on retirement of assets from stores closure (see Notes 9 and 19).

The depreciation expense of right-of-use assets recorded in the statements of comprehensive income is net of the recognized effect of waived rentals for COVID-19 related rent concessions and capitalized depreciation expense of right-of-use assets to property and equipment under construction totaling amounting to ₱51.24 million and ₱193.46 million in 2022 and 2021, respectively (see Note 9).

In 2020, the Company had plans of reducing leased premises in some of its stores and noted that this is an indicator of impairment on the right-of-use assets. As a result, the Company assessed the recoverable amount and recognized provision for impairment loss on right-of-use assets amounting to \$\text{P99.86}\$ million.

The Company entered into various agreements to revise existing lease contracts with its lessors which were accounted for by the Company as lease modifications resulting to a gain amounting to ₱106.32 million, ₱4.83 million and ₱84.46 million in 2022, 2021 and 2020, respectively. The Company also recognized a gain on lease termination for its pre-terminated leases in 2022, 2021 and 2020 amounting to ₱73.12 million, nil and ₱104.8 million, respectively, presented as net of the provision for impairment of nonfinancial assets under "Operating expenses" (see Notes 17 and 19).

The following are the amounts recognized in statement of income:

| | 2022 | 2021 |
|---|----------------|----------------|
| Variable lease payments (see Note 19)* | ₽1,157,150,033 | ₽721,567,507 |
| Finance cost on lease liabilities (see Note 17) | 397,857,648 | 410,445,495 |
| Depreciation expense of right-of-use assets - net | | |
| (see Note 19) | 389,328,155 | 518,263,490 |
| Expenses relating to short-term leases | | |
| (see Note 19)* | 133,432,356 | 80,997,785 |
| Gain on lease modification (see Note 17) | (106,318,492) | (4,830,438) |
| Total amount recognized in statement of income | ₽1,971,449,700 | ₽1,726,443,839 |

^{*}Included in "Rental" under "Operating Expenses" in the statement of comprehensive income

The rollforward analysis of lease liabilities follows:

| | 2022 | 2021 |
|---------------------------------------|----------------|----------------|
| At January 1 | ₽5,574,955,193 | ₽6,021,950,271 |
| Finance cost (see Note 17) | 397,857,648 | 418,922,032 |
| Additions | _ | 36,484,176 |
| Payments | (532,163,609) | (677,225,703) |
| Lease modification and waived rentals | (177,697,054) | (225,175,583) |
| At December 31 | ₽5,262,952,178 | ₽5,574,955,193 |

In 2022 and 2021, the Company capitalized finance cost on lease liabilities to property and equipment under construction amounting to nil and \$\mathbb{2}8.48\$ million, respectively (see Note 9).



Classification of lease liabilities is as follows:

| | 2022 | 2021 |
|--------------------|----------------|----------------|
| Current portion | ₽156,724,371 | ₽212,043,486 |
| Noncurrent portion | 5,106,227,807 | 5,362,911,707 |
| | ₽5,262,952,178 | ₽5,574,955,193 |

Shown below is the maturity analysis of the undiscounted lease payments:

| | 2022 | 2021 |
|---|-----------------|-----------------|
| Within one year | ₽530,014,484 | ₽596,627,470 |
| More than one year but not more than five years | 2,737,160,622 | 2,406,926,886 |
| More than five years | 9,261,481,261 | 8,315,514,643 |
| | ₽12,528,656,367 | ₽11,319,068,999 |

Company as lessor

The Company entered into lease agreements with tenants for the use of space in the Company's stores. These lease agreements have terms ranging from one to four years. Certain leases include a clause to enable upward revision on the rental charge on an annual basis based on prevailing market rate conditions.

Tenants are required to pay for security deposits, subject to adjustment if minimum rent increases; refundable at the end of the lease term, after deducting the amount of damages to the leased premises and unpaid charges, if any. Security deposits amounted to ₱130.85 million and ₱79.55 million as of December 31, 2022 and 2021, respectively (see Notes 11 and 14). Rental income amounted to ₱243.65 million, ₱172.47 million and ₱146.84 million in 2022, 2021 and 2020, respectively.

Shown below is the maturity analysis of the undiscounted lease payments to be received:

| | 2022 | 2021 |
|---|--------------|-------------|
| Within one year | ₽97,758,557 | ₽27,181,086 |
| More than one year but not more than five years | 106,215,298 | 40,974,727 |
| More than five years | 14,925,385 | 2,611,655 |
| | ₽218,899,240 | ₽70,767,468 |

25. Earnings Per Share

The following table presents information necessary to calculate EPS on net income:

| | 2022 | 2021 | 2020 |
|-----------------------------------|---------------|----------------|----------------|
| Net income (loss) | ₽917,274,074 | (₱318,101,229) | (₽449,591,591) |
| Weighted-average number of | | | |
| common shares (Note 15) | 3,310,752,027 | 3,401,269,747 | 3,429,375,000 |
| Basic/Diluted Earnings (Loss) Per | | | |
| Share | ₽0.28 | (₽0.09) | (₽0.13) |

There are no potentially dilutive common shares as of December 31, 2022, 2021 and 2020.



26. Segment Reporting

The Company has determined that it is operating as one operating segment. Based on management's assessment, no part or component of the business of the Company meets the qualifications of an operating segment as defined by PFRS 8.

The Company's store operation is its only income generating activity and such is the measure used by the CODM in allocating resources.

The Company conducts its operations through the following store formats:

Department Stores

Department stores are engaged in the business of trading goods, commodities, wares and merchandise of any kind, such as clothes, bags, accessories, toys, and household goods.

Supermarket

Supermarkets offer a wide selection of meats, seafoods, fruits and vegetables and organic produce. This format also offers ancillary services such as pharmacy, bakeshop, café and fastfood outlets. A supermarket maybe a stand-alone supermarket or opened together with a department store.

Hypermarkets

Hypermarkets consist of "superstores" which is a combination of supermarket and department store which offer a wide range of product including full grocery lines and general merchandise.

The Company does not report its results based on geographical segments. The Company has no significant customer which contributes 10% or more to the revenues of the Company.

27. Financial Instruments

Fair Value of Financial Instruments

As of December 31, 2022 and 2021, the Company has no financial asset and liability carried at fair value.

Fair Value Hierarchy

The Company uses the following hierarchy for determining and disclosing the fair value of financial instruments by valuation technique:

- Level 1: Quoted (unadjusted) prices in active markets for identical assets or liabilities
- Level 2: Valuation techniques for which the lowest level input that is significant to the fair value measurement is directly or indirectly observable
- Level 3: Valuation techniques for which the lowest level input that is significant to the fair value measurement is unobservable

Financial Assets

Due to the short-term nature of the transaction, the fair values of cash and cash equivalents, short-term investments, trade receivables, rentals and receivable from related parties, accrued interest receivable and security deposits under "Other current assets" approximate the carrying values at yearend.



The fair value of security deposits lodged in "Deposits" under "Other noncurrent assets" is disclosed below and is classified as Level 3 in the fair value hierarchy:

| _ | 2022 | | 202 | 21 |
|-------------------------------------|---------------------|--------------|--------------|--------------|
| | Carrying | | Carrying | |
| | Value | Fair Value | Value | Fair Value |
| Security deposits, net of allowance | | | | |
| for impairment losses | | | | |
| (see Note 10) | ₽187,482,557 | ₽173,790,498 | ₽247,088,851 | ₽236,455,754 |

The fair value of security deposits lodged in "Deposits" under "Other noncurrent assets" were based on the discounted value of future cash flow using applicable interest rates ranging from 1.70%—7.22% for 2022 and 1.61%-5.37% for 2021.

Financial Liabilities

Due to the short-term nature of trade and other payables (excluding statutory payables), loans payable - current portion, current portions of lease liabilities, their carrying values approximate fair value.

The fair value of long-term loans payable and tenant's deposits under "Other noncurrent liabilities" is disclosed below and is classified as Level 3 in the fair value hierarchy:

| | 2022 | | 2021 | |
|--|----------------|----------------|--------------|--------------|
| | Carrying | | Carrying | |
| | Value | Fair Value | Value | Fair Value |
| Noncurrent portion of long-term loans payable (see Note 13) Other noncurrent liabilities | ₽2,850,878,173 | ₽2,634,236,671 | ₽496,669,910 | ₽467,224,989 |
| (see Note 14) | 14,473,976 | 12,079,811 | 17,130,032 | 16,222,069 |

The fair value of security deposits were determined by discounting future cash flows using the applicable rate of 5.30% to 6.89% for 2022 and 2.69% for 2021.

There were no transfers between levels 1, 2 and 3.

<u>Financial Risk Management Objectives and Policies</u>

The main purpose of the Company's financial instruments is to fund its operations and capital expenditures. The main risks arising from the Company's financial instruments are liquidity risk and credit risk. The Company does not actively engage in the trading of financial assets for speculative purposes nor does it write options.

Liquidity risk

Liquidity or funding risk is the risk that an entity will encounter difficulty in raising funds to meet commitments associated with financial instruments. The Company's exposure to liquidity risk relates primarily to its short-term obligations.

The Company seeks to manage its liquidity profile by maintaining cash at a certain level and ensuring the availability of ample unused revolving credit facilities from banks as back-up liquidity that will enable it to finance its operating expenses. The Company has a total available credit line of up to ₱10,700.00 million and ₱8,200.00 million with various local banks as of December 31, 2022 and 2021, respectively.



The Company maintains a level of cash deemed sufficient to finance operations. As part of its liquidity risk management, the Company regularly evaluates its projected and actual cash flows.

The table below shows the maturity profile of the financial liabilities of the Company as of December 31, 2022 and 2021based on the remaining period at the reporting date to their contractual maturities and are also presented based on contractual undiscounted repayment obligations.

December 31, 2022

| | | Within | More than | |
|------------------------------|-----------|----------------|-----------------|-----------------|
| | On Demand | One (1) Year | One (1) Year | Total |
| Financial liabilities: | | | | |
| Trade and other payables | | | | |
| Trade | | | | |
| Third parties | ₽- | ₽3,257,205,865 | ₽- | ₽3,257,205,865 |
| Related parties | _ | 33,107,812 | - | 33,107,812 |
| Nontrade | | | | |
| Third parties | _ | 510,371,092 | - | 510,371,092 |
| Related parties | _ | 44,907,447 | - | 44,907,447 |
| Accrued expenses | _ | 473,731,762 | - | 473,731,762 |
| Credit cash bonds | _ | 241,652,844 | - | 241,652,844 |
| Others* | _ | 192,720,915 | _ | 192,720,915 |
| Short-term bank loans: | | | | |
| Principal | _ | _ | _ | - |
| Future interest payments | _ | _ | - | _ |
| Long-term bank loans: | | | | |
| Principal | _ | 130,208,333 | 2,869,791,667 | 3,000,000,000 |
| Future interest payments | _ | 134,977,683 | 443,692,921 | 578,670,604 |
| Lease liabilities | _ | 530,014,484 | 11,998,641,883 | 12,528,656,367 |
| Other noncurrent liabilities | - | - | 14,473,976 | 14,473,976 |
| | ₽- | ₽5,548,898,237 | ₽15,326,600,447 | ₽20,875,498,684 |

^{*}Excluding statutory payables

December 31, 2021

| | | Within | More than | |
|------------------------------|-----------|----------------|-----------------|-----------------|
| | On Demand | One (1) Year | One (1) Year | Total |
| Financial liabilities: | | | | |
| Trade and other payables | | | | |
| Trade | | | | |
| Third parties | ₽- | ₽2,283,372,264 | ₽- | ₽2,283,372,264 |
| Related parties | _ | 23,897,296 | - | 23,897,296 |
| Nontrade | | | | |
| Third parties | - | 365,464,453 | - | 365,464,453 |
| Related parties | _ | 20,532,248 | - | 20,532,248 |
| Accrued expenses | _ | 383,657,912 | - | 383,657,912 |
| Credit cash bonds | - | 250,884,882 | - | 250,884,882 |
| Others* | - | 152,004,906 | - | 152,004,906 |
| Short-term bank loans: | | | | |
| Principal | - | 1,000,000,000 | - | 1,000,000,000 |
| Future interest payments | - | 3,875,000 | - | 3,875,000 |
| Long-term bank loans: | | | | |
| Principal | _ | - | 500,000,000 | 500,000,000 |
| Future interest payments | _ | 20,000,000 | 87,551,370 | 107,551,370 |
| Lease liabilities | _ | 596,627,470 | 10,722,441,529 | 11,319,068,999 |
| Other noncurrent liabilities | - | - | 17,130,032 | 17,130,032 |
| | ₽- | ₽5,100,316,431 | ₽11,327,122,931 | ₽16,427,439,362 |

^{*}Excluding statutory payables



Credit risk

Credit risk is the risk that one party to a financial instrument will fail to discharge an obligation and cause the other party to incur a financial loss.

The Company's receivables are actively monitored by its collection department to avoid significant concentrations of credit risk.

The Company manages the level of credit risk it accepts through comprehensive credit risk policies setting out the assessment and determination of what constitutes credit risk for the Company. The Company's policies include: setting up of exposure limits for each counterparty; reporting of credit risk exposures; monitoring of compliance with credit risk policy; and review of credit risk policy for pertinence and the changing environment. The table below shows the exposure of the Company to credit risk:

2022

| _ | | 202 | L | |
|-----------------------------|----------------------|---------------|--------------|--------------|
| | | | | Financial |
| | | Fair value of | | effect of |
| | Maximum | collaterals | | collaterals |
| | exposure to | or credit | | or credit |
| | credit risk | enhancements | Net exposure | enhancements |
| Receivables: | | | | |
| Trade | | | | |
| Third parties | ₽ 682,401,888 | ₽241,652,844 | ₽440,749,044 | ₽241,652,844 |
| Rentals | 81,238,183 | 64,497,675 | 16,740,508 | 64,497,675 |
| Nontrade | | | | |
| Related parties | 120,897,945 | _ | 120,897,945 | - |
| Accrued interest receivable | 10,296,471 | _ | 10,296,471 | _ |
| Receivable from insurance | 53,681,402 | _ | 53,681,402 | |
| Others* | 15,173,408 | _ | 15,173,408 | - |
| | ₽963,689,297 | ₽306,150,519 | ₽657,538,778 | ₽306,150,519 |
| | | | | |
| _ | | 202 | 21 | |
| | | | | Financial |
| | | Fair value of | | effect of |
| | Maximum | collaterals | | collaterals |
| | exposure to | or credit | | or credit |
| | credit risk | enhancements | Net exposure | enhancements |
| Receivables: | | | | |
| Trade | | | | |
| Third parties | ₽ 584,619,138 | ₽250,884,882 | ₽333,734,256 | ₽250,884,882 |
| Rentals | 39,095,564 | 13,685,869 | 25,409,695 | 13,685,869 |
| Nontrade | | | | |
| Related parties | 21,346,974 | _ | 21,346,974 | _ |
| Accrued interest receivable | 4,079,885 | _ | 4,079,885 | _ |
| Others* | 33,373,205 | _ | 33,373,205 | - |

Collaterals or credit enhancements pertain to cash bonds posted by credit account holders to secure payment of credit purchases through the Company's credit facilities. These also pertain to tenants' security deposits which shall be applied against the tenants' last billing.

₽264,570,751

₽682,514,766



₽264,570,751

₽417,944,015

Other than those disclosed above, the carrying amount of the financial assets represent the maximum exposure of the Company to credit risk.

Interest rate risk

Interest rate risk is the risk that the fair value or future cash flows of a financial instrument will fluctuate because of changes in market interest rates.

The Company's interest rate exposure management policy centers on reducing the Company's overall interest expense and exposure to changes in interest rates.

As of December 31, 2022 and 2021, the Company's exposure to interest rate risk arises primarily from its long-term debt from a local bank with interest rate fixed for five years, subject to quarterly repricing at the end of the fifth year. Changes in market interest rates will have no significant impact on the Company's income before income tax and cash flows in 2022 and 2021 as the rate is still fixed.

Impairment of financial assets

The Company has the following financial assets that are subject to the expected credit loss model:

- trade receivables from third party and related parties for sales of inventory;
- rent receivables from third party and related parties for rental of spaces;
- other debt instruments carried at amortized cost

Other debt instruments carried at amortized cost include cash and cash equivalents, short-term investments, accrued interest receivables, refundable security deposits and receivable from insurance. These are also subject to the impairment requirements of PFRS 9, the identified impairment losses were immaterial.

Trade and rent receivables

The Company applies the PFRS 9 simplified approach in measuring ECL which uses a lifetime expected loss allowance for all trade and rent receivables. To measure the expected credit losses, trade and rent receivables have been grouped based on shared credit risk characteristics and the days past due. The ECL on trade and rent receivables are estimated using a provision matrix by reference to past default experience of the debtor and an analysis of the debtor's current financial position. The historical loss rates are adjusted to reflect current and forward-looking information on macroeconomic factors affecting the ability of the customers to settle the receivables. The Company has identified the GDP and the unemployment rate of the country in which it sells its goods and accordingly adjusts the historical loss rates based on expected changes in these factors.

Below is the information about the credit risk exposure on the Company's trade receivables using a provision matrix as of December 31, 2022 and 2021:

December 31, 2022

Trade receivables

| | Current Stage 1 | Credit-impaired | |
|----------------------------|-----------------|-----------------|--------------|
| | (12-month ECL) | Stage 3 | Total |
| Expected credit loss rates | 0.02% | 98.84% | _ |
| Gross carrying amount | ₽653,239,485 | ₽29,162,403 | ₽682,401,888 |
| ECL | 102,735 | 28,824,260 | 28,926,995 |



Rental

| | Current Stage 1 | Credit-impaired | |
|----------------------------|-----------------|-----------------|--------------|
| | (12-month ECL) | Stage 3 | Total |
| Expected credit loss rates | 12.31% | 0.00% | |
| Gross carrying amount | ₽81,238,183 | ₽- | ₽81,238,183 |
| ECL | ₽10,000,000 | _ | ₽10,000,000 |
| <u>December 31, 2021</u> | | | |
| Trade receivables | | | |
| | Current Stage 1 | Credit-impaired | |
| <u>-</u> | (12-month ECL) | Stage 3 | Total |
| Expected credit loss rates | 0.01% | 92.36% | |
| Gross carrying amount | ₽557,272,079 | ₽27,347,059 | ₽584,619,138 |
| ECL | 349,760 | 25,256,259 | 25,606,019 |
| Rental | | | |
| | Current Stage 1 | Credit-impaired | |
| <u>-</u> | (12-month ECL) | Stage 3 | Total |
| Expected credit loss rates | 25.58% | 0.00% | |
| Gross carrying amount | ₽39,095,564 | ₽- | ₽39,095,564 |
| ECL | ₽10,000,000 | _ | ₽10,000,000 |

The Company recognized provision for impairment loss on trade receivables and rentals amounting to ₱5.27 million, ₱7.38 million and 19.98 in 2021, 2020, and 2019, respectively (see Note 6).

Trade receivables are written off when there is no reasonable expectation of recovery. All of the indicators that there is no reasonable expectation of recovery should be present prior to write off which include, amongst others, the failure of a debtor to engage in a repayment plan with the Company, debtor is experiencing significant financial difficulties, and a failure to make contractual payments for a period of greater than 90 days past due. Provisions are measured using Stage 3 ECL where receivables are considered credit impaired.

Impairment losses on trade receivables are presented as net impairment losses within operating profit. Subsequent recoveries of amounts previously written off are credited against the same line item.

28. Note to Statements of Cash Flows

The Company's noncash activities are as follows:

- a) In 2021, total cost of inventories and net book value of properties damaged amounting to ₱33.89 million and ₱0.49 million, respectively, were recognized as casualty loss as a result of the typhoon Odette (see Note 17).
- b) In 2022, gain on insurance claims pertaining to insurance recoveries and reimbursement of losses against insurance coverage for property damages and business interruption claims in



- relation to the 2021 typhoon casualty losses was recognized amounting to ₱54.68 million and presented under "Other income/charges" (see Notes 17)
- c) In 2022 and 2021, borrowing costs capitalized to construction in progress amounted to ₽4.32 million and ₽5.02 million, respectively (see Note 9).
- d) In 2022 and 2021, depreciation and amortization of right-of-use assets amounting to nil and ₱5.99 million and interest expense on lease liabilities amounting to nil and ₱8.48 million were capitalized to "Construction-in-progress" under "Property and equipment" account (see Note 24).
- e) In September 2020, the Company closed non-performing department stores and as a result, the Company retired the related leasehold improvements with a carrying value of ₱322.29 million recognized under "Loss on stores closure net", which is net of the ₱104.84 million gain on pre-termination of lease contracts arising from derecognition of right-of-use assets and lease liabilities amounting to ₱806.23 million and ₱911.07 million, respectively (see Notes 9, 19 and 24).
- f) The Company entered into various agreements to revise existing lease contracts with its lessors which were accounted for by the Company as lease modifications resulting to a gain amounting to ₱106.32 million, ₱4.83 million and ₱84.46 million in 2022, 2021 and 2020, respectively. The Company also recognized a gain on lease termination for its pre-terminated leases in 2022, 2021 and 2020 amounting to ₱73.12 million, nil and ₱104.8 million, respectively, presented as net of the provision for impairment of nonfinancial assets under "Operating expenses" (see Notes 17 and 19).
- g) In 2020, the Company recognized provision for impairment losses amounting to ₱33.50 million pertaining to immovable property and equipment which may not be recoverable due to the closure of non-performing department stores during the year (see Notes 9 and 19). In addition, the Company recognized provision for impairment losses amounting to ₱99.86 million pertaining to right-of-use assets with the Company's planned reduction of leased premises in 2021.
- h) Transfers from advances to suppliers to property and equipment amounted to ₱82.16 million, ₱172.31 million and ₱327.99 million for 2022, 2021 and 2020, respectively.
- i) Advance rentals, deposits and deferred charges amounting to ₽4.81 million, ₽4.69 million and ₽ 14.61 million were transferred from noncurrent assets to right-of-use assets in 2022, 2021 and 2020, respectively in accordance with the PFRS 16.
- j) In 2022, the Company received ₱49.40 million proceeds from sale of property and equipment and recognized gain on sale and retirement of property and equipment amounting to ₱14.67 million.

The following are the cash flow movements of the Company's financing liabilities in 2022, 2021 and 2020:

| | | | 2022 | | |
|-------------------|----------------|------------------|-----------------|--------------|----------------|
| | | | Movement in | | |
| | January 1 | Net cash flows | debt issue cost | Others | December 31 |
| Lease liabilities | ₽5,574,955,193 | (₽532,163,609) | ₽- | ₽220,160,594 | ₽5,262,952,178 |
| Loans payable: | | | | | |
| Short-term bank | | | | | |
| loans | ₽1,000,000,000 | (₽1,000,000,000) | _ | _ | _ |
| Long-term bank | | | | | |
| loans | 496,669,910 | 2,500,000,000 | (15,583,403) | _ | 2,981,086,507 |
| Dividends payable | 8,500 | - | _ | _ | 8,500 |
| | ₽7,071,633,603 | ₽967,836,391 | (₱15,583,403) | ₽220,160,594 | ₽8,244,047,185 |



| | | | 2021 | | |
|-------------------|----------------|------------------|-----------------|----------------|----------------|
| | | | Movement in | | |
| | January 1 | Net cash flows | debt issue cost | Others | December 31 |
| Lease liabilities | ₽6,021,950,271 | (₽677,225,703) | ₽- | ₽230,230,625 | ₽5,574,955,193 |
| Loans payable: | | | | | |
| Short-term bank | | | | | |
| loans | 1,500,000,000 | (₽500,000,000) | _ | _ | ₽1,000,000,000 |
| Long-term bank | | | | | |
| loans | _ | 496,250,000 | 419,910 | _ | 496,669,910 |
| Dividends payable | 8,500 | _ | _ | _ | 8,500 |
| | ₽7,521,958,771 | (₽680,975,703) | ₽419,910 | ₽230,230,625 | ₽7,071,633,603 |
| | | | 2020 | | |
| | | | Dividends | | |
| | January 1 | Net cash flows | declared | Others | December 31 |
| Lease liabilities | ₽7,819,087,830 | (₱1,001,989,894) | ₽— | (₽795,147,665) | ₽6,021,950,271 |
| Loans payable: | | | | | |
| Short-term bank | | | | | |
| loans | _ | 1,500,000,000 | _ | _ | 1,500,000,000 |
| Dividends payable | 8,268 | (205,762,268) | 205,762,500 | _ | 8,500 |
| | ₽7 819 096 098 | ₽292 247 838 | ₽205 762 500 | (₽795 147 665) | ₽7 521 958 771 |

Others include the effect of the additional lease liabilities, accretion of interest, waived rentals and lease modification affecting lease liabilities account.

29. Supplementary Information Required Under BSP Circular No. 1075

Presented below are the supplementary information required by the BSP under Section 4172N of the BSP Manual of Regulations for Non-Bank Financial Institutions (MORNBFI) to be disclosed as part of the notes to financial statements based on BSP Circular 1075, Amendments to Regulations on Financial Audit of Non-Bank Financial Institutions (BSFIs).

Money Changing/Foreign Exchange Transactions

| 2022 | | | 2021 | | | |
|---------------------------|--------------|---------------|----------------|--------------|---------------|----------------|
| | No. of | | Amount in | No. of | | Amount in |
| | Transactions | Amount in USD | PHP | Transactions | Amount in USD | PHP |
| Foreign currencies bought | 40,807 | 33,064,490 | ₽1,817,261,903 | 25,089 | 22,922,831 | ₽1,134,635,519 |
| Foreign currencies sold | 618 | 618,050 | 34,013,268 | 400 | 398,500 | 19,715,935 |

Quantitative Indicators of Financial Performance

| | 2022 | 2021 |
|--|--------|--------|
| Return on average equity: Net income (loss) | 10.64% | -3.81% |
| Average total equity | | |
| Return on average assets: Net income (loss) | 4.35% | -1.56% |
| Average total assets | | |



30. Supplementary Information Required Under Revenue Regulations 15-2010

The Company reported and/or paid the following taxes for 2022:

Value added tax (VAT)

The National Internal Revenue Code (NIRC) of 1997, as amended, also provides for the imposition of VAT on sales of goods and services. Accordingly, the Company's sales are subject to output VAT while its purchases from other VAT-registered individuals or corporations are subject to input VAT.

The Company has zero-rated and exempt sales pursuant to Section 106(A)(2)(a)(5) of the Tax Code and Sections 109(A), 109(K) and 109 of the Tax Code, respectively.


Details of the Company's net sales/receipts, output VAT and input VAT accounts are as follows:

a. Net sales/receipts and Output VAT declared in the Company's VAT returns filed for 2022 are as follows:

| | Net Sales/ | Output |
|--------------------------|-----------------|----------------|
| | Receipts | VAT |
| Sales subject to 12% VAT | £33,139,515,992 | ₽3,976,741,919 |
| Zero-rated sales | 1,487,407,113 | _ |
| VAT-exempt sales | 4,408,488,754 | _ |
| Total Sales | ₽39,035,411,859 | ₽3,976,741,919 |

b. The amount of input VAT claimed are broken down as follows:

| At January 1, 2022 | ¥1/2,9/9,561 |
|---|---------------|
| Input VAT on purchases of goods exceeding ₱1 million deferred | |
| from prior period | 143,237,367 |
| Current year's domestic purchases of goods | 3,952,553,252 |
| Current year's capital goods purchases | - |
| Current year's services rendered by nonresidents | |
| Total available input VAT | 4,268,770,180 |
| Less: Deductions from input VAT | |
| Input VAT on purchases of goods exceeding ₽1 million | |
| deferred to the succeeding period | 82,226,233 |
| Input VAT allocable to exempt sales | 33,799,989 |
| Total allowable input tax | 4,152,743,958 |
| Less: Input VAT applied to Output VAT | 3,976,741,919 |
| Add: VAT withheld on sales to government | 11,981,218 |
| At December 31, 2022 | ₽187,983,257 |
| | 4-3-1- |



Taxes and Licenses

The following are taxes, licenses, registration fees and permit fees for the year ended December 31, 2022.

| Business tax | ₽232,953,365 |
|-----------------------|--------------|
| Real property tax | 79,165,440 |
| Documentary stamp tax | 17,020,231 |
| Motor vehicle tax | 550,308 |
| Others | 13,086,694 |
| Total | ₽342,776,038 |

Withholding taxes

The amount of withholding taxes paid and accrued in 2022 consists of the following:

| Expanded withholding taxes | ₽473,871,676 |
|----------------------------------|--------------|
| Tax on compensation and benefits | 79,570,581 |
| Final withholding taxes | 373,179 |
| Total | ₽553,815,436 |

Tax Assessment and Cases

The Company has no outstanding Final Assessment Notice and/or Formal Letter of Demand from the Bureau of Internal Revenue (BIR) for alleged deficiency income tax, VAT and withholding tax.





SyCip Gorres Velayo & Co. 6760 Ayala Avenue 1226 Makati City Philippines Tel: (632) 8891 0307 Fax: (632) 8819 0872 ey.com/ph

INDEPENDENT AUDITOR'S REPORT ON SUPPLEMENTARY SCHEDULES

The Stockholders and the Board of Directors Metro Retail Stores Group, Inc. Vicsal Building, Corner of C.D. Seno and W.O. Seno Streets Guizo, North Reclamation Area, Mandaue City, Cebu

We have audited in accordance with Philippine Standards on Auditing, the financial statements of Metro Retail Stores Group, Inc. (the Company) as at December 31, 2022 and 2021 and for each of the three years in the period ended December 31, 2022, and have issued our report thereon dated March 31, 2023. Our audits were made for the purpose of forming an opinion on the basic financial statements taken as a whole. The schedules listed in the Index to the Supplementary Schedules are the responsibility of the Company's management. These schedules are presented for purposes of complying with the Revised Securities Regulation Code Rule 68, and are not part of the basic financial statements. These schedules have been subjected to the auditing procedures applied in the audit of the basic financial statements and, in our opinion, fairly state, in all material respects, the financial information required to be set forth therein in relation to the basic financial statements taken as a whole.

SYCIP GORRES VELAYO & CO.

Ma. Génalin Q. Arevalo

Partner

CPA Certificate No. 108517

Tax Identification No. 224-024-926

The Genelin a. aneval

BOA/PRC Reg. No. 0001, August 25, 2021, valid until April 15, 2024

SEC Partner Accreditation No. 108517-SEC (Group A)

Valid to cover audit of 2021 to 2025 financial statements of SEC covered institutions SEC Firm Accreditation No. 0001-SEC (Group A)

Valid to cover audit of 2021 to 2025 financial statements of SEC covered institutions BIR Accreditation No. 08-001998-123-2023, January 25, 2023, valid until January 24, 2026 PTR No. 9369773, January 3, 2023, Makati City

March 31, 2023



INDEX TO THE FINANCIAL STATEMENTS AND SUPPLEMENTARY SCHEDULES

| Schedule | Contents |
|----------|--|
| А | Financial Assets |
| В | Amounts Receivable from Directors, Officers, Employees, Related Parties, and Principal Stockholders (Other than Related Parties) |
| С | Amounts Receivable from Related Parties which are Eliminated during the Consolidation of Financial Statements |
| D | Long-Term Debt |
| E | Indebtedness to Related Parties |
| F | Guarantees of Securities of Other Issuers |
| G | Capital Stock |
| Н | Map Showing the Relationships Between and Among the Companies in the Group, its Ultimate Parent Company and Co-subsidiaries |
| I | Reconciliation of Retained Earnings Available for Dividend Declaration |

METRO RETAIL STORES GROUP, INC.

SUPPLEMENTARY SCHEDULE OF FINANCIAL ASSETS DECEMBER 31, 2022

| | Number of shares | | |
|--|------------------|-------------------|-----------------|
| | or principal | | |
| Name of Issuing entity and association | amount of bonds | Amount shown in | Income received |
| of each issue | and notes | the balance sheet | or accrued |
| Cash and cash equivalents | | | |
| Wealth Development Bank | ₽1,175,881,726 | ₽1,175,881,726 | |
| Land Bank of the Philippines | 1,137,828,544 | 1,137,828,544 | |
| Development Bank of the Philippines | 920,142,727 | 920,142,727 | |
| Philippine National Bank | 648,367,545 | 648,367,545 | |
| Bank of the Philippine Islands | 515,956,652 | 515,956,652 | |
| Security Bank | 152,594,603 | 152,594,603 | |
| Others | 611,811,205 | 611,811,205 | |
| | 5,162,583,002 | 5,162,583,002 | ₽40,126,984 |
| Short-term Investment | | | |
| Various | - | - | 19,628,701 |
| Receivables | | | |
| Third parties | 682,401,888 | 682,401,888 | |
| Related parties | 120,897,945 | 120,897,945 | |
| Rentals | 81,238,183 | 81,238,183 | |
| Others | 109,213,736 | 109,213,736 | |
| | 993,751,752 | 993,751,752 | - |
| | ₽6,156,334,753 | ₽6,156,334,753 | ₽59,755,685 |

METRO RETAIL STORES GROUP, INC.

SUPPLEMENTARY SCHEDULE OF AMOUNTS RECEIVABLE FROM DIRECTORS, OFFICERS, EMPLOYEES, RELATED PARTIES, AND PRINCIPAL STOCKHOLDERS (OTHER THAN RELATED PARTIES)

DECEMBER 31, 2022

| | | | | | | Balance | |
|----------------------|------------|-----------|-----------|---------|-------------|------------|--|
| | Balance at | | | | | at the end | |
| Name and Designation | beginning | | Amounts | | | of the | |
| of debtor | of period | Additions | collected | Current | Not Current | period | |
| N/A | N/A | N/A | N/A | N/A | N/A | N/A | |

METRO RETAIL STORES GROUP, INC.

SUPPLEMENTARY SCHEDULE OF AMOUNTS RECEIVABLE FROM RELATED PARTIES WHICH ARE ELIMINATED DURING THE CONSOLIDATION OF FINANCIAL STATEMENTS DECEMBER 31, 2022

| | Receivable | Payable | | |
|---------------------------------------|------------|---------|------------------------|--|
| | Balance | Balance | Current Portion | |
| Total Eliminated Receivables/Payables | N/A | N/A | N/A | |

SUPPLEMENTARY SCHEDULE OF LONG-TERM DEBT DECEMBER 31, 2022

Long-term Debt

| | | Amount shown under | Amount shown under |
|--------------------|-------------------|--------------------------|--------------------|
| | | caption "current portion | caption "long-term |
| Title of Issue and | Amount authorized | of long-term" in related | debt" in related |
| type of obligation | by indenture | balance sheet | balance sheet |
| Term Loan | ₽3,000,000,000 | ₽130.208.334 | ₽2,850,878,173 |

SUPPLEMENTARY SCHEDULE OF INDEBTEDNESS TO RELATED PARTIES (LONG-TERM LOANS FROM RELATED COMPANIES) DECEMBER 31, 2022

Indebtedness to related parties (Long-term loans from Related Companies)

| Name of related party | Balance at beginning of period | Balance at end of period |
|-----------------------|--------------------------------|--------------------------|
| N/A | N/A | N/A |

SUPPLEMENTARY SCHEDULE OF GUARANTEES OF SECURITIES OF OTHER ISSUERS DECEMBER 31, 2022

Guarantees of Securities of Other Issuers

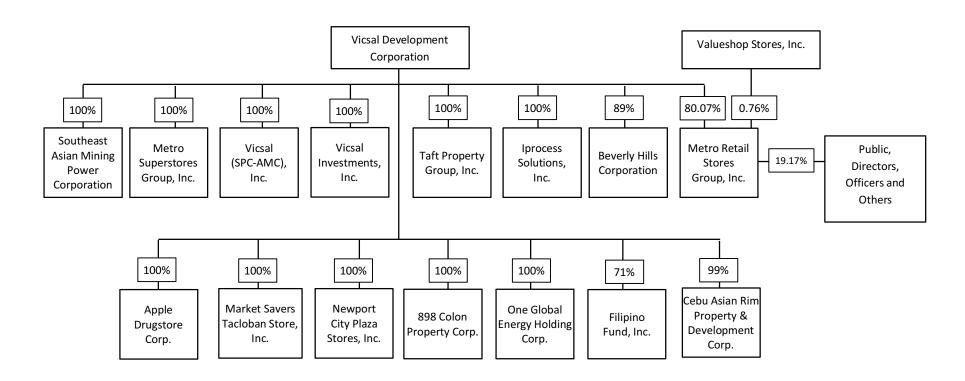
| Name of issuing entity of securities guaranteed by the company for which this statement is filed | Title of issue of each class of securities guaranteed | Total amount guaranteed and outstanding | Amount owned by person for which statement is file | Nature of guarantee |
|--|---|---|---|---------------------|
| N/A | N/A | N/A | N/A | N/A |

SUPPLEMENTARY SCHEDULE OF CAPITAL STOCK DECEMBER 31, 2022

| | | | Capital Stock | | | |
|------------------|----------------|-----------------|-----------------|-----------------|--------------|--------|
| | | Number of | | | | _ |
| | | shares issued | Number of | | | |
| | | and | shares reserved | | | |
| | | outstanding as | for options | | | |
| | Number of | shown under | warrants, | Number of | Directors, | |
| | shares | related balance | conversion and | shares held by | officers and | |
| Title of Issue | authorized | sheet caption | other rights* | related parties | employees | Others |
| | | | | | | |
| Common Shares | 10,000,000,000 | 3,282,303,000 | 136,152,230 | 2,652,950,871 | 38,357,011 | - |
| Preferred Shares | - | - | - | - | _ | _ |
| | 10,000,000,000 | 3,282,303,000 | 136,152,230 | 2,652,950,871 | 38,357,011 | _ |

^{*}Including treasury shares

MAP SHOWING THE RELATIONSHIPS BETWEEN AND AMONG THE COMPANIES IN THE GROUP, ITS ULTIMATE PARENT COMPANY AND CO-SUBSIDIARIES DECEMBER 31, 2022



SUPPLEMENTARY SCHEDULE OF RETAINED EARNINGS AVAILABLE FOR DIVIDEND DECLARATION DECEMBER 31, 2022

| Unappropriated Retained Earnings, beginning | ₽2,371,901,941 |
|--|----------------|
| | |
| Less: Deferred tax assets that reduced the amount of income tax expense | 613,021,758 |
| | |
| Unappropriated Retained Earnings as adjusted, beginning | 1,758,880,183 |
| | |
| Net income during the period closed to Retained Earnings | 917,274,074 |
| | |
| Add: Non-actual/unrealized income net of tax | |
| Amount of provisions for deferred tax during the year that increased the | |
| amount of tax expense | 25,914,581 |
| Net income Actual/Realized | 943,188,655 |
| Less: | |
| Treasury shares | (207,150,258) |
| Dividend declarations during the period | _ |
| | (207,150,258) |
| Unanage winted Datained Famines, as adjusted, anding | D2 404 010 F00 |
| Unappropriated Retained Earnings, as adjusted, ending | ₽2,494,918,580 |
| | |



SyCip Gorres Velayo & Co. 6760 Ayala Avenue 1226 Makati City Philippines Tel: (632) 8891 0307 Fax: (632) 8819 0872 ey.com/ph

INDEPENDENT AUDITOR'S REPORT ON COMPONENTS OF FINANCIAL SOUNDNESS INDICATORS

The Stockholders and the Board of Directors Metro Retail Stores Group, Inc. Vicsal Building, Corner of C.D. Seno and W.O. Seno Streets Guizo, North Reclamation Area, Mandaue City, Cebu

We have audited in accordance with Philippine Standards on Auditing, the financial statements of Metro Retail Stores Group, Inc. (the Company) as at December 31, 2022 and 2021 and for each of the three years in the period ended December 31, 2022, and have issued our report thereon dated March 31, 2023. Our audits were made for the purpose of forming an opinion on the basic financial statements taken as a whole. The Supplementary Schedule on Financial Soundness Indicators, including their definitions, formulas, calculation, and their appropriateness or usefulness to the intended users, are the responsibility of the Company's management. These financial soundness indicators are not measures of operating performance defined by Philippine Financial Reporting Standards (PFRSs) and may not be comparable to similarly titled measures presented by other companies. This schedule is presented for the purpose of complying with the Revised Securities Regulation Code Rule 68 issued by the Securities and Exchange Commission, and is not a required part of the basic financial statements prepared in accordance with PFRSs. The components of these financial soundness indicators have been traced to the Company's financial statements as at December 31, 2022 and 2021 and for each of the three years in the period ended December 31, 2022 and no material exceptions were noted.

SYCIP GORRES VELAYO & CO.

Ma. Génalin Q. Arevalo

Partner

CPA Certificate No. 108517

Tax Identification No. 224-024-926

The Genelin a. aneval

BOA/PRC Reg. No. 0001, August 25, 2021, valid until April 15, 2024

SEC Partner Accreditation No. 108517-SEC (Group A)

Valid to cover audit of 2021 to 2025 financial statements of SEC covered institutions SEC Firm Accreditation No. 0001-SEC (Group A)

Valid to cover audit of 2021 to 2025 financial statements of SEC covered institutions BIR Accreditation No. 08-001998-123-2023, January 25, 2023, valid until January 24, 2026 PTR No. 9369773, January 3, 2023, Makati City

March 31, 2023



SUPPLEMENTARY SCHEDULE OF FINANCIAL SOUNDNESS INDICATORS DECEMBER 31, 2022

| Ratio | Formula | | 2022 | 2021 |
|-----------------------|--|----------------------------------|--------|--------|
| Current Ratio | Total current assets divided by total cur | rrent liabilities | 2.34 | 1.71 |
| | Total current assets | D12 242 112 147 | | |
| | Total current liabilities | ₽12,243,113,147 5,236,024,002 | | |
| | Current ratio | 2.34 | | |
| | Current rado | 2.34 | | |
| Acid test ratio | Quick assets (total current assets less n | nerchandise inventories and | 1.17 | 0.71 |
| | other current assets) divided by total co | urrent liabilities | | |
| | Total current assets | ₽12,243,113,147 | | |
| | Merchandise inventories | 5,495,332,780 | | |
| | Other current assets | 630,372,608 | | |
| | Quick assets | 6,117,407,759 | | |
| | Total current liabilities | 5,236,024,002 | | |
| | Acid test ratio | 1.17 | | |
| Debt-to-equity ratio | Total net debt (debt less cash and cash equity | equivalents) divided by total | (0.24) | (0.02) |
| | Debt | ₽2,981,086,507 | | |
| | Cash and cash equivalents | 5,162,583,002 | | |
| | Net debt | (2,181,496,495) | | |
| | Total equity | 9,060,990,596 | | |
| | Debt-to-equity ratio | (0.24) | | |
| Asset-to-equity ratio | Total assets divided by total equity | | 2.51 | 2.38 |
| | Total assets | ₽22,739,012,073 | | |
| | Total equity | 9,060,990,596 | | |
| | Asset-to-equity ratio | 2.51 | | |
| | | | | |

SUPPLEMENTARY SCHEDULE OF FINANCIAL SOUNDNESS INDICATORS DECEMBER 31, 2022

| Net income | Ratio | Formula | | 2022 | 2021 |
|--|-------------------|--|----------------|--------|--------|
| Net income | Interest rate | EBITDA divided by finance cost | | 5.12 | 2.60 |
| Provision for income tax 315,440,285 Interest and other financing 523,494,595 Charges 1,756,208,954 (60,965,124) EBIT 1,695,243,830 Depreciation and amortization 984,516,127 EBITDA 2,679,759,957 Finance costs 523,494,595 Interest rate coverage ratio 5.12 Return on equity Net income divided by average total equity 10.64% -3.8 | coverage ratio | | | | |
| Interest and other financing charges | | | ₽917,274,074 | | |
| Charges | | | 315,440,285 | | |
| Interest Income | | • | 523,494,595 | | |
| Interest Income | | charges | | | |
| EBIT | | | | | |
| Depreciation and amortization 984,516,127 EBITDA 2,679,759,957 Finance costs 523,494,595 Interest rate coverage ratio 5.12 Return on equity Net income divided by average total equity 10.64% -3.8 Net income P917,274,074 Total equity CY 9,060,990,596 Total equity PY 8,173,297,791 Average total equity 8,617,144,193 Return on equity 10.64% Return on assets Net income divided by average total assets 4.35% -1.5 Net income P917,274,074 Total assets CY 22,739,012,073 Total assets PY 19,435,755,516 | | | | | |
| EBITDA 2,679,759,957 Finance costs 523,494,595 Interest rate coverage ratio 5.12 | | | | | |
| Finance costs 523,494,595 Interest rate coverage ratio 5.12 | | | | | |
| Net income divided by average total equity 10.64% -3.8 | | EBITDA | | | |
| Net income divided by average total equity 10.64% -3.8 Net income P917,274,074 Total equity CY 9,060,990,596 Total equity PY 8,173,297,791 Average total equity 10.64% Return on equity 10.64% Return on assets Net income divided by average total assets 4.35% -1.5 Net income P917,274,074 Total assets CY 22,739,012,073 Total assets PY 19,435,755,516 | | Finance costs | 523,494,595 | | |
| Net income ₱917,274,074 Total equity CY 9,060,990,596 Total equity PY 8,173,297,791 Average total equity 8,617,144,193 Return on equity 10.64% Net income divided by average total assets 4.35% -1.5 Net income ₱917,274,074 -1.5 Total assets CY 22,739,012,073 -1.5 Total assets PY 19,435,755,516 | | Interest rate coverage ratio | 5.12 | | |
| Total equity CY | Return on equity | Net income divided by average total equity | | 10.64% | -3.81% |
| Total equity PY | | Net income | | | |
| Average total equity 8,617,144,193 Return on equity 10.64% Return on assets Net income divided by average total assets 4.35% -1.5 Net income ₱917,274,074 22,739,012,073 22,739,012,073 19,435,755,516 Total assets PY 19,435,755,516 19,435,755,516 | | Total equity CY | 9,060,990,596 | | |
| Return on equity 10.64% Return on assets Net income divided by average total assets 4.35% -1.5 Net income ₱917,274,074 22,739,012,073 22,739,012,073 Total assets PY 19,435,755,516 19,435,755,516 | | Total equity PY | 8,173,297,791 | | |
| Return on assets | | Average total equity | 8,617,144,193 | | |
| Net income ₱917,274,074 Total assets CY 22,739,012,073 Total assets PY 19,435,755,516 | | Return on equity | 10.64% | | |
| Total assets CY 22,739,012,073 Total assets PY 19,435,755,516 | Return on assets | Net income divided by average total assets | | 4.35% | -1.56% |
| Total assets PY 19,435,755,516 | | Net income | ₽917,274,074 | | |
| | | Total assets CY | 22,739,012,073 | | |
| Average total assets 21,087,383,795 | | Total assets PY | 19,435,755,516 | | |
| | | Average total assets | 21,087,383,795 | | |
| Return on assets 4.35% | | | 4.35% | | |
| Net profit margin Net income divided by revenue | Net profit margin | Net income divided by revenue | | 2.41% | -1.02% |
| Net income ₽917,274,074 | | Net income | ₽917,274,074 | | |
| Revenue 38,101,661,412 | | Revenue | · | | |
| Net profit margin 2.41% | | Net profit margin | 2.41% | | |

COVER SHEET

| | | | | | | | | | | | | | | | | | | | SEC | Regis | tratio | n Nu | mber | | | | | | |
|--------|-----|-----|------|--------------|-------|--------------|-------|----|-------|-------|--------|------|--------------|--------|-------|-------|---------|--------|-----|-------|--------|------|-------|--------|-------|--------|---------|-------|-------|
| | | | | | | | | | | | | | | | | | | | C | S | 2 | 0 | 0 | 3 | 1 | 5 | 8 | 7 | 7 |
| | | | | | | | | | | | | | | | | | | | | | | | | | | | | | |
| \neg | | | | N | AN | | E | т | • | 1 | L | | s | Т | o | R | E | S | | G | R | 0 | Ü | P | Г | Γ | ı | N | C |
| М | E | T | R | O | | R | E | T | A | | L | | 3 | • | | | L | | | G | | | | | | | | | |
| | | | | | | | | | | | | | | | | | | | | | | | | | | | | | |
| _ | | | | | | | | | _ | | | | | | | | | | | _ | | | | | | T | | | T |
| | | | | | | | | | | | | | | | | | | _ | | | | | | | | | | | L |
| | | | | | | | | | | | | | | | | | | | | | | | | | | | | | |
| RI | NC | IPA | LO | FFIC | CE (| No./ | | | | | City / | | / Pro | | | | | | | | | _ | | Ι., | 1 | _ | _ | | |
| V | ı | C | S | A | L | | В | L | D | G., | | C | O | R | N | E | R | | O | F | | C | · | D | Ŀ | | | | L |
| s | E | N | O | | Α | N | D | | w | | o | | | s | E | N | o | | S | T | R | E | E | T | S | , | | | |
| | | | | | | | | L | | | | | | | | | | _ | | | | Γ | T | 1 | T., | T | Τ. | | T |
| G | U | 1 | Z | Ο, | | N | O | R | T | H | | R | E | C | L | A | M | A | T | I | O | N | | A | R | E | A | , | |
| М | A | N | D | A | U | E | | C | ı | Т | Y | | | | | | | | | | | | | | | | | | |
| | | | Face | Type | | | | | | | | Den: | artme | nt rec | าแก้ก | the | renor | t | | | | Se | econo | ary L | icen: | se Ty | pe. If | Appli | cable |
| | | A | C | Тур | R | | | | | | | БСР | | | | 1 | 7 | • | | | | | | N | T | A | | 7 | |
| | | | | | |] | | | | | | | | _ | | | | | | • | | | | _ | _ | | J | | |
| _ | _ | | 0 | | . Cme | ii 0 d | droon | | | c o | MF | _ | N Y | _ | | | _ | | 10 | N | _ | | Mo | bile N | umb | er | | _ | |
| CO | rn | | | any's | | | | | eta | il. | | | (03) | | | _ | | | 7 | | | | | N/ | A | | | | |
| CU | T p | 014 | 100 | .p | | . | | | • | | | | • | | | | | | | | | | | | | | | | |
| | | | | | | | | _ | | _ | _ | _ | | A 4" | " | | 10- | | _ | | | Eic | cal V | ear (N | Mont | h / Da | ıv) | | |
| _ | | | No | of S | | older | S | | _ | ٦ | | | nual M | | | | | _ | 7 | | | F 13 | _ | 12/3 | _ | 11 00 | '77 | | |
| L | | | | _ | 24 | | | | - | | L | r II | St F | | шу | 01 1 | VIA | | ١ | L | | | | | | | | | |
| | | | | | | | | | | | | | T PE | _ | | _ | | _ | _ | | | | | | | | | | |
| | | | | | | | | Ti | ne de | signa | ited c | | t pers | | | be ar | n Offic | cer of | | | | | ber/s | | | ħ.A. | obile l | Vumh | er |
| | 3.7 | | | f Con | | | | | 7 | 1,: | noo | _ | Email nan | | | netr | ore | | | | | | 336: | 5 | | 1414 | N | | |
| | V | inc | ent | E . ' | IOI | nan | eng | 3 | | lv1 | nce | | nan ail.p | | iw.I | ICLI | OIC | | 16 | | , | | , | | | | | • | |

CONTACT PERSON'S ADDRESS

Vicsal bldg., Corner of C.D. Seno & W.O. Seno Sts., Guizo, North Reclamation Area, Mandaue City, Cebu

NOTE 1: In case of death, resignation or cessation of office of the officer designated as contact person, such incident shall be reported to the Commission within thirty (30) calendar days from the occurrence thereof with information and complete contact details of the new contact person designated

designated.
2: All Boxes must be properly and completely filled-up. Failure to do so shall cause the delay in updating the corporation's records with the Commission and/or non-receipt of Notice of Deficiencies. Further, non-receipt of Notice of Deficiencies shall not excuse the corporation from liability for its deficiencies.



SEC FORM - I-ACGR

INTEGRATED ANNUAL CORPORATE GOVERNANCE REPORT

| 1. | For the fiscal year ended: 2021 | |
|----|---|--|
| 2. | SEC Identification Number: CS200315877 3 | . BIR Tax Identification No.: 226-527-915 |
| 4. | Exact name of issuer as specified in its charter | : METRO RETAIL STORES GROUP, INC. |
| 5. | Cebu, Philippines Province, Country or other jurisdiction of incorporation or organization | 6. (SEC Use Only) Industry Classification Code: |
| 7. | Vicsal Building, corner of C.D Seno and W.O City, Cebu, Philippines Address of principal office | Seno Sts., Guizo, North Reclamation Area, Mandaue 6014 Postal Code |
| 8. | (032) 236-8390 Issuer's telephone number, including area coo | le |
| 9. | Former name former address, and former fis- | cal year, if changed since last report. |

MJ

COMPLIANT/

NON-

COMPLIANT
The Board's Governance Responsibilities

stakeholders. competitiveness and profitability in a manner consistent with its corporate objectives and the long-term best interests of its shareholders and other Principle 1: The company should be headed by a competent, working board to foster the long-term success of the corporation, and to sustain its

| Recommendation 1.1 | CONTRACTOR SOLVERSIBLE IN CONTRACTOR | | 大学 からからない からから 日本 |
|--|--------------------------------------|---|---|
| 1. Board is composed of directors with | Compliant | Third Amended Manual of Corporate | |
| collective working knowledge, experience | се | Governance of the Company ("AMCG"). | |
| or expertise that is relevant to the | | Article IV. (A) | |
| company's industry/sector. | | | |
| 2. Board has an appropriate mix of | Compliant | 1) The Corporation should be headed by a | |
| competence and expertise. | | × | |
| Directors remain qualified for their positions | ons Compliant | ım sc | |
| individually and collectively to enable | | Ind | |
| them to fulfill their roles and responsibilities | es | competitiveness, growth and | |
| and respond to the needs of the | | profitability in a marrier consistent with | |
| organization. | | term best interests of its shareholders and | |
| | | stakeholders. | |
| | | 2) In the election of the members of its | |
| | | Board of Directors, the Corporation | |
| | | standards: | |
| | | a) The Board should be composed of | |
| | | directors with a collective working | |
| | | knowledge, experience or expertise | |
| | | that is relevant to the Corporation's | |
| | | industry. The Board should always | |
| | | ensure that it has an appropriate mix | |
| | | of competence and expertise | |

and that its members remain qualified for their positions individually and collectively to enable it to fulfill its roles and responsibilities and respond to the needs of the organization based on the evolving business environment and strategic direction.

The Board consists of seven (7) members of which two (2) are independent directors.

| Name | Position |
|-----------------------------------|-------------|
| 1. Frank S. Gaisano | Chairman |
| 2. Jack S. Gaisano | Director |
| 3. Edward S. Gaisano Director | Director |
| 4. Margaret G. Ang | Director |
| 5. Manuel C. Alberto | Director |
| 6. Guillermo L. | Independent |
| Parayno, Jr. | Director |
| 7. Ricardo Nicanor N. Independent | Independent |
| | |

Messrs. Frank S. Gaisano, Jack S. Gaisano, Edward S. Gaisano, and Ms. Margaret G. Ang have served their respective offices since the incorporation of the Company on August 2003. Mr. Manuel C. Alberto was elected as Director on December 17, 2018, and assumed the position effective January 1, 2019. The independent directors, Mr. Guillermo L. Parayno, Jr. and Mr. Ricardo

Call

Nicanor N. Jacinto, were elected on July 16 and 27, 2015, respectively. All 7 Board Members were re-elected to the Board during the Annual Stockholders' Meeting held last May 7, 2021, and subsequently on the latest Annual Stockholders' Meeting held last May 6, 2022.

2021 Board Of Directors – Brief Description and Experience

of AB Capital & Investment Corporation, Vicsal of Pacific Mall Corporation. He is also a Director Science degree in Civil Engineering, which he of directors since 2003. He holds a Bachelor of Company's Chairman and Chief Executive and HTLand, Inc. Additionally, he is a Trustee of Development Corporation, Filipino Fund, Inc., Presently, Mr. Gaisano also serves as Chairman in 1978, and is a board-certified civil engineer. received from the Cebu Institute of Technology Officer since 2012 and has served on the board Corporation, Taft Punta Engaño Property Inc Vicsal Foundation, Incorporated. Frank S. Gaisano, 64, has been the Property Venture Development

Jack S. Gaisano, 68, has been a Director of the Company since 2003. He received a Bachelor of Science degree in Chemical Engineering from the University of San Carlos, Cebu City in 1976 and is a board-certified chemical engineer. He currently also serves as Chairman and President of Taft Property Venture

Development

Corporation

3

and Midland Development Corporation. He is the President of HTLand, Inc. He is also a Director of Vicsal Development Corporation and Pacific Mall Corporation.

and Alabang, Inc. and Hyundai Southern Mindanao, Inc. He is a Director of Taft and President of Vicsal Development since 1980. Mr. Gaisano is currently Chairman been a board-certified Doctor of Medicine Cebu Chamber of Commerce & Industry. Corporation and former President of the Property Venture Development Corporation Development Bank Corporation, Hyunda Corporation. He is also Chairman of Wealth Director of the Company since 2003. He has Society of Fellows of the Institute of Corporate Additionally, Mr. Gaisano is a member of the Edward S. Gaisano, 66, has served as a the President of Pacific Mall

Margaret G. Ang. 70, has served as Director of the Company since 2003 and its Corporate Secretary until July 26, 2015. Ms. Ang received a Bachelor of Science degree, major in Accounting (1974, Cum Laude), from the University of San Carlos, Cebu City and is a certified public accountant. She currently serves as Director, Corporate Secretary and Treasurer of Vicsal Development Corporation, Taft Property Venture Development Corporation and Vicsal Securities & Stock Brokerage, Inc. Ms. Ang is also the President of



Filipino Fund, Inc. and of Grand Holidays, Inc. Additionally, she serves as a Director of Manila Water Consortium, Inc. and as a Trustee of Vicsal Foundation, Incorporated.

election/appointment as President and Chief effective Store Manager of Stroud's Linen, USA. Business Unit Head (2013-2015) & VP of Management (1998) from the Asian Institute of earned his Bachelor of Arts in Communication Operating Officer, he served as the Company's Director of the Company, and appointed as Operations (2001-2010) of Rustan Supercenters. Philippine FamilyMart Inc. (2014-2018), VP & served as President & General Manager of Management. Before joining the Company, he USA and obtained his Master's degree in (1989) from Santa Clara University, California Chief Merchandising and Marketing Officer. He December 17, 2018, and assumed the position President and Chief Operating Officer, on Manager of Pilipinas Makro Inc.(1998-2001) and National Operation Director of Jollibee Manuel C. Alberto, 56, was elected as Corp January (2010-2013), Store 2019. Before General

Ricardo Nicanor N. Jacinto, 61, was elected as an independent Director of the Company on July 27, 2015. He obtained his Master's Degree in Business Administration from Harvard University in 1986. Mr. Jacinto is the Chairman of SBS Philippines Corporation and Chairman and Independent Director of Maybank ATR Kim Eng Capital Partners, Inc. He is a Director of Torre Lorenzo Development

Maybank Maybank ATR Kim Eng Securities, Corp., Ayala 2011). During the last two years of his tenure at Corporate Directors (2013-2017) and Managing previously served as CEO of the Institute of Virata School of Lecturer of University of the Philippines – CE Institute of Corporate Directors, and a General Assurance Philippines, Inc., He is a Company Limited, and Etiqa Life and Habitat for Humanity as its Chief Executive Director Trustee of the Judicial Reform Initiative and Corporation, he was seconded to and Securities (Thailand) Ayala Independent Business. Mr. Jacinto Corporation (1997-Director Public inc.,

also the Chairman and CEO of E-Konek Company on July 16, 2015. Mr. Parayno is elected as an independent Director of the Pilipinas, Inc. and the Director and Vice distribution, Chairman of Philippine Veterans Bank. He Commissioner of Customs from 1992 to several Asian Development Bank Missions Farms, Inc. Previously, Mr. Parayno led Chairman & President of Bagong Silang Consultancy Internal Revenue from 2002-2005 relating to Trade Facilitation and served as technology 1998, and Commissioner of the Bureau of also Guillermo L. Parayno, Jr., 73, was President of and taxation, Services on logistics and customs, the information, and Parayno the



| Compliant AMCG, Article IV, (A), 2. b. The Board should be composed majority of non-executive directors possess the necessary qualification effectively participate and help se objective, independent judgmen corporate affairs and to substan proper checks and balances. Composition of the Board: Name of Director Type of Director (ED – Executive Director) (INED – Non-Executive Director) Frank S. Gaisano ED Edward S. Gaisano NED Ang Jack S. Gaisano NED Ang Jack S. Gaisano NED Manuel C. Alberto Guillermo L. Ricardo Nicanor ID and NED | AMCG AMCG AMCG Name Compo Name Ricara N. Jack: Alber Guille Paray Ricara |
|--|---|
| AMCG, Article IV, (A), 2. b. The Board should be composed majority of non-executive directors possess the necessary qualification effectively participate and help se objective, independent judgmen corporate affairs and to substan proper checks and balances. Composition of the Board: Name of Director Type of Director (ED – Executive Director) (NED – Non-Executive Director) Frank S. Gaisano ED Edward S. NED Margaret G. NED Manuel C. Alberto Guillermo L. ID and NED Parayno, Jr. ID and NED Ricardo Nicanor ID and NED N. Jacinto | b. The Board should be composed of a majority of non-executive directors who possess the necessary qualifications to effectively participate and help secure objective, independent judgment of corporate affairs and to substantiate proper checks and balances. Composition of the Board: Name of Director Type of Director (ED - Executive Director) (NED - Non-Executive Director) (NED - Non-Executive Director) (NED - NeD NE |
| should be composed non-executive directors e necessary qualification participate and help se independent judgmen affairs and to substan ecks and balances. Type of Director (ED - Executive Director) (NED - Non-Executive Director) (NED - NED | should be composed of a non-executive directors who e necessary qualifications to participate and help secur independent judgment or affairs and to substantiate seks and balances. Type of Director (ED - Executive Director) (NED - Non-Executive Director) (NED - NeD NE |
| + + 0 = 1 0 | |

| on board diversity. | Recommendation 1.4 | 3. Company has relevant annual continuing for all directors. | | | Company has an orientation program for first time directors. | and Manual on Corporate Governance a policy on training of directors. |
|--|--------------------|--|--|--|--|---|
| Complaint AMCG, Article IV, 2 d) Board diversity shall be a | | Compliant The members of the Board of Directors and the Corporate Officers attended the Company's Annual Corporate Governance Training for the year 2021 on September 27, 2021 conducted by the Institute of Corporate Directors duly accredited by the Securities and Exchange Commission. | https://edge.pse.com.ph/openDiscViewer.do?edge_no=c44q6q8q8dq7d224efdfc15ec263q54d | See PSE Disclosure http://edge.pse.com.ph/openDiscViewer.do?ed ge_no=0b1991e5204c29af3318251c9257320d#sth ash.DrQFajOx.dpbs | Compliant All directors have complied with SEC Memorandum Circular No. 20, series of 2013 and SEC Memorandum Circular No. 2, series of 2015. | c) First time directors are required to attend an orientation program to be provided by a training provider duly accredited by the Commission and all directors are required to attend an annual continuing training to be provided by such accredited training provider. The courses for the orientation program and continuing training shall comply with the applicable SEC rules and regulations. |
| | | | | | | |

5

| 1 | | | |
|--|---------------------------------------|--|---|
| | worked with Sycip Salazar Hernandez | | |
| | Gaisano Group in May 2003, he has | | |
| | Metro Gaisano Group of Companies. | | |
| | Development Corporation and the | | |
| | General Counsel of Vicsal | | |
| | Cebu City. He is presently the Group | | |
| | from the University of San Carlos in | | |
| | (1988, Magna Cum Laude) degrees | | |
| | Bachelor of Science in Accountancy | | |
| | his Bachelor of Laws (1994) and | | |
| | Secretary on July 27, 2015. He earned | | |
| | appointed as the Corporate | | |
| | Vincent E. Tomaneng, 54, was | | |
| | | | |
| | member of the Board. | | |
| | The Corporate Secretory is not a | | |
| | the position of Compliance Officer. | | |
| | Marie C. Puno-dela Peña assumed | | |
| | On February 1, 2022, Atty. Theresa | | the Board of Directors. |
| | Tara Tsarina B. Perez-Retuya. | Compliant | 3. Corporate Secretary is not a member of |
| | Officer of the Cornoration is Attv | | individual from the Compliance Officer. |
| | Tomanena, while the Compliance | Compliant | Corporate Secretary is a separate |
| | The Corporate secretary of the | Compliant | Board is assisted by a Corporate Secretary. |
| 在中心是一次在1990年,他是1990年,在中国的发展,并由新疆的国际设计,1990年,1990年,1990年, | No. william | The Control of the Co | Recommendation 1.5 |
| | | | achieving its objectives. |
| | | | board diversity and reports on progress in |
| | | | measurable objectives for implementing its |
| | | | 1. Company has a policy on and discloses |
| | | TO A THE THE PROPERTY OF THE PARTY OF THE PA | Optional: Recommendation |
| | Directors. | | |
| | the Corporation's Board of | | |
| | and election of the members of | | |
| | consideration in the nomination | | |
| | | | |

| 4. Corporate Secretary attends training/s on corporate governance. | |
|--|--|
| Compliant | |
| The Corporate Secretary attended the Company's Annual Corporate Governance Iraining for the year 2021 on September 27, 2021 conducted by the Institute of Corporate Directors duly accredited by the Securities and Exchange Commission. | & Gatmaitan Law Offices as a Senior Associate (1997 to 2003) and with Sycip Gorres Velayo & Co., CPA's as a Tax Supervisor (1988 to 1996). He is presently the Director and Corporate Secretary of Filipino Fund, Inc. from 2014, and Corporate Secretary of HTLand, Inc. from 2014, a Director of Pacific Mall Corporation from 2010, and the Vice-President-External of Vicsal Foundation, Incorporated since February 2021. |
| | |

| | 4. | | ω | | 2. | - | Rec | - | Opt |
|-------------|---|--|--|--|---|--|--------------------|--|------------------------------|
| | Compliance Officer attends training/s on corporate governance. | | Compliance Officer is not a member of the board. | Vice President or an equivalent position with adequate stature and authority in the corporation. | Compliance Officer has a rank of Senior | Board is assisted by a Compliance Officer. | Recommendation 1.6 | Corporate Secretary distributes materials for board meetings at least five business days before scheduled meeting. | Optional: Recommendation 1.5 |
| | Compliant | | Compliant | Compliant | Non- | Compliant | | Compliant | |
| Commission. | The Compliance Officer attended the Company's Annual Corporate Governance Training for the year 2021 on September 27, 2021 conducted by the Institute of Corporate Directors duly accredited by the Securities and Exchange | Compliance Officer need not have the rank of Senior Vice-President or an equivalent position, but he/she must be able to faithfully comply with his/her duties and responsibilities. | AMCG, Article IV, (C), 14 Appoint a Compliance Officer. The | On February 1, 2022, Atty. Theresa Marie C. Puno-dela Peña assumed the position of Compliance Officer. | Perez-Retuya. | The Compliance Officer of the Corporation is Atty. Tara Tsarina B. | | | |
| | | | | Senior Vice-President or an equivalent position so long as she is able to comply with her duties and responsibilities as Compliance Officer. | The Compliance Officer of the Compliance Officer of the rank of | | | | |

| | 1. Directors act on a fully informed basis, in good faith, with due diligence and care, and in the best interest of the company. | Principle 2: The fiduciary roles, responsibilities and account other legal pronouncements and guidelines should be cle Recommendation 2.1 | |
|---|---|---|--|
| ress manage undertake er create aware on. On May 5 toard of Dire and ratified lanual on [the "AN" | on 13 April 2015, the Board of Directors has adopted the Company's Manual on Corporate Governance, which aims to institutionalize the principles of good corporate governance (i.e. fairness, accountability, and transparency) in the entire organization (the "Manual"). In the Manual, the Company recognizes that corporate governance is a necessary | Principle 2: The fiduciary roles, responsibilities and accountabilities of the Board as provided under the law, the company's articles and by-laws, and other legal pronouncements and guidelines should be clearly made known to all directors as well as to stockholders and other stakeholders. Recommendation 2.1 | |

| 10 |
|--------|
| m |
| 0 |
| T |
| Form |
| Form |
| 1 |
| - |
| Þ |
| 0 |
| I-ACGR |
| |
| |
| 5 |
| ă |
| 2 |
| O |
| SQ. |
| 21 |
| 0 |
| g |
| 20 |
| 2 |
| 7 |
| |
| |
| |
| |

| | | | _ | |
|--|--|--|---|---|
| | 2. Board oversees and monitors the implementation of the company's business objectives and strategy. | Board oversees the development, review and approval of the company's business objectives and strategy. | Recommendation 2.2 | |
| | Compliant | Compliant | | |
| Periodically evaluate and monitor the implementation of such policies, strategies, and programs, including the business plans, operating budgets and Management's overall performance. | Provide sound strategic policies and guidelines to the Corporation on major capital expenditures. Approve and oversee the development of the Corporation's business objectives, strategies, and programs in order to sustain the Corporation's long-term viability and strength. | AMCG, Article IV (C) (2) | THE REAL PROPERTY OF THE PARTY | compliance with Securities and Exchange Commission (SEC) Memorandum Circular No. 19 Series of 2016, (the "Code of Corporate Governance for Publicly Listed Companies") The Corporation's Second Amended Manual on Corporate Governance was approved by the Board of Directors on November 12, 2019. Subsequently, in compliance with SEC Memorandum Circular No. 24, series of 2019, the Company has approved on June 9, 2020 its Third Amended Manual on Corporate Governance. |
| | | | · · · · · · · · · · · · · · · · · · · | |

| Supplement to Recommendation 2.2 1. Board has a strategy execution process that floralitates effective management performance and is attnoted to the company's business environment, and culture. Stopplement to Recommendation 2.2 Compliant vision, mission and care values. WISION STATEMENT VISION STATEMENT VISION STATEMENT VISION STATEMENT VISION STATEMENT VISION STATEMENT WISION - VALUES To delight MRSGI customer experience through operational excellence Experience through operational excellence MISSION - VALUES To delight MRSGI customers with products and services that give the best value for money in exciting ways MICG, Article IV. (C) (7) AMCG, Article IV. (C) (7) The Board shall establish an effective proframance management framework |
|--|
|--|

| | Recommendation 2.4 1. Board ensures and adopts an effective succession planning program for directors. | Recommendation 2.3 1. Board is headed by a competent and Capalified Chairperson. | |
|--|--|--|---|
| Compliant | Compliant | Compliant | |
| The Board, through its Nomination & Compensation Committee, ensures that there is a succession plan for the CEO, President & COO, and senior executives. The Nomination and Compensation Committee shall recommend a succession plan for board members and senior officers and establish a formal and transparent procedure for developing a policy on remuneration of directors and officers to ensure that their compensation is consistent with the Company's culture, strategy and the business environment in which it operates, and which shall be commensurate to corporate and individual performance. The remuneration policy should be alligned with the long-term interest of the Corporation and should specify the relationship between | AMCG, Article V, (B), (4) | Mr. Frank S. Gaisano, the Chairman of the Board of Directors, is highly competent and qualified. | Management, and the personnel's performance are at par with the standards set by the Board and Senior Management. |
| | | | |

D

| Please refer to Article V, (B), (4) of the AMCG. | Compliant | Optional: Recommendation 2.5 1. Board approves the remuneration of senior executives. | |
|--|-----------|--|-----|
| of qualified and competent directors and officers. A portion of the remuneration of executive directors may be structured or be based on corporate and individual performance. The Corporation shall establish formal and transparent procedures for the development of a policy on executive remuneration or determination of remuneration levels for individual directors and officers, which shall be prepared by the Nomination and Compensation Committee. No director should participate in deciding on his remuneration. | Compliant | 3. Directors do not participate in discussions or deliberations involving his/her own remuneration. | (2) |
| The levels of remuneration of the Corporation should be sufficient to be | Compliant | Board adopts a policy specifying the relationship between remuneration and performance. | N.3 |
| AMCG, Article IV. (I) REMUNERATION OF DIRECTORS AND OFFICERS | Compliant | Recommendation 2.5 1. Board aligns the remuneration of key officers and board members with longterm interests of the company. | 31 |
| remuneration and performance. | | | |

| .6 | 5. | 4. | ω | 2 | Rec | 2 |
|---|---|--|--|--|---|--|
| Board has a process for identifying the quality of directors that is aligned with the strategic direction of the company. | Board nomination and election policy includes an assessment of the effectiveness of the Board's processes in the nomination, election or replacement of a director. | Board nomination and election policy includes how the board shortlists candidates. | Board nomination and election policy includes how the company accepted nominations from minority shareholders. | Board nomination and election policy is disclosed in the company's Manual on Corporate Governance. | Recommendation 2.6 1. Board has a formal and transparent board nomination and election policy. | Company has measurable standards to align the performance-based remuneration of the executive directors and senior executives with long-term interest, such as claw back provision and deferred bonuses. |
| Compliant | Compliant | Compliant | Compliant | Complaint | Compliant | |
| days before the Annual Stockholders' Meeting, the Nomination and Compensation Committee shall accept, pre-screen, and | | qualifications of all individuals nominated to the Board and other appointments that | (3) members and one (1) of whom must be an independent director, to | 1) The Board shall create a Nomination and Compensation Committee | AMCG, Article V.(B) NOMINATION AND COMPENSATION COMMITTEE | |

| shortlist all candidates nominated to become a member of the Board in accordance with the qualifications of a director. In the evaluation of the nominees, the Committee shall consider whether the candidates: |
|---|
|---|

- a) Possess the knowledge, skills, experience, and particularly in the case of non-executive directors, independence of mind given their responsibilities to the Board and in light of the Corporation's business and risk profile.
- Have a record of integrity and good repute.

 Have sufficient time to carry out their

0

responsibilities.

Have the ability to promote
a smooth interaction
between board members.

The Nomination and Compensation Committee may engage the services of professional search firms or other external sources when searching for candidates to

S

| RPT policy encompasses all entities within the group, taking into account their size, structure, risk profile and complexity of operations. | RPT policy includes appropriate review and approval of material RPTs, which guarantee fairness and transparency of the transactions. | system governing related party transactions (RPTs) and other unusual or infrequently occurring transactions. | Recommendation 2.7 1. Board has overall responsibility in ensuring | | Optional, Recommendation to 2.6 | | |
|---|--|--|---|---|--|--|------------|
| Compliant | Compliant | | Compliant | | 2000年 1000 1000 1000 1000 1000 1000 1000 | | |
| This is echoed under the functions of the Audit and Risk Committee as provided under the AMCG, Article V | Related Party Transactions and other unusual or infrequently occurring transactions, particularly those which pass certain thresholds of materiality. | Formulate and implement policies and procedures that would ensure the integrity and transparency of | AMCG, Article IV, (C)(9) | | | 3) The Nomination and Compensation Committee shall fully disclose all relevant and material information on individual board members and key executives to evaluate their experience and qualifications, and assess any potential conflicts of interest that might affect their judgment. | the Board. |
| | | | | The Company deems that this is not necessary. | 一方のから できる かんとのなるとのは、これのはのはないないないないないないないないないないないないないないないないないない | | |

| \geq |
|--------|
| - |
| 4 |
| - |
| 0 |
| _ |

Related Party Transactions Functions

- a. Evaluates on an ongoing basis subsequent among existing relations between and and changes in relationships identified, counterparties to ensure that all regulators; reports to should be reflected in the relevant parties, Related Party Transactions vise versa) are captured. Related (from non-related to related and relationships with counterparties Transactions are monitored, and Related Parties are continuously businesses the Related changes Board
- D. Evaluates all material Related Party Transactions to ensure that these are not undertaken on more favorable economic terms (e.g. price, commissions, interest rates, fees, tenor, collateral requirement) to such related parties than similar transactions with non-related parties under similar circumstances and that no corporate or business resources of

DA

| v. An assessment of whether the proposed Related | |
|---|--|
| iv. The availability of other sources of comparable products or services; and | |
| iii. The benefits to the Corporation of the proposed Related Party Transaction: | |
| ii. The material facts of the proposed Related Party Transaction, including the proposed aggregate value of such transaction; | |
| i. The Related Party's relationship to the Corporation and interest in the transaction; | |
| Committee takes into account, among others, the following: | |
| reputational risk issues that may arise as a result of or in connection with the transactions. In evaluating Related Party Transactions, the | |
| the Corporation are misappropriated or misapplied, and to determine any potential | |

| transactions with other related |
|--------------------------------------|
| Corporation's affiliation or |
| could arise as a result of the |
| such policies, and conflicts that |
| interest that are inconsistent with |
| managing material conflicts of |
| information on the approach to |
| disclosure should include |
| potential conflicts of interest. The |
| policies on conflicts of interest or |
| Transactions exposures, and |
| Corporation's Related Party |
| authorities relating to the |
| regulating and supervising |
| pro |
| disclosure is made, and/or |
| c. Ensures that appropriate |
| |
| |
| |
| |
| and exercise due diligence |
| overy system in |
| an effective price |
| that the Corporation has |
| Committee shall ensure |
| circumstances. The |
| under similar |
| ed |
| Ò |
| are comparable to the |
| terms and conditions that |
| Party Transaction is on |

| | | | difficulties, filose filatineed to be | |
|---|---|-----------|---|---------|
| | Please refer to the Corporation's Amended Policy on Related-Party Transactions to comply with Securities and Exchange Commission (SEC) Memorandum Circular No. 10, series of 2019 dated Sentember 5, 2019 | Compliant | 1. Board clearly defines the threshold for disclosure and approval of RPTs and categorizes such transactions according to those that are considered de minimis or transactions that need not be reported or according to the second those that need to be | , |
| - 1000 1000 1000 1000 1000 1000 1000 10 | (2) 10 mm 1 | | Supplement to Recommendations 2.7 | - |
| | | | | |
| | Transactions policies and procedures. | | | |
| | review of Related Party | | | |
| | and reporting Related Party | | | |
| | monitoring, measuring, controlling, | | | |
| | the system for identifying. | | | |
| | f. Oversees the implementation of | | | |
| | audit process. | | | |
| | periodic independent review or | | | |
| | of exposures are subject to a | | | |
| | rela | | | |
| | e. Ensures that transactions with | | | |
| | all related parties. | | | 2 0 - 2 |
| | the total amount of exposures to | | | |
| | to each related party, as well as | | | |
| | status and aggregate exposures | | | |
| | Directors on a regular | | | |
| | d. Reports to the Board of | | | - |
| | parties. | | | |
| | | | | |

disclosed, and those that need prior SEC Form - 1-ACGR * Updated 21Dec2017

DIN

| among others, the following duties and functions: 1. Implement a process for the selection of directors who can add value and contribute independent judgment to the formulation of sound corporate strategies and policies. | | the Chief Executive Officer (CEO) and the heads of the other control functions (Chief Risk Officer, Chief Compliance Officer and Chief Audit Executive). |
|---|-----------|--|
| shall conduct itself with honesty and integrity in the performance of | Compliant | 2. Board is primarily responsible for assessing the performance of Management led by |
| To insure a high standard of best practices for the Corporation, its shareholders and stakeholders, the Board, in close coordination with the Corporation's Officers and Managers. | | heads of the other control functions (Chief Risk Officer, Chief Compliance Officer and Chief Audit Executive). |
| DUTIES AND FUNCTIONS | | Chief Executive Officer (CEO) and the |
| AMCG, Article IV, (C) | Compliant | Recommendation 2.8 1. Board is primarily responsible for approving |
| | Compliant | 2. Board establishes a voting system whereby a majority of non-related party shareholders approve specific types of related party transactions during shareholders' meetings. |
| https://edge.pse.com.ph/openDiscViewer.do?edge_no=d6abe1996e709ed2efdfc15ec263a54d | | shareholder approval. The aggregate amount of RPTs within any twelve (12) month period should be considered for purposes of applying the thresholds for disclosure and approval. |

| Corporation. | promo | manag | key | retirem | far as I | succes | shareh | and a | Manag | progra | effecti | manag | honest | Appoi |
|--------------|-------------------------|------------------------------|-------------------------|----------------------------------|-------------------------------------|-----------------------------------|--------------------------|---------------------------------|-----------------------------|---------------------------|-------------------------------|-------------------------------|-----------------------------|----------------------------------|
| ration. | promote dynamism in the | management succession and to | key officers as part of | retirement age for directors and | far as practicable, a policy on the | succession plan shall include, as | shareholders' value. The | and a continued increase in the | Management to ensure growth | program for directors and | effective succession planning | management officers. Adopt an | honest and highly motivated | Appoint competent, professional, |

×

 Approve the selection and assess the performance of Management led by the Key Officers.

The Board shall establish an effective performance management framework that will ensure that the Management, and the personnel's performance are at par with the standards set by the Board and Senior Management.

ŏ

14. Appoint a Compliance Officer.
The Compliance Officer need not



| | effective operations; reliable, | | | |
|-----|--|-----------|--|----|
| | achievement of the Corporation's | | | |
| | provide reasonable assurance on the | | Management, members and shareholders. | -1 |
| | of Directors and Management, to | | potential conflict of interest of the | |
| | ected by the | | | |
| | Internal Control – the process | Compliant | 2. The internal control system includes a | N |
| | XXX | | | _ |
| | DEFINITION OF TERMS | | | |
| | | | internal control system is in place. | |
| | AMCG, Article II | Compliant | Board oversees that an appropriate | _ |
| とは、 | · · · · · · · · · · · · · · · · · · · | | Recommendation 2.10 | 70 |
| | | | | |
| | Management. | | | |
| | standards set by the Board and Senior | | | |
| | performance are at par with the | | | _ |
| | Management, and the personnel's | | Board and Senior Management. | |
| | nat will er | | is at par with the standards set by the | |
| | performance management | | that ensures that personnel's performance | |
| | The Board shall establish an effective | Compilari | 2. Board establishes an effective | _ |
| | | Compliant | | آد |
| | the Key Officers. | | set by the bodia and settlot management. | |
| | Approve the selection and assess the | | performance is at par with the standards | |
| | | | that ensures that Management's | |
| | AMCG, Article IV.(C) (7) | | performance management framework | |
| | | Compliant | Board establishes an effective | |
| | | | Recommendation 2.9 | 70 |
| | colles et le respectatorimes. | | | |
| | Chiles and responsibilities | | | |
| | position, but ne/sne must be able | | | _ |
| | President or an equivalent | | | _ |
| | have the rank of Senior Vice- | | | |

M

complete and timely financial and management information: and compliance with applicable laws, regulations and the Corporation's policies and procedures;

AMCG, Article IV (C) (6)

DUTIES AND FUNCTIONS OF THE BOARD:

Adopt a system of check and balance within the Board. A regular review of the effectiveness of such system should be conducted to ensure the integrity of the decision-making and reporting processes at all times. There should be a continuing review of the Corporation's internal control system in order to maintain its adequacy and effectiveness.

AMCG, Article IV (E)

INTERNAL CONTROL RESPONSIBILITIES OF THE BOARD

The Board shall oversee that an appropriate internal control system is in place, including setting up a mechanism for monitoring and managing potential conflicts of interest of Management, the Board members, and shareholders.

| ures that | The Rock which |
|-----------|----------------|
|-----------|----------------|

| 1 | ١ |
|---------|---|
| ö | 1 |
| E C | |
| 1 | l |
| ò | ł |
| ACGR | ١ |
| | I |
| Updated | - |
| ď. | 1 |
| 21 | 1 |
| 1Dec20 | |
| 17 | |

| Executive Officer ("CEO") and President/Chief Operating Officer ("COO") who are ultimately accountable for the Corporation's organizational and operational controls. 2) Selection of the persons who possess the ability, integrity and expertise essential for the positions of Chairman/CEO and | The minimum internal control mechanisms for the performance of the Board's oversight responsibility shall include: 1) Definition of the duties and responsibilities of the Chairman/Chief | financial and operational information, the effectiveness and efficiency of operations, the safeguarding of assets, and compliance with laws, rules, regulations and contracts. |
|---|--|--|

| | SEC Form - LACGR + Indated 310er 2017 |
|--|---------------------------------------|
| and processes are designed to | |
| insures that | |
| and efficient internal control | |
| | |
| management in establishing and | |
| The Audit and Risk Committee is | |
| AMCG, Article V (A) (1) | |
| 6) Approval the Corporation's Internal Audit Charter. | |
| succession plan. | |
| management and | |
| | |
| compensation | |
| conflict of interest | |
| о - | |
| ion's | |
| 5) Review of the | |
| management officers. | |
| competent | |
| qualified and | |
| appointment of | |
| 4) Selection and | |
| appointments. | |
| Evaluation of proposed senior management | |
| President/COO. | |
| | |

SEC Form -I-ACGR * Updated 21Dec2017

Page 31 of 115

| | Implement a sound enterprise risk management (ERM) framework to effectively identify, monitor, assess, and manage key business risks. In this connection, the Board shall be responsible for defining the Corporation's level of risk tolerance and provide oversight over its risk management policies and | Compliant | 2. The risk management framework guides the board in identifying units/business lines and enterprise-level risk exposures, as well as the effectiveness of risk management strategies. |
|------------------|---|-----------|---|
| | AMCG, Article IV (C), (15) DUTIES AND FUNCTIONS OF THE BOARD: | Compliant | Board oversees that the company has in place a sound enterprise risk management (ERM) framework to effectively identify, monitor, assess and manage key business risks. |
| 語が行いのなどのが、これのでは、 | | | Recommendation 2.11 |
| | Please refer to the functions of the Audit and Risk Committee under Article V (A) of the AMCG. | Compliant | 3. Board approves the Internal Audit Charter. |
| | provide assurance in areas including reporting and monitoring compliance with laws, regulations, and internal policies, efficiency and effectiveness of operations, and safeguarding of assets. AMCG, Article X (1) The Corporation shall establish and implement an adequate and effective internal control system and an enterprise risk management framework in the conduct of its business, taking into account its size, risk profile, and complexity of operations. | | |
| | | | |

procedures.

have the following functions under the AMCG: The Audit and Risk Committee shall

Risk Oversight Functions

- estimate its possible effect and becoming a reality and shall Assess the probability of each risk
- strategies to reduce the chance of harm and failure, or minimize major risks. Identify practical managing and controlling the Define losses if the risk becomes real. the strategies

Ö

and policies. Oversee the implementation of the risk management strategies

0

a developing and oversight, (iii) uniform of risks, (ii) well-defined risk management plan which designing and implementing risk manage prioritized risks, processes of assessing risks and management goals, objectives contains the following elements: Develop a formal enterprise risk (i) common language or register strategies

Φ

- Oversee the implementation of the enterprise risk management plan through a Management Risk Oversight Committee. The Committee conducts regular discussion on the Corporation's prioritized and residual risk exposures based on regular risk management reports and assesses how the concerned units or offices are addressing and managing these risks.
- Evaluates the risk management plan to ensure its continued relevance, comprehensiveness and effectiveness. The Committee revisits defined risk management strategies, looks for emerging or changing material exposures, and stays abreast of significant development that seriously impact the likelihood of harm or

| ÷· |
|---|
| appetite levels and risk tolerance limits. Review at least annually the Corporation's risk appetite levels and risk tolerance limits based on changes and developments in the business, the regulatory framework, the external economic and business environment, and when major events occur that are considered to have major impacts on the Corporation. Assess the probability of each identified risk becoming a reality and estimates its possible significant financial impact and likelihood of occurrence. Priority areas of concern are those risks that are the most likely to occur and to impact the performance and stability of the Corporation and its stakeholders. Provides oversight over Management's activities in market liquidity, operational, legal and |

A

other risk exposures of the Corporation. This function includes regularly receiving information on risk exposures and risk management activities from Management.

k. Report to the Board on a regular basis, or as deemed necessary, the Corporation's material risk exposures, the actions taken to reduce the risks, and recommend further actions or plans, as necessary.

AMCG Article X, (4)

The Corporation shall have a separate risk management function to identify, assess and monitor key risk exposures. The risk management function involves the following activities, among others:

- a) Defining a risk management strategy.
- b) Identifying and analyzing key risks exposure relating to economic, environmental, social and governance factors and achievement of the organization's strategic objectives.

| www.metroretail.com.ph | Compliant | Board Charter serves as a guide to the directors in the performance of their functions. |
|---|-----------|---|
| Please refer to the Corporation's Code of Conduct for Directors and Senior Management. | Compliant | Recommendation 2.12 1. Board has a Board Charter that formalizes and clearly states its roles, responsibilities and accountabilities in carrying out its fiduciary role. |
| g) Monitoring and evaluating the effectiveness of the organization's risk management processes. | | |
| f) Communicating and reporting significant risk exposures including business risks (i.e., strategic, compliance, operational, financial and reputational risks), control issues and risk mitigation plan to the Audit and Risk Committee. | | |
| e) Developing a risk mitigation plan for the most important risks to the Corporation, as defined by the risk management strategy. | | |
| d) Establishing a risk register with clearly defined, prioritized and residual risks. | | |
| c) Evaluating and categorizing each identified risk using the Corporation's predefined risk categories and parameters. | | |

SEC Form - I-ACGR * Updated 21Dec2017

| Optional: 2 1. Company has a policy on granting loans to directors, either forbidding the practice or ensuring that the transaction is | Additional 1. Board has a clear insider trading policy. | 3. Board Charter is publicly available and posted on the company's website. |
|---|--|---|
| Compliant | Compliant | Compliant |
| Please refer to the Corporation's Code of Conduct for Directors and Senior Management. | Please refer to the Corporation's Code of Conduct for Directors and Senior Management. Further, this insider tradling policy is contained in the Guidelines on Transactions concerning MRSGI shares issued on February 4, 2016. | |
| | THE PARTY OF THE P | |

respect to audit, risk management, related party transactions, and other key corporate governance concerns, such as nomination and Principle 3: Board committees should be set up to the extent possible to support the effective performance of the Board's functions, particularly with remuneration. The composition, functions and responsibilities of all committees established should be contained in a publicly available Committee

| | integrity in the performance of, | | |
|--|--|-----------|---|
| | shall conduct itself with honesty and | | |
| | Corporation's Officers and Managers, | | |
| | Board, in close coordination with the | | |
| | stockholders and stakeholders, the | | |
| | practices for the Corporation, its | | applicable laws and regulations. |
| | To insure a high standard of best | | processes, and compliance with |
| | | | control system, internal and external audit |
| | DUTIES AND FUNCTIONS | | company's financial reporting, internal |
| | | | enhance its oversight capability over the |
| | AMCG, Article IV, C | Compliant | 1. Board establishes an Audit Committee to |
| 大大大大大大大大大大大大大大大大大大大大大大大大大大大大大大大大大大大大大大 | 世 | | Recommendation 3.2 |
| | | | |
| | Investment Committee | | |
| | Committee | | |
| | Compensation | | |
| | 3. Nomination and | | |
| | Committee | | |
| | Governance | | |
| | 2. Corporate | | |
| | Committee | | responsibilities. |
| | 1. Audit and Risk | | the optimal performance of its roles and |
| | Board Committees: | | focus on specific board functions to aid in |
| | The Corporation has the following | Compliant | 1. Board establishes board committees that |
| 一年 のからない かんしょう はいかい かんしゅう 大きの | | | Recommendation 3.1 |

| and fun | among |
|------------|-------------|
| functions: | others, |
| | the |
| | following o |
| | duties |

10) Constitute an Audit Committee and such other committees it deems necessary to assist the Board in the performance of its duties and responsibilities.

Please refer to the constitution of the Audit and Risk Committee and its functions under AMCG, Article V. (A)

- responsible for overseeing the The Audit and Risk Committee is effectiveness of operations, and systems and processes are adequate, establishing and maintaining an sateguarding of assets. laws, regulations, and internal in areas including reporting and designed to provide assurance efficient senior monitoring compliance framework. It ensures management efficiency internal effective, contro that ¥<u>i</u>th and and
- The Audit and Risk Committee shall be responsible for the oversight of the Corporation's Enterprise Risk Management system to ensure its functionality and effectiveness.

2)



| 5 | 732 | |
|--------|--------|--|
| 0 | mond a | |
| | 1-1-6 | |
| 0 | CGR | |
| , | | |
| pource | ndated | |
| 270 | 215 | |
| | 7017 | |
| | | |

| of the Audit and Risk Committee should be an independent director, and should not be the Chairperson of the Board or any other committees. At least one member of the committee must have relevant thorough knowledge and experience on risk management. 4) The committee shall have the following functions: a. Audit Functions b. Risk Oversight Functions c. Related Party Transactions Functions | |
|--|--|
| | |
| of the Audit and Risk Committee should be an independent director, and should not be the Chairperson of the Board or any other committees. At least one member of the committee must have relevant thorough knowledge and experience on risk management. | |
| of the Audit and Risk Committee should be an independent director, and should not be the Chairperson of the Board or any other committees. At least one member of the committee must have relevant thorough | |
| of the Audit and Risk Committee should be an independent director, and should not be the Chairperson of the Board or any | |
| independent directors. The chair of the Audit and Risk Committee should be an independent | |
| independent directors. The chair | |
| majority of whom shall be | |
| preferably have accounting and finance backgrounds. | |
| shall consist of three (3) non- executive directors, who shall | |
| 3) The Audit and Risk Committee | |

M

SEC Form - I-ACGR * Updated 21Dec2017

Supplement to Recommendation 3.2

| 38 |
|-----------|
| 0 |
| Form |
| 1 |
| I-ACGR |
| |
| Updated |
| 21Dec2017 |

| Optional: Recommendation 3.2 | 2. Audit Committee conducts regular meetings and dialogues with the external audit team without anyone from management present. | | auditor. | Audit Committee approves all non-audit Services conducted by the external |
|--|--|--|--------------------------|---|
| かれる の は ない | Compliant | | | audit Compliant |
| | AMCG, Article V, (A), (4)(a) (o) As far as practicable, the Audit and Risk Committee shall endeavour to meet with the Board at least every quarter without the presence of the CEO or other management team members, and periodically meets with the head of the internal audit. | Evaluate and determine the non-audit work, if any, of the external auditor, and review periodically the non-audit fees paid to the external auditor in relation to their significance to the total annual income of the external auditor and to the Corporation's overall consultancy expenses. The Audit and Risk Committee shall disallow any non-audit work that will conflict with his duties as an external auditor or may pose a threat to his independence. The non-audit work, if allowed, should be disclosed in the Corporate Governance Report. | AUDIT AND RISK COMMITTEE | AMCG. Article $V_r(A)_r(4)(a)(n)$ |
| | | | | |

| independent director. |
|---|
| The Governance Committee shall consist of three (3) directors, one of whom shall be an |
| Committee is tasked with ensuring compliance with and proper observance of corporate governance principles and practices. |
| AMCG, Article V. (C) GOVERNANCE COMMITTEE |
| necessary. |
| FUNCTIONS OF THE AUDIT AND RISK COMMITTEE: (f) Organize and oversee the internal Audit Department, and recommends the appointment and/or grounds for approval of an Internal Audit Head, as well as approve the terms and conditions for internal audit services, if |
| AMCG, Article V. (A). (a) (f) |
| March 12, 2021 June 16, 2021 October 15, 2021 October 29, 2021 |
| In 2021, the Audit Committee met 4 times on the following dates: |

| | | | <u>w</u> |
|----------|------------------------------|-----------------------------------|--|
| Board: | that | follo | The |
| <u>a</u> | may | wing | Con |
| | be | func | nmitt |
| | de | ion | ee |
| | that may be delegated by the | following functions, among others | The Committee shall have the |
| | ed b | ong (| have |
| | y #h | othe | + |
| | <u>Ф</u> | S | 0 |

- a) Oversees environments. strategy, as well as its said framework to ensure periodically reviews the corporate implementation of the business and regulatory complexity and business to the Corporation's size, in light of material changes that it remains appropriate framework governance
- b) Oversees the periodic performance evaluation of performance. evaluation conducts an annual self-Management, committees as well as the Board and and
- Ensures that the results of shared, discussed, that concrete action plans the Board evaluation are and

| | | mprovement. | impr | |
|------|------------|-------------|------|--|
| ð | areas | identified | the | |
| ress | to address | nplemented | impl | |
| and | | developed | ore | |

- d) Recommends continuing education and/or relevant training programs for directors.
- e) Develop, review and recommend to the Board a set of corporate governance policies and guidelines applicable to the Corporation, including the amendments or revisions to this Manual, and ensures that these are reviewed and updated regularly.
- the Corporation's implementation and effectiveness of its corporate governance, including the annual accomplishment of the scorecard on the scope, nature and extent of the actions undertaken by the corporation to meet the objectives of this Manual.



| | | compliant | Committee is an independent director. | Ċ |
|--|---|-----------|--|-------|
| committee, while the Chairperson is an ICD Fellow. | Corporate Governance Company's Corporate Governance Committee (2021) are: 1. Edward S. Gaisano - Chairman and Non-Executive Director 2. Margaret G. Ang - Member, Non-Executive Director 3. Guillermo L. Parayno, Jr Member, Independent Director 4. Ricardo Nicanor N. Jacinto - Member, Independent Director 5. Manuel C. Alberto - Member, Executive Director | Compliant | Corporate Governance Committee is composed of at least three members, all of whom should be independent directors. | io io |
| | status on issues related to the Corporate social responsibility, public policy and philanthropy, and those affecting the name, reputation and goodwill of the Corporation. | | | |

Committee is an independent director. SEC Form - 1-ACGR * Updated 21Dec2017

| | | | effectiveness. | be responsible for the oversight of a company's Enterprise Risk Management system to ensure its functionality and | Board establishes a separate Board Risk Oversight Committee (RROC) that should | at least twice during the year. | Optional: Recommendation 3.3. | |
|--|---|---|--|---|--|---------------------------------|-------------------------------|--|
| | | | | | Compliant | | The second second | |
| d) Develop a formal enterprise risk management plan which contains the following elements: | c) Oversee the implementation of the risk management strategies and policies. | b) Define the strategies for managing and controlling the major risks. Identify practical strategies to reduce the chance of harm and failure, or minimize losses if the risk becomes real. | a) Assess the probability of each risk becoming a reality and shall estimate its possible effect and cost. | The Audit and Risk Committee is tasked, among others, to: | AMCG, Article V, (A), (4), (b) | | | |
| | | | | | | | | Gaisano, is not an independent director, but has relevant background, knowledge, skills, and/or experience in the area of corporate governance being a member of the Society of Fellows of the Institute of Corporate Directors. |

| S |
|---------------|
| \Box |
| 0 |
| 70 |
| 0 |
| ž |
| 3 |
| 1 |
| - |
| 1 |
| ~ |
| Š |
| ٠, |
| ∞ |
| |
| por |
| $\overline{}$ |
| O |
| α. |
| 므 |
| a |
| a |
| |
| 2 |
| bd |
| Q |
| Dec2 |
| P. |
| \simeq |
| 9 |
| - |

| improve risk strategies, processes and measures. | management strategies, and (v) continuing assessments to | manage prioritized risks, (iv) designing and implementing risk | processes of assessing risks and developing strategies to | management goals, objectives and oversight, (iii) uniform | (i) common language or register of risks, (ii) well-defined risk |
|--|--|--|---|---|--|

- e) Oversee the implementation of the enterprise risk management plan through a Management Risk Oversight Committee. The Committee conducts regular discussion on the Corporation's prioritized and residual risk exposures based on regular risk management reports and assesses how the concerned units or offices are addressing and managing these risks.
- Evaluates the risk management plan to ensure its continued relevance, comprehensiveness and effectiveness. The Committee revisits defined risk

Ţ)

N. C.

| loss. | impact the likelihood of harm or | development that seriously | abreast of significant | material exposures, and stays | for emerging or changing | management strategies, looks |
|-------|----------------------------------|----------------------------|------------------------|-------------------------------|--------------------------|------------------------------|
| | | | | | | |

- g) Advise the Board on its risk appetite levels and risk tolerance limits.
- ₹ on changes and developments events occur environment, and when major in the business, the regulatory and risk tolerance limits based impacts on the Corporation. considered to have major economic framework, the Corporation's risk appetite levels Review at least annually the and that business external
- Assess the probability of each identified risk becoming a reality and estimates its possible significant financial impact and likelihood of occurrence. Priority areas of concern are those risks that are the most likely to occur

| | | | ľ |
|-------------------------------------|-----------|---|-----|
| 3. Ricardo Nicanor N. Jacinto - | | | |
| 2. Margaret G. Ang - Member, | | | |
| Director | | | |
| Director, Non-Executive | | | |
| Chairman, Independent | | Chairman. | |
| 1. Guillermo L. Parayno, Jr. – | | independent directors, including the | |
| and Risk Committee (2021) are: | | members, the majority of whom should be | |
| | Complaint | 2. BROC is composed of at least three | , , |
| plans, as necessary. | | | |
| reconnitional unities actions of | | | |
| sommer than actions or | | | |
| reduce the risks, and | | | |
| exposures, the actions taken to | | | |
| the Corporation's material risk | | | |
| basis, or as deemed necessary, | | | |
| k) Report to the Board on a regular | | | |
| | | | |
| from Management. | | | |
| and risk management activities | | | |
| information on risk exposures | | | |
| | | | |
| Corporation. This function | | | _ |
| other risk exposures of the | | | |
| liquidity, operational, legal and | | | |
| managing credit, market | | | |
| Management's activities in | | | |
| j) Provides oversight over | | | |
| | | | _ |
| | | | |
| and stability of the Corporation | | | |
| and to impact the performance | | | |



| | Related parties, Related Party Transactions and changes in | | |
|--|--|-----------|---|
| | vise versa) are captured. | | |
| | (from non-related to related and | | |
| | relationships with counterparties | | |
| | are | | |
| | identified, Related Party | | |
| | Related Parties are continuously | | |
| | counterparties to ensure that all | | |
| | among businesses and | | |
| | existing relations between and | | |
| | a) Evaluates on an ongoing basis | | |
| | Corporation, and specifically: | | |
| | related party transactions of the | | |
| Committee. | The Audit and Risk Committee is | | tasked with reviewing all material related |
| The tasks of the RPT Committee are performed by the Audit and Risk | AMCG, Article V, (A), (4), (c) | Compliant | 1. Board establishes a Related Party Transactions (RPT) Committee, which is |
| | Contract of the last of the la | | Recommendation 3.5 |
| | and risk management. | | |
| | competence, and experience on risk | | experience on risk and risk management. |
| | srs. Parayno and Jac | Compliant | 4. At least one member of the BROC has |
| | | | |
| | Jr., is not a Board Chairman nor a | | committee. |
| | Committee, Mr. Guillermo L. Parayno, | | |
| | The Chairman of the Audit and Risk | Compliant | 3. The Chairman of the BROC is not the |
| | Director | | |
| | 7 | | |
| | Member Independent | | |

SEC Form - I-ACGR * Updated 21Dec2017

relationships should be reflected in the relevant reports to the Board and regulators;

- b) Evaluates all material Related requirement) to such related rates, fees, tenor, collateral more favorable economic terms these are not undertaken on Party Transactions to ensure that among others, the following: and to determine any potential misappropriated or misapplied. no corporate similar circumstances and that with non-related parties under parties than similar transactions (e.g. price, commissions, interest Committee takes into account, Related Party Transactions, the transactions. connection arise as a reputational risk issues that may resources of the Corporation are result of or in In evaluating ¥. th or business the
- The Related Party's relationship to the Corporation and interest in the transaction;
- ii. The material facts of the

| _ | _ | | |
|-------------------|----------------------|--------------|----------|
| such transaction; | proposed | Transaction, | proposed |
| iction; | proposed aggregate v |), including | Related |
| | value of | the | Party |
| | | | |

- iii. The benefits to the Corporation of the proposed Related Party Transaction;
- iv. The availability of other sources of comparable products or services; and
- An assessment of whether the Transaction is on terms and proposed Related Party Transactions. determining a fair price for and exercise due diligence in price discovery system in place Corporation has an effective Committee shall ensure that the similar to an unrelated party under to the terms generally available conditions that are comparable circumstances. Related Party
- 0 Corporation's Related **authorities** regulating information disclosure Transactions Ensures is made, and/or that appropriate relating to and supervising exposures. provided to Party the



| ഗ |
|------------------|
| - |
| E S |
| \cap |
| |
| T1 |
| ~ |
| O |
| - |
| 9 |
| ~ |
| _ |
| |
| 1 |
| |
| - |
| - |
| 70 |
| 5 |
| () |
| ~ |
| G. |
| 773 |
| ACGR |
| - |
| |
| |
| |
| ř. |
| Ċ |
| 5 |
| d U |
| Upd |
| upda. |
| Upda |
| Updat. |
| · Update |
| · Updated |
| Updated |
| Updated |
| Updated 2 |
| Updated 2: |
| 21 |
| 21 |
| 21 |
| 21 |
| 21 |
| 21 |
| 21 |
| 21 |
| Updated 21Dec20: |
| 21 |

policies on conflicts of interest or potential conflicts of interest. The disclosure should include information on the approach to managing material conflicts of interest that are inconsistent with such policies, and conflicts that could arise as a result of the Corporation's affiliation or transactions with other related parties.

on a regular basis, the status and aggregate exposures to each related party, as well as the total amount of exposures to all related parties.

d) Reports to the Board of Directors

- Pensures that transactions with related parties, including write-off of exposures are subject to a periodic independent review or audit process.
- f) Oversees the implementation of the system for identifying, monitoring, and reporting Related Party Transactions, including a periodic review of

A

| | | Related Party Transactions policies and procedures. | |
|---|-----------|--|--|
| 2. RPT Committee is composed of at least three non-executive directors, two of whom should be independent, including the Chairman. | Compliant | The members of the Company's Audit and Risk Management Committee (2021) are: 1. Guillermo L. Parayno. Jr. – Chairman, Independent Director, Non-Executive Director 2. Margaret G. Ang - Member, Non-Executive Director 3. Ricardo Nicanor N. Jacinto – Member, Independent Director, Non-Executive Director | |
| Recommendation 3.6 | ļ | | |
| All established committees have a Committee Charter stating in plain terms their respective purposes, memberships, structures, operations, reporting process, resources and other relevant information. | Compliant | Please refer to the specific functions of the Board Committees under Article V of the AMCG. | |
| Committee Charters provide standards for evaluating the performance of the Committees. | Compliant | | |
| Committee Charters were fully disclosed on the company's website. | Compliant | https://www.metroretail.com.ph/index.php/disclosures/charter-documents | |

perform their duties and responsibilities, including sufficient time to be familiar with the corporation's business. Principle 4: To show full commitment to the company, the directors should devote the time and attention necessary to properly and effectively

SEC Form - I-ACGR * Updated 21Dec2017

| | ίn | 12 | | | | | | | _ |
|--|--|--|---|--|--|--|---|--|---|
| 3 | | | | | | | 9 0 5 | 0 | ⊤. ₹ ק |
| meelings. | The directors ask the necessary questions or seek clarifications and explanations during the Board and Committee | The directors review meeting materials for all Board and Committee meetings. | | | | | conducted in accordance with the rules and regulations of the Commission. | Committees and shareholders in person or | The Directors attend and actively participate in all meetings of the Board. |
| gs. | ecto clar the E | ecto rd ar | | | | | ctec gula | ittee | ecto |
| | rs as rifica Boar | nd C | | | | | d in c | s an | in a |
| | k the tions | view | | | | | of t | dsh | ll me |
| | nec and d Cc | mee | | | | | rdan he C | areh | danc |
| | essa exp | ting | | | | | ce w | olde | act as of |
| | ttee | mate | | | | | ith # | s in p | ively the I |
| | Jestic tions | erials ys. | | | | | ું વ | ersc | Board |
| | sno | q | | | | | es | on or | ά |
| | <u>ე</u> | Ω. | | | | | | | 0 |
| | Compliant | Compliant | | | | | | | Compliant |
| | iant | iant | | | | | | | liant |
| | | | | | | | | | |
| Devote necesso perform | DUTIES / BOARD: | AMO | See http ewe | Afte in th Infor | Inde atte tran one requ | videc telec accc regul laws. | regular Board | The | AM |
| Devote the time and attention necessary to properly and effectively perform his duties and responsibilities. | DUTIES AND RESPONSIBILITIES OF THE BOARD: | AMCG, Article IV, (D), (2) | See Definitive Information Statement https://edge.pse.com.ph/openDiscViewer.do?edge_no=6b1b91868e0d09323470cea4b051ca8f | Attendance of the BOD is disclosed in the Company's Definitive Information Statement which is distributed to its shareholders. | Independent directors should always attend Board meetings. To promote transparency, the presence of at least one independent director shall be required in all its meetings. | <u> </u> | | The members of the Board should | AMCG, Article IV, (G) |
| the y to his du | . Ž | Artic | nitive dge. ?edc ea4b | ion S | dent Soard ency eper in al | nfere eren ince ince | and and a | mbe | Artic |
| time proper uties an | RESP | e <u><</u> | pse. pse. ge_n 051c | of than any's tater its st | dired me | cing cing with | spec | . O | e ∣ , |
| ne berly and | SNO | (D) | rma com o=6b | e BO Defi nent | ettor pres t dii | e SE Hr t | ctively p pecial r person | | <u>G</u> |
| and and resp | IBILIT | (2) | ph/o | D is a finitive holder | s sho gs. T enco recto ings. | cond the EC a | artic neet or | Во | |
| att effe onsik | ES C | | State Open 1868 | discle 'e ich is ers. | o pro e of c | conducted the rules EC and the | ings tpate | ard | |
| attention effectively onsibilities. | · 구 | | Statement openDiscV 1868e0d09 | osed | ould always fo promote te of at least or shall be | and lucted in rules and ind the By- | ipate in the lings of the through | shou | |
| % ♣ ₽ | <u> </u> | | ∞ < → | | 9 5 6 X | Å 9 ≥ 9 | डे कं कं | ₫ | |
| | | | | | | | | | |
| | | | | | | | | | |
| | | | | | | | | | |
| | | | | | | | | | |
| | | | | | | | | | |
| | | | | | | | | | |
| | | | | | | | | | |
| | | | | | | | | | |
| | | | | | | | | | |
| | | | <u></u> | | | | | | |
| | | | | | | | | | |

SEC Form - I-ACGR * Updated 21Dec2017

| 1. Non-executive directors concurrently serve in a maximum of five publicly-listed companies to ensure that they have sufficient time to fully prepare for minutes, challenge Management's proposals/views, and oversee the long-term strategy of the company. | |
|--|--|
| Compliant | |
| No non-executive director of the Corporation serves in more than five publicly-listed companies. AMCG, Article IV, (H) BOARD SEATS The non-executive directors of the Board should not concurrently serve as directors to more than ten (10) public companies and/or registered issuers. However, the maximum concurrent directorships shall be five (5) public companies and/or registered issuers if the director also sits in at least three (3) publicly-listed companies. | A director should devote sufficient time to familiarize himself with the Corporation's business. He should be constantly aware of and knowledgeable with the Corporation's operations to enable him to meaningfully contribute to the Board's work. He should attend and actively participate in Board and committee meetings, review meeting materials and, if called for, ask questions or seek explanation. |
| | |

SEC Form =1-ACGR • Updated 21Dec2017

| 12. |
|-------------------|
| 0 |
| Form |
| 1 |
| I-ACGR |
| |
| - |
| |
| pdated |
| Jpdated 2: |
| Jpdated 21Dec2017 |

| 4. Company requires as minimum quorum of at least 2/3 for board decisions. | 3. Board of directors meet at least six times during the year. | Company schedules board of directors' meetings before the start of the financial year. | any does not have any executive its who serve in more than two of listed companies outside of the | Optional: Principle 4 | company. | s notify the company's board epting a directorship in another | Recommendation 4.3 |
|--|--|--|--|---|--|---|--------------------|
| | In 2021, the Board met 5 times. | | Compliant No executive director of the Corporation serves in more than two (2) boards of listed companies outside of the group. | | A director should notify the Board where he is an incumbent director before accepting a directorship in another company. | Compliant AMCG , Article IV, (H), 2 nd paragraph | |
| | | | | がいかられる。 第3年代のでは、 第3年代のでは、 第3年代のできます。 第3年代のできます。 第3年代のできます。 第3年代のできます。 | | | |

| rinciple 5: The board should endeavor to exercise an objective and independent jus |
|---|
| <u>Ω</u> . |
| <u>~</u> |
| 5 |
| <u>:</u> |
| he |
| 0 |
| 2 |
| ž |
| S |
| 21 |
| إ |
| 0 |
| en l |
| d. |
| Q |
| 5 |
| Ĭ |
| 0 |
| 0 |
| 0 |
| Ω. |
| se |
| 0 |
| 2 |
| ŏ |
| ec |
| 4 |
| é |
| Ö |
| D |
| = |
| ğ |
| e |
| Ŏ |
| 2 |
| 0 |
| = |
| 2 |
| 9 |
| 3 |
| ne |
| 0 |
| ĭ |
| rinciple 5: The board should endeavor to exercise an objective and independent judgment on all corporate or |
| 0 |
| 5 |
| 00 |
| Q |
| e |
| 0 |
| f |
| S |
| |

| All companies covered under this Code shall have at least two (2) independent | | | |
|---|--|--------------------|--|
| Article 3 (a) The Board shall be composed of at least five (5), but not more than fifteen (15), members who are elected by the stockholders. | | | |
| Further, the Corporation is also compliant the Revised Code of Corporate Governance under Article 3 of SEC Memorandum Circular No. 6, series of 2009 which provides: | | | |
| III. NUMBER OF INDEPENDENT DIRECTORS A. All companies are encouraged to have independent directors. However, issuers of registered securities and public companies are required to have at least two (2) independent directors or at least 20% of its board size, whichever is the lesser. Provided further that said companies may choose to have more independent directors in their boards than as above required. | | | |
| GUIDELINES ON THE NOMINATION AND ELECTION OF INDEPENDENT DIRECTORS | 1. Guillermo L. Parayno, Jr. 2. Ricardo Nicanor N. Jacinto | | |
| The Corporation is compliant with Section 3 of SEC Memorandum Circular No. 16, series of 2002 which provides: | The Board has two (2) independent directors, out of the seven (7) seats. namely: | Non - Compliant | 1. The Board has at least 3 independent directors or such number as to constitute one-third of the board, whichever is higher. |
| orate attairs | e and independent judgment on all corpo | cise an objective | Principle 5: The board should endeavor to exercise an objective and independent judgment on all corporate attains |

| | Date First Elected: July 27, 2015 Date Last Elected: May 6, 2022 No. of Years Served as Director: six(6) years and ten (10) months | | |
|---|--|--------------------------------|--|
| | Ricardo Nicanor N. Jacinto – Independent Director | | |
| | Date First Elected: July 16, 2015 Date Last Elected: May 6, 2022 No. of Years Served as Director: six (6) years and ten (10) months | | |
| | Guillermo L. Parayno, Jr. – Independent Director | Compliant | 1. The independent directors serve for a cumulative term of nine years. |
| | The Company does not have any shareholder agreements, by-laws provisions, or other arrangements that constrain the directors' ability to vote independently. | Compliant | 1. Company has no shareholder agreements, by-laws provisions, or other arrangements that constrain the directors' ability to vote independently. |
| | Independent Directors submit a certification for independent directors annually. The same is submitted with the Annual Report. | Compliant | 1. The independent directors possess all the qualifications and none of the disqualifications to hold the positions. |
| directors or such number of independent directors that constitutes twenty percent (20%) of the members of the Board, whichever is lesser, but in no case less than two (2). All other companies are encouraged to have independent directors in their boards. | | Chene Jerondon B. Co And Fford | Recommendation 5.2 |

| - | Re | ώ | | 12 |
|---|--------------------|--|---|--|
| The positions of Chairman of the Board | Recommendation 5.4 | In the instance that the company retains an independent director in the same capacity after nine years, the board provides meritorious justification and seeks shareholders' approval during the annual shareholders' meeting. | | The company bars an independent director from serving in such capacity after the term limit of nine years. |
| Non- | | Not applicable | | Compliant |
| Mr. Franks S. Gaisano is the Chairman Altho | | No independent director has served in the same capacity for more than nine years. | The Board's independent directors should serve for a maximum cumulative term of nine (9) years. After which, the independent director should be perpetually barred from reelection as such in the Corporation, but may continue to qualify for nomination and election as non-independent director. In the instance that the Corporation intends to retain an independent director who has served for nine (9) years, as a non-independent director, the Board shall provide meritorious justifications/s and obtain shareholders' approval during the annual shareholders meeting. | AMCG, Article IV, (F), Independent Directors (4) INDEPENDENT DIRECTORS Term and Cessation of Independent Directorship |
| Although held by one and the same | · 在 | | | |

| | The Board Members and senior | | deliberations on the transaction. |
|--|--|-----------|---|
| | Senior Management | Compliant | transaction affecting the corporation |
| | | | Recommendation 5.6 |
| | The AMCG (VI) provides that if the positions of Chairman and CEO are not separate and matters for resolution of the Board involve the accountability of Management and there is a perceived conflict of interest in relation thereto, the Chairman shall appoint a lead director from among the independent directors to temporarily preside in the meeting to ensure the independence of the Board. | Compliant | Recommendation 5.5 1. If the Chairman of the Board is not an independent director, the board designates a lead director among the independent directors. |
| | Please refer to the delineated and specific functions of the Chairman and the Chief Executive Officer, and President and Chief Operating Officer, as enumerated under Article V of the Fourth Amended By-Laws and Article VI and VII of the AMCG. | Compliant | 2. The Chairman of the Board and Chief Executive Officer have clearly defined responsibilities. |
| person, the Corporation's Fourth Amended By-Laws and AMCG specifically delineated the functions of the Chairman and the Chief Executive Officer, and President and Chief Operating Officer, in order to provide checks and balances to ensure that the Board gets the benefit of independent views and perspectives. | and Chief Executive Officer. | Compliant | and Chief Executive Officer are held by separate individuals. |

| Mr. Guillermo Parayno, Jr., an independent director, Chairman of | | | |
|---|-----------|---|----|
| ceo or other management team members, and periodically meets with the head of the internal audit. | Compliant | The meetings are chaired by the lead independent director. | .2 |
| As far as practicable, the Audit and Risk Committee shall endeavour to meet with the Board at least every | | external auditor and heads of the internal audit, compliance and risk functions, without any executive present. | |
| AMCG, Article V, (A), (4), (a), (o) | Compliant | Recommendation 5.7 1. The non-executive directors (NEDs) have | Re |
| xxx | | | |
| which they may have a conflict or potential conflict of interest. | | | |
| decision on any matters that may come before the Board in | | | |
| stain from discu | | | |
| ××× | | | |
| manager has, or may have such interest; | | | |
| concerned director, or senior | | | |
| otherwise influencing a decision on any matter in which the | | | |
| from discussion, voting, or | | | |
| | | | |
| disclose any personal interest that they may have regarding | | | |
| managers shall at all times: | | | |
| | | | |

| | 2) Upon recommendation of the Corporate Governance Committee, the Board shall prescribe the criteria and process to determine the performance of the Board, the individual directors, | | |
|-------------|---|--|---|
| | individual members and committees. The assessment may be supported by an external facilitator. | Compliant | 5. Every three years, the assessments are supported by an external facilitator. |
| | performance of the Chairman, | Compliant | 4. Each committee conducts a self- assessment of its performance. |
| | PERFORMANCE 1) The Board should conduct an | Compliant | 3. The individual members conduct a self-assessment of their performance. |
| | ASSESSMENT OF BOARD | Compliant | The Chairman conducts a self-assessment of his performance. |
| | AMCG, Article IV. (J) | Compliant | Recommendation 6.1 1. Board conducts an annual self-assessment of its performance as a whole. |
| npetencies. | gh an assessment process. The Board should regularly sses the right mix of backgrounds and competencies. | ectiveness is throu whether it posses | Principle 6: The best measure of the Board's effectiveness is through an assessment process. The Board should regularly carry out evaluations to Principle 6: The best measure of the Board's effectiveness is through an assessment process. The Board should regularly carry out evaluations to principle 6: The best measure of the Board's effectiveness is through an assessment process. The Board should regularly carry out evaluations to principle 6: The best measure of the Board's effectiveness is through an assessment process. The Board should regularly carry out evaluations to principle 6: The best measure of the Board's effectiveness is through an assessment process. The Board should regularly carry out evaluations to principle 6: The best measure of the Board's effectiveness is through an assessment process. |
| | | Compliant | 1. None of the directors is a former CEO of the company in the past 2 years. |
| | | | |
| | the Audit and Risk Committee, and non-executive director, leads the meetings with the external and internal auditors. | | |

| | Code of Conduct for Directors and Senior Management | Compliant | Supplement to Recommendation 7.1 1. Company has clear and stringent policies and procedures on curbing and penalizing company involvement in offering, paying | |
|---|---|------------------|--|------|
| | https://www.metroretall.com.pri/ | Compliant | 3. The Code is disclosed and made available to the public through the company | |
| | The Code of Conduct for Directors and Senior Management is properly disseminated to the Board of Directors and Senior Management. | Compliant | company. 2. The Code is properly disseminated to the Board, senior management and employees. | |
| | The Board has adopted a Code of Conduct for Directors and Senior Management. | Compliant | Recommendation / 1 1. Board adopts a Code of Business Conduct and Ethics, which provide standards for professional and ethical behavior, as well as articulate acceptable and unacceptable conduct and practices in internal and external dealings of the | |
| to account the interests of all stakeholders. | h ethical standards, taking into account th | nd to apply high | | - |
| | | Compliant | 2. The system allows for a feedback | N |
| | Please refer to Article IV, (J) of the AMCG. | Compliant | Recommendation 6.2 1. Board has in place a system that provides, at the minimum, criteria and process to determine the performance of the Board, individual directors and committees. | - 20 |
| | | | | |
| | committees, and provide for a feedback mechanism from the shareholders. | | | |
| | | | | |

| 2. Board ensures the proper and efficient implementation and monitoring of compliance with company internal policies. Compliant Directors and Senior Management shall annually sign a confirmation that they have read, have complied with and will continue to comply with the Code. | Recommendation 7.2 1. Board ensures the proper and efficient implementation and monitoring of compliance with the Code of Business Conduct and Ethics. | not accept from ceholders gifts nefits not customar ital intercourse; | managers shall at all times: act honestly, fairly, ethically, and with integrity; |
|--|--|--|--|
| Management firmation that complied with mply with the | ectors and | m or give to s or other hary in normal | es: ethically, and |

Disclosure and Transparency

Principle 8: The company should establish corporate disclosure policies and procedures that are practical and in accordance with best practices

| Recommendation 8.1 | Balling St. A. S. College Co. and Taland Section 15 Co. S. College St. | F & |
|---|--|---------------------------|
| Board establishes corporate disclosure | Compliant | AMCG, Article IV, (C), 18 |
| policies and procedures to ensure a | | DUTIES AND FUNCTIONS |
| comprehensive, accurate, reliable and other timely report to shareholders and other | | |

| condition, results and business operations. Board, in close coordination with the Corporation's Officers and Managers, |
|---|
| |
| <u> </u> |

All material information about the Corporation which could affect its

| 35 |
|--------------------------------------|
| |
| C Form |
| - I-ACGR |
| |
| |
| Updated |
| |
| Updated 21Dec201 |

| Supplement to Recommendation 8.2 1. Company discloses the trading of the corporation's shares by directors, officers (or persons performing similar functions) and controlling shareholders. This includes the disclosure of the company's purchase of its shares from the market (e.g. share buy-back program). | all all officers by any any swithin | 2. Company discloses in its annual report the principal risks associated with the identity of the company's controlling shareholders; the degree of ownership concentration; cross-holdings among company affiliates; and any imbalances between the controlling shareholders' voting power and overall equity position in the company. |
|---|--|---|
| Compliant | Compliant Compliant | Compliant |
| The trading of the Corporation's shares by directors, officers (or persons performing similar functions) and controlling shareholders is duly reported to the SEC and the PSE. See Annual Report https://edge.pse.com.ph/openDiscViewer.do?edge.no=4dea9404046f3d403470cea4b051ca8f | AMCG, Article XV (4) All directors and officers shall disclose/report to the Corporation's Compliance Officer any dealing in the Corporation's shares within three (3) business days from the date of the transaction. | See Annual Report https://edge.pse.com.ph/openDiscVi ewer.do?edge no=4dea9404046f3d 403470cea4b051ca8f |
| | | |

| | 2 | | Rec | 2. | - 0 |
|--|---|---|---|---|--|
| | Company provides a clear disclosure of its policies and procedure for setting executive remuneration, including the level and mix of the same. | policies and procedure for setting Board remuneration, including the level and mix of the same. | Recommendation 8.4 1. Company provides a clear disclosure of its | Board fully discloses all relevant and material information on key executives to evaluate their experience and qualifications, and assess any potential conflicts of interest that might affect their judgment. | 1. Board fully discloses all relevant and material information on individual board members to evaluate their experience and qualifications, and assess any potential conflicts of interest that might affect their judgment. |
| | Compliant | | Compliant | Compliant | Compliant |
| The Corporation shall establish formal and transparent procedures for the development of a policy on | The levels of remuneration of the Corporation should be sufficient to be able to attract and retain the services of qualified and competent directors and officers. A portion of the remuneration of executive directors may be structured or be based on corporate and individual performance. | REMUNERATION OF DIRECTORS AND OFFICERS | AMCG, Article IV, (I) | | See Annual Report https://edge.pse.com.ph/openDiscVi ewer.do?edge_no=4deg9404046f3d 403470cea4b051ca8f |
| | | | 是一个人,然后是一个人,他们就是一个人的人,他们也是一个人的人,他们也是一个人的人的人,他们也是一个人的人的人,他们也是一个人的人的人,他们也是一个人的人,他们也是一个人的人,他们也是一个人的人,他们也是一个人的人,他们也是一个人的人,他们也是一个人的人,他们也是一个人的人,他们也是一个人的人,他们也是一个人的人,他们也是一个人的人,他们也是一个人的人们也是一个人的人们也是一个人的人们也是一个人们的人们也是一个人们的人们也是一个人们的人们也是一个人们的人们也是一个人们的人们也是一个人们的人们也是一个人们的人们也是一个人们的人们也是一个人们们的人们也是一个人们们们也是一个人们们们也是一个人们们们们们们们们们们们们们们们们们们们们们们们们们们们们们们们们们们们们 | | |

J. J.

| S |
|----------|
| - |
| 0 |
| 77 |
| 0 |
| 3 |
| 3 |
| 1 |
| _ |
| in |
| 5 |
| 2 |
| କ୍ଲ |
| 20 |
| - |
| _ |
| - |
| × |
| 1 |
| 7 |
| · · |
| a |
| 2 |
| |
| - |
| D |
| De. |
| 1Dec. |
| 1Dec20 |
| 1Dec201 |
| 1Dec2017 |

| See Annual Report https://edge.pse.com.ph/openDiscVi ewer.do?edge_no=4dea9404046f3d4 03470cea4b051ca8f | Compliant | Company discloses material or significant RPTs reviewed and approved during the year. | |
|---|-----------|---|--|
| Further, the Corporation has adopted a Policy on Related Party Transactions. | | | |
| The Corporation should disclose its policies governing Related Party Transactions. The material or significant RPTs reviewed and approved during the year should be disclosed in its Annual Corporate Governance Report. | | Related Party Transactions (Kr 18) and office unusual or infrequently occurring transactions in their Manual on Corporate Governance. | |
| AMCG, Article XV, 5 | Compliant | Recommendation 8.5 1. Company discloses its policies governing | |
| This is disclosed in the 2021 Annual Report. | Compliant | 3. Company discloses the remuneration on an individual basis, including termination and retirement provisions. | |
| executive remuneration of determination of remuneration levels for individual directors and officers, which shall be prepared by the Nomination and Compensation Committee. No director should participate in deciding on his remuneration. | | | |

| Œ |
|------------|
| |
| 773 |
| Form |
| 3 |
| 3 |
| 1 |
| - I-ACGR * |
| D |
| 0 |
| 9 |
| 70 |
| |
| - |
| 5 |
| 8 |
| 62 |
| = |
| pdated |
| N |
| 4.4 |
| C |
| Φ |
| æc2 |
| ~ |
| H |
| 7 |
| |

| SPECIFIC DUTIES AND REPONSIBILITIES OF A DIRECTOR A director shall have the following duties and responsibilities: 1) Conduct fair business transactions with the Corporation, and ensure that his personal interest does not conflict with the interests of the Corporation. The basic principle to be observed is that a director should not use his position to profit or gain some benefit or advantage for himself and/or his related interests. He should avoid situations that may compromise his impartiality. If an actual or potential conflict of interest may arise on the part of a director, he should fully and immediately disclose it and should not participate in the decision-making process. A conflict of interest shall be considered material if the director's personal or business interest is antagonistic to that of the Corporation, or stands | | | | | | their interests in transactions or any other conflict of interests. | Company requires directors to disclose |
|---|---|---|---|--|-----|---|--|
| SPECIFIC DUTIES AND REPONSIBILITIES OF A DIRECTOR A director shall have the following duties and responsibilities: 1) Conduct fair business transactions with the Corporation, and ensure that his personal interest does not conflict with the interests of the Corporation. The basic principle to be observed is that a director should not use his position to profit or gain some benefit or advantage for himself and/or his related interests. He should avoid situations that may compromise his impartiality. If an actual or potential conflict of interest may arise on the part of a director, he should fully and immediately disclose it and should not participate in the decision-making process. A conflict of interest shall be considered material if the director's personal or business interest is antagonistic to that of the Corporation, or stands | | | | | | | Compliant |
| | A conflict of interest shall be considered material if the director's personal or business interest is antagonistic to that of the Corporation, or stands | an actual or potential conflict of interest may arise on the part of a director, he should fully and immediately disclose it and should not participate in the decision-making process. | The basic principle to be observed is that a director should not use his position to profit or gain some benefit or advantage for himself and/or his related interests. He should avoid situations that may compromise his impartiality. If | 1) Conduct fair business transactions with the Corporation, and ensure that his personal interest does not conflict with the interests of the Corporation. | (1) | SPECIFIC DUTIES AND REPONSIBILITIES OF A DIRECTOR | AMCG, Article IV, D, 1. |

| All material information about the Corporation which could affect its viability or the interests of its shareholders and stokeholders should be publicly and timely disclosed. | | that occur, particularly on the acquisition or disposal of significant assets, which could adversely affect the viability or the interest of its shareholders and other stokeholders. |
|---|-----------|---|
| AMCG, Article XV. [1] | Compliant | Recommendation 8.6 Company makes a full, fair, accurate and timely disclosure to the public of every material fact or event |
| This is duly disclosed in the 2021 Annual Report. | Compliant | 1. Company discloses that RPTs are conducted in such a way to ensure that they are fair and at arms' length. |
| Article XV (2) of the AMCG Provides: The Board shall commit at all times to fully disclose material information dealings. It shall cause the filing of all required information through the appropriate Exchange mechanisms for listed companies and submissions to the SEC for the interest of its shareholders and stakeholders. Code of Conduct for Directors and Senior Management provides: The Board members and senior managers shall at all times: • Disclose any personal interest that they may have regarding any matters that may come before the Board and abstain from discussion, voting or otherwise influencing a decision on any matter in which the concerned Director or senior manager has or may have such an interest: • Abstain from discussion, voting or otherwise influencing a decision on any matters that may come before the Board in which they have a conflict or potential conflict of interest. | | |
| ocquire or gain financial advantage at the expense of the Corporation. A director who has a continuing material conflict of interest should seriously consider resigning from his position. | | |

| | | | _ |
|--|-----------|--|------------|
| <u>ewer.do?edge_no=305ebd9a609d03</u> 340de8473cebbd6407 | Compliant | 2. Company's MCG is submitted to the SEC | 124 |
| https://edge.pse.com.ph/openDiscVi | | Governance (MCG). | |
| See PSE Disclosure on Amended Manual of Corporate Governance | Compliant | Company's corporate governance policies, programs and procedures are contained in its Manual on Corporate | _ |
| | | Recommendation 8.7 | 7 0 |
| There are no shareholder agreements, voting trust agreements, confidentiality agreements, and such other agreements that may impact on the control, ownership, and strategic direction of the Corporation. | Compliant | 1. Company discloses the existence, justification and details on shareholder agreements, voting trust agreements, confidentiality agreements, and such other agreements that may impact on the control, ownership, and strategic direction of the company. | - u |
| | | Ciscolian Secommendation 8 6 | 2 |
| The Corporation did not dispose any of its assets for the year 2021. | Compliant | 2. Board appoints an independent party to evaluate the fairness of the transaction price on the acquisition or disposal of | N |
| | | | _ |
| appropriate Exchange mechanisms and submissions to the SEC. | | | |
| Management. All such information shall be disclosed through the | | | |
| and indirect remuneration of | | | |
| assets, off balance sheet transactions, | | | |
| among others, earnings results, acquisition or disposition of material | | | |
| Such information should include, | | | |

| | | | | Supplement to Recommendation 8.7 1. Company submits to the SEC and PSE an updated MCG to disclose any changes in its corporate governance practices. | 3. Company's MCG is posted on its company website. |
|--|--|--|---|---|--|
| | | () = | | Compliant II | Compliant |
| https://edge.pse.com.ph/openDiscVi ewer.do?edge_no=305ebd?a60?d03 340de8473cebbd6407 | On November 12, 2019, the Corporation approved its Second Amended Manual on Corporate Governance. Subsequently, on June 9, 2020 and in compliance with SEC Memorandum Circular No. 24, series of 2019, the Corporation adopted its Third Amended Manual on Corporate Governance. | This was disclosed to the PSE on May 30, 2017. | See PSE Disclosure on Amended Manual of Corporate Governance http://edge.pse.com.ph/openDiscViewer.do?edge_no=2e57ad90d247e22e3318251c9257320d#sthash.pieHR00e.dpbs | The Corporation has amended its Manual on Corporate Governance in order to comply with SEC Memorandum Circular No. 19 series of 2016 or the Code of Corporate Governance for Publicly-Listed Companies. | |
| | | | | | |

| 3. The Annual Report/Annual CG Report discloses that the board of directors ever do?edge no=4dec9404046 | confirming the company's full compliance with the Code of Corporate Governance and where there is non-compliance, identifies and explains reason for each | the board of directors 2. The Annual Report contains a statement Compliant See Annual Report | g. Total remuneration of each member of Compliant | f. Attendance details of each director in all directors meetings held during the | e. Biographical details (at least age, academic qualifications, date of first appointment, relevant experience, and other directorships in listed companies) of all directors | d. Dividend Policy Compliant 3234/Ucea45051ca8 | c. Non-financial performance indicators | b. Financial performance indicators Compliant 403470cea4b051ca8t | 90 | Optional: Principle 8 1. Does the company's Annual Report disclose the following information: See Annual Report Information Statement |
|---|---|---|---|--|---|--|---|--|---------------------------------|---|
| See Annual Report https://edge.pse.com.ph/openDiscVi ewer.do?edge_no=4dea9404046f3d 403470cea4b051ca8f | https://edge.pse.com.ph/openDiscVi ewer.do?edge_no=4dea9404046f3d 403470cea4b051ca8f | e Annual Report | | | |)4/Uceq45U51cg81 | er.do?edge_no=6b1b91868e0d09 | 470cea4b051ca81 | os://edge.pse.com.ph/openDiscVi | Annual Report and Definitive symation Statement |

M

| SEC |
|---------|
| Form |
| 1 |
| ACGR |
| |
| Updated |
| 21D |
| ec2017 |
| |

| See Annual Report https://edge.pse.com.ph/openDiscVi ewer.do?edge_no=4dea9404046f3d 403470cea4b051ca8f | Compliant | 5. The company discloses in the Annual Report the key risks to which the company is materially exposed to (i.e. financial, operational including IT, environmental, social, economic). | 5 |
|---|-----------|--|----|
| https://edge.pse.com.ph/openDiscVi ewer.do?edge_no=4dea9404046f3d 403470cea4b051ca8f | | contains a statement from the board of directors or Audit Committee commenting on the adequacy of the company's internal controls/risk management systems. | |
| See Annual Report | Compliant | 4. The Annual Report/Annual CG Report | 4. |
| | | financial and compliance controls) and | |

Principle 9: The company should establish standards for the appropriate selection of an external auditor, and exercise effective oversight of the same to strengthen the external auditor's independence and enhance audit quality.

| | | audit partner every tive years. | |
|--|-----------|---|--|
| AMCG, Article XII, (1) (E) | Compliant | Supplement to Recommendation 9.1 1. Company has a policy of rotating the lead | |
| The Company has not removed or changed its external auditor. | Compliant | For removal of the external auditor, the reasons for removal or change are disclosed to the regulators and the public through the company website and required disclosures. | |
| https://edge.pse.com.ph/openDiscViewer.do?edge.no=bble9d0afe8ee6285d542af6fle997b9https://edge.pse.com.ph/openDiscViewer.do?edge.no=62781f3164cefa493470cea4b051ca8f | | | |
| Please see attached the Corporation's disclosure on the Results of the 2021 and 2022 Annual Stockholders' Meeting wherein SyCip. Gorres, Velayo & Co. was reappointed as external auditor. | Compliant | 2. The appointment, reappointment, removal, and fees of the external auditor is recommended by the Audit Committee, approved by the Board and ratified by the shareholders. | |
| approving and recommending the appointment, reappointment, removal, and fees of the external auditor. The appointment, reappointment, removal and fees of the external auditor should be recommended by the Audit and Risk Committee, approved by the Board, and ratified by the shareholders. | | | |



| | The Audit and Risk Committee shall | | and monitoring the external auditor's suitability and effectiveness on an annual |
|---|--|---------------------------------|--|
| | AMCG Article V (A), (4), (a) a., c., e., k., m | Compliant | Audit Committee Charter contains the Committee's responsibility on reviewing |
| | | | |
| | recommended by the Audit and KISK | | |
| | | | |
| | reappointment, removal and fees of | | |
| | , and | | |
| | ointment, re | | |
| | and recommending the | | regulatory requirements. |
| | establish the procedure for approving | | Philippine professional and |
| | | | taking into consideration relevant |
| | should be prepared and presented to | | effectiveness of the audit process, |
| | by which the financial statements | | |
| | objective assurance on the manner | | iii. exercising effective oversight to |
| | Corporation, and provides an | | objectivity: and |
| | _ | | auditor's independence and |
| | who unde | | review and monitor the external |
| | auditor, duly accredited by the | | |
| | removal and fees of the external | | independence of external qualitors: |
| | o to | | |
| | | | Audit Committee's responsibility on: |
| | AMCG, Article V, (A) (4) (a), m. | Compliant | 1 Audit Committee Charter includes the |
| 大学はないである。日本のは、日本のは、日本のは、日本のは、日本のは、日本のは、日本のは、日本のは、 | | The second of the second second | ommondation on |
| | the same frequency. | | |
| | Corporation, should be changed with | | |
| | external auditing firm assigned to the | | |
| | | | |
| | the or changed every five (5) | | |

have the following functions:

basis

a. Assist the Board in the performance of its oversight responsibility for the financial reporting process, system of internal control, audit process, and monitoring of compliance with applicable laws, rules and regulations.

×

c. Perform oversight functions over ensure that the internal and external unrestricted access and that both auditors are given independently from each other, the Corporation's internal and personnel to enable them to records, perform their respective audit functions. properties auditors and act <u>Ω</u>

Š

e. Prior to the commencement of the audit, discuss with the external auditor the nature, scope and expenses of the audit, and ensure proper coordination if more than one audit firm is involved in the activity to secure proper coverage and minimize duplication of efforts.

X

k. Reviews the recommendations in management letter; external auditor's

m. Recommends to the Board the removal and fees of the external appointment, reappointment, should establish the procedure shareholders. For this purpose, and statements should be prepared objective assurance on the independent audit of the auditor, duly accredited by the manner by which the financial Corporation, and provides an external appointment, Commission, who undertakes an removal and fees of the external appointment, reappointment removal, and fees of the recommending the Audit and Risk Committee shareholders. the Board, and ratified by the Risk Committee, approved by recommended by the Audit and auditor presented approving auditor. should reappointment, ō and the the

XX

| | given the guidelines or policies on non- audit services, which could be viewed as impairing the external auditor's objectivity. | | Recommendation 9.3 1. Company discloses the nature of non-audit services performed by its external auditor in the Annual Report to deal with the potential conflict of interest. | Audit Committee ensures that the external Comauditor has adequate quality control procedures. | Number of the Recommendations 7.2 1. Audit Committee ensures that the external auditor is credible, competent and has the ability to understand complex related party transactions, its counterparties, and valuations of such transactions. |
|--|---|---|---|---|---|
| audit work, it any, or the external auditor, and review periodically the non-audit fees paid to the external auditor in relation to their significance to the total annual income of the external auditor and to the Corporation's overall consultancy expenses. The Audit and Risk Committee shall disallow any | The Audit and Risk Committee shall have the following functions: Evaluate and determine the non- | Compliant AMCG, Article V,(A), (4), (a), n. | Compliant No non-audit services were performed by the external auditor for 2021. | Compliant Please refer to Article V (A), (4), (a) a., c., e., k., m of the AMCG. | Compliant Please refer to Article V (A), (4), (a) a., c., e., k., m of the AMCG. |
| | | | | | |



| | 5. Name of firm: Sycip Gorres Velayo & Co. | | |
|--|--|---------------------------------|---|
| | BIR Accreditation valid until | | |
| | SEC Accreditation valid until | | |
| | Expiry date of accreditation; | | |
| | BIR Accreditation on January | | |
| | SEC Accreditation on | | |
| | OBY | | |
| | 2. Accreditation number; SEC Accreditation No. 1561- | | |
| | | | accredited by the SEC under Group A category. |
| | Name of the guidit | Compliant | Company's external auditor is duly |
| | AN PROMOTERIAN SERVICES AND | ACCURATE SCHOOL CO. | Additional Recommendation to Principle 9 |
| | No non-audit services were performed by the external auditor for 2021. | Compliant | 1. Fees paid for non-audit services do not outweigh the fees paid for audit services. |
| THE WAS CHARLES AND THE PROPERTY OF THE PARTY OF THE PART | EN DEMINISTRATING THE PROPERTY OF THE PROPERTY | Co. Verniconnection of the con- | Á |
| | Annual Corporate Governance Report. | | |
| | $rac{1}{3}$ | | |
| | may pose a threat to his | | |
| | his duties as an external auditor or | | |
| | The second state will conflict with | | |

| subjected to the SEC Oversight Assurance Review (SOAR) Inspection Program conducted by the SEC's Office of the General Accountant (OGA). Principle 10: The company should ensure that the material and reportable non-financial information, with emphasis on the management of economic, environmental, social and governance (EESC) issues of its business. which underpin sustainability and non-financial issues. 2. Company adopts a globally recognized sustainability and non-financial issues. 3. Standard/framework in reporting sustainability and non-financial issues. 4. Company adopts a globally recognized information should include, among others, earnings results, acquisition or disposition of material information should include among others, earnings results, acquisition or disposition of material and indirect remuneration of members of the Board and Management. All such information should be because of the Board and Management. 3. Sycip Gorres Velayo & Cc. has agreed to this. 3. Agreed to this. 4. Am/CG, Article XV 4. BILL III III III III III III III III II | | | | |
|--|---|---|---------------------------------|--|
| any's external auditor agreed to be led to the SEC Oversight Assurance (SOAR) Inspection Program (Ced by the SEC's Office of the circled by the SEC's Office of the circled by the SEC's Office of the circled to this. 1. The company should ensure that the material and reportable non-financial and sustainability issues are disclosed. 1. The company should ensure that the material and reportable non-financial and sustainability issues are disclosed. 1. All material information which could the corporation which could share publicly and timely disclosed. 2. The company should ensure that the material and reportable non-financial and sustainability issues are disclosed. 3. AMCG, Article XV 4. DISCLOSURE AND TRANSPARENCY in Compliant shareholders is viability or the interests of its stockholders and shareholders should be publicly and timely disclosed. 3. Such information should be publicly and timely disclosed. 3. Such information of material assets, off transactions, related party transactions, and direct and indirect remuneration of members of the Board and Manangement. All such | ব ক বেঁ | information shall be disclose through the appropriat Exchange mechanisms an submissions to the SEC. | | |
| ray's external auditor agreed to be ted to the SEC Oversight Assurance (SOAR) Inspection Program cred by the SEC's Office of the all Accountant (OGA). 1. The company should ensure that the material and reportable non-financial and sustainability issues are disclosed. In the company should ensure that the material and reportable non-financial and sustainability issues are disclosed. In the company should ensure that the material and reportable non-financial and sustainability issues are disclosed. In the company should ensure that the material and reportable non-financial and sustainability issues are disclosed. In the company should ensure that the material and reportable non-financial and sustainability issues are disclosed. In the company should affect its viability or the publicity and timely disclosed. Such information should include, camong others, earnings results, acquisition or disposition of material assets, off tensactions, and direct and indirect fremuneration of the findirect remuneration of the control of the state of the control of | <u>¥ a</u> | Board | | |
| ray's external auditor agreed to be led to the SEC Oversight Assurance (SOAR) Inspection Program cred by the SEC's Office of the all Accountant (OGA). The company should ensure that the material and reportable non-financial and sustainability issues are disclosed. Intin 17 Os. The company should ensure that the material and reportable non-financial and sustainability issues are disclosed. Intin 17 Consure of non-financial information, mphasis on the management of nic, environmental, social and rance (EESG) issues of its business, underpin sustainability. Compliant and reportable non-financial and sustainability issues are disclosed. In the company should ensure that the material and reportable non-financial and sustainability issues are disclosed. In the company should ensure that the material information about the Corporation which could affect its viability or the interests of its stockholders and shareholders. Compliant and non-financial issues. Compliant and non-financial issues. Compliant and non-financial issues. Compliant and non-financial issues. Compliant and reportable non-financial and sustainability issues are disclosed. Disclosure to this substainability issues are disclosed. Disclosure to the corporation which could affect its viability or the publicity and timely disclosed. Such include, amonag others, earnings results, acquisition or disposition of material assets, off balance sheet transportance is related. | <u> </u> | transactions, and direct an indirect remuneration of | | |
| ied to the SEC Oversight Assurance (SOAR) Inspection Program cited by the SEC's Office of the al Accountant (OGA). 1. The company should ensure that the material and reportable non-financial and sustainability issues are disclosed. 1. The company should ensure that the material and reportable non-financial and sustainability issues are disclosed. 1. The company should ensure that the material and reportable non-financial and sustainability issues are disclosed. 1. The company should ensure that the material and reportable non-financial and sustainability issues are disclosed. 1. AMCG. Article XV DISCLOSURE AND TRANSPARENCY the Corporation which could affect its viability or the interests of its stockholders and shareholders should be publicly and timely disclosed. 2. The company should ensure that the material and reportable non-financial and sustainability issues are disclosed. 1. AMCG. Article XV DISCLOSURE AND TRANSPARENCY the Corporation which could affect its viability or the interests of its stockholders and shareholders and shareholders should include, among others, ensurings restriction are the control area of t | | balance balance | | |
| any's external auditor agreed to be led to the SEC Oversight Assurance (SOAR) Inspection Program cted by the SEC's Office of the all Accountant (OGA). Company should ensure that the material and reportable non-financial and sustainability issues are disclosed. Inthus Company should ensure that the material and reportable non-financial and sustainability issues are disclosed. Inthus Compliant AMCG, Article XV DISCLOSURE AND TRANSPARENCY The Corporation which could affect its viability or the interests of its stockholders and shareholders and shareholders and the could approach the second and non-financial issues. Compliant AMCG, Article XV DISCLOSURE AND TRANSPARENCY The Corporation which could affect its viability or the interests of its stockholders and shareholders and shareholders and should be publicly and timely disclosed. Such information about some of the interest of its stockholders and shareholders and should be publicly and timely disclosed. Such information about some of the interest of its stockholders and should information about some of the interest of its stockholders and should information about some of the interest of its stockholders and should information about some of the interest of its stockholders and should information about some of the interest of its stockholders and should information about some of the interest of its stockholders and should information about some of the interest of its stockholders and should information about some of the interest of its stockholders and should information about some of the interest of its stockholders and should information about some of the interest of its stockholders and should information about some of the interest of its stockholders and should information about some of the interest of its stockholders and should information about some of the interest of its stockholders and should information about some of the interest of its stockholders and should information and should information about some of the interest of its stockholders a | ਨ <u>ਹ</u> | earnings results, acquisition of material asset | | |
| any's external auditor agreed to be led to the SEC Oversight Assurance (SOAR) Inspection Program at Accountant (OGA). 1. The company should ensure that the material and reportable non-financial and sustainability issues are disclosed. 1. All material information about the Corporation which could affect its viability or the interests of its stockholders and sustainability disclosed. 2. Compliant sycip Gorres Velayo & Co. has a greed to this. 2. Date it was subjected to SOAR inspection – November 12-23. 2018 2. Date it was subjected to SOAR inspection – November 12-23. 2018 2. Date it was subjected to SOAR inspection – November 12-23. 2018 2. Date it was subjected to SOAR inspection – November 12-23. 2018 2. Date it was subjected to SOAR inspection – November 12-23. 2018 2. Date it was subjected to SOAR inspection – November 12-23. 2018 2. Date it was subjected to SOAR inspection – November 12-23. 2018 2. Date it was subjected to SOAR inspection – November 12-23. 2018 2. Date it was subjected to SOAR inspection – November 12-23. 2018 2. Date it was subjected to SOAR inspection – November 12-23. 2018 2. Date it was subjected to SOAR inspection – November 12-23. 2018 2. Date it was subjected to SOAR inspection – November 12-23. 2018 2. Date it was subjected to SOAR inspection – November 12-23. 2018 2. Date it was subjected to SOAR inspection – November 12-23. 2018 2. Date it was subjected to SOAR inspected to SOAR | ₹ | Such information should be compared to the | | sustainability and non-financial issues. |
| any's external auditor agreed to be red to the SEC Oversight Assurance (SOAR) Inspection Program cted by the SEC's Office of the all Accountant (OGA). 1. The company should ensure that the material and reportable non-financial and sustainability. 1. The company should ensure that the material and reportable non-financial and sustainability issues are disclosed. 2. The company should ensure that the material and reportable non-financial and sustainability issues are disclosed. 2. The company should ensure that the material and reportable non-financial and sustainability issues are disclosed. 3. AMCG, Article XV 4. DISCLOSURE AND TRANSPARENCY 5. The Corporation which could affect its viability or the interests of its stockholders and the interests of its stockholders and the interests of its stockholders and the interests of its stockholders. | ¥ ŏ | should timely disclos | Compliant | Company adopts a globally recognized standard/framework in reporting |
| any's external auditor agreed to be lead to the SEC Oversight Assurance (SOAR) Inspection Program cted by the SEC's Office of the all Accountant (OGA). 1. The company should ensure that the material and reportable non-financial information, mphasis on the management of mic. environmental, social and rance (EESG) issues of its business. 1. AMCG. Article XV DISCLOSURE AND TRANSPARENCY management of the componental social and the corporation which could not could be substainability. 2. The sexternal auditor agreed to be agreed to this. 3. Sycip Gorres Velayo & Co. has agreed to this. 4. Date it was subjected to SOAR inspection – November 12-23, 2018 4. AMCG. Article XV DISCLOSURE AND TRANSPARENCY DISCLOSURE AND TRANSPARENCY the component of | ā ? | interests of its stockholders and | | |
| any's external auditor agreed to be ted to the SEC Oversight Assurance (SOAR) Inspection Program cted by the SEC's Office of the al Accountant (OGA). 1. The company should ensure that the material and reportable non-financial and sustainability issues are disclosed. 1. The closure of non-financial information, riphasis on the management of mic, environmental, social and nance (EESG) issues of its business. Compliant Sycip Gorres Velayo & Co. has agreed to this. Date it was subjected to SOAR inspection – November 12-23, 2018 AMCG, Article XV DISCLOSURE AND TRANSPARENCY DISCLOSURE AND TRANSPARENCY | D Q | the Corporation which could the Corporation which could the could be seen to | | which underpin sustainability. |
| any's external auditor agreed to be led to the SEC Oversight Assurance (SOAR) Inspection Program all Accountant (OGA). 1. The company should ensure that the material and reportable non-financial and sustainability issues are disclosed. 1. The company should ensure that the material and reportable non-financial and sustainability issues are disclosed. 1. The company should ensure that the material and reportable non-financial and sustainability issues are disclosed. 1. The company should ensure that the material and reportable non-financial and sustainability issues are disclosed. 1. The company should ensure that the material and reportable non-financial and sustainability issues are disclosed. 2. Disclosure and focused policy on closure of non-financial information. 3. Disclosure AND TRANSPARENCY 4. Disclosure AND TRANSPARENCY 4. Disclosure of this. 4. Disclosure AND TRANSPARENCY | <u></u> | All material information abou | | governance (EESG) issues of its business, |
| any's external auditor agreed to be led to the SEC Oversight Assurance (SOAR) Inspection Program at Accountant (OGA). O: The company should ensure that the material and reportable non-financial and sustainability issues are disclosed. AMCG, Article XV AMCG, Article XV | | DISCLOSURE AND TRANSPARENCY | | with emphasis on the management of |
| any's external auditor agreed to be led to the SEC Oversight Assurance (SOAR) Inspection Program cted by the SEC's Office of the all Accountant (OGA). Sycip Gorres Velayo & Co. has agreed to this. Date it was subjected to SOAR inspection – November 12-23, 2018 Inspection – November 12-23, 2018 | | AMCG, Article XV | Compliant | 1. Board has a clear and focused policy on |
| Sycip Gorres Velayo & Co. has led to the SEC Oversight Assurance (SOAR) Inspection Program cted by the SEC's Office of the all Accountant (OGA). Someony should ensure that the material and reportable non-financial and sustainability issues are disclosed. | ON A MEN ON ORDER OF THE STATE | | ELICA DEGLES SERVICE CHARACTERS | Principle 10: The company shoots ensure man |
| Compliant Sycip Gorres Velayo & C agreed to this. Date it was subjected to inspection - November 1 | wility issues are disclosed. | enortable non-financial and sustainab | ne material and re | The company should ensure that the |
| Compliant Sycip Gorres Velayo & Compliant agreed to this. Date it was subjected to | | | | General Accountant (OGA). |
| Compliant | | Date it was subjected to SOAR | | Review (SOAR) Inspection Program conducted by the SEC's Office of the |
| | | Sycip Gorres Velayo & Co. has agreed to this. | Compliant | Company's external auditor agreed to be subjected to the SEC Oversight Assurance |
| | | | | |

Principle 11: The company should maintain a comprehensive and cost-efficient communication channel for disseminating relevant information. This Supplemental to Principle 11 channel is crucial for informed decision-making by investors, stakeholders and other interested users. Recommendation 11.1 Company has a website disclosing up-to-Ω Company has media and analysts' date information on the following: and other investors. relevant information to its shareholders dissemination of public, material and ensure the timely and accurate briefings as channels of communication to Financial statements/reports (latest quarterly) Compliant Compliant Compliant x.php http://www.metroretail.com.ph/inde and accurate dissemination of public, communication to ensure the timely conduct AMCG, Article XV. (6) material and relevant information to briefings Relations its shareholders and other investors. The Corporation, through its Investor 2 The Board shall commit at al appropriate cause the filing of all required information dealings. It shall shareholders companies and submissions to mechanisms information times to fully disclose material stakeholders. the SEC for the interest of its media Office, QS shall and channels through ģ Exchange analysts' regularly listed

_

| | The Corporation is compliant with SEC Memorandum Circular No. 11, series of 2014, and SEC Memorandum Circular No 2, series of 2018 on the SEC prescribed website template. | Compliant | Company complies with SEC-prescribed website template. | 5 |
|------------------------------|--|-----------|--|---|
| の経験を表するとのでは、大学の世界は最後のであるのでは、 | | | Additional Recommendation to Principle 11 | |
| | | Compliant | f. Company's Articles of Incorporation and By-Laws | |
| | | Compliant | e. Minutes of ASM and/or SSM | |
| | | Compliant | d. Notice of ASM and/or SSM | |
| | | Compliant | c. Downloadable annual report | |
| | | Compliant | b. Materials provided in briefings to analysts and media | |

effective internal control system and enterprise risk management framework. Principle 12: To ensure the integrity, transparency and proper governance in the conduct of its affairs, the company should have a strong and Internal Control System and Risk Management Framework

| | internal control system in the conduct of its business. | 100 |
|---|--|--------------------------|
| | | Compliant |
| 1) The Corporation shall establish and implement an adequate and effective internal control system and an enterprise risk management framework in the conduct of its business, taking | INTERNAL CONTROL SYSTEM AND ENTERPRISE RISK MANAGEMENT FRAMEWORK | AMCG, Article X, 1 and 2 |
| | | |

| an | into |
|------------------------------|-----------------------|
| and complexity of operations | nto account its size, |
| dexity of | ont its |
| of ope | size, |
| erati | risk |
| ons. | risk profile, |
| | - |

2) The Corporation shall establish an independent internal audit function that provides an independent and objective assurance and consulting services designed to add value and improve the Corporation's operations. The following are the functions of the internal audit, among others:

a) Provides an independent riskand information among the coordinating the activities and accounting performance management ensuring Board, Audit and based assurance to auditors, and Management. Board, external and interna control information, and (iv) communicating organization, process in (i) promoting the reviewing the effectiveness of Management, focusing on Committee right values and ethics, (ii) the governance and control risk and effective and the \equiv



| | | | | 0 |
|------------------|----------------------------|--------------------------|---------------------------|---------------------------------|
| risk assessment. | based on the Corporation's | annual audit plan and/or | audit as contained in the | b) Performs regular and special |

- c) Performs consulting and advisory services related to governance and controls as appropriate for the organization.
- d) Performs compliance audit on relevant laws, rules and regulations. contractual obligations and other commitments, which could have a significant impact on the organization.
- e) Reviews, audits and assesses the efficiency and effectiveness of the internal control system of all areas of the Corporation.
- Evaluates operations or programs to ascertain whether results are consistent with established objectives and goals, and whether the operations or programs are being carried out as planned.
- g) Evaluates specific operations at the request of the Board or



| risks to the Corporation, as | | | _ |
|--|-----------|---|---|
| plan for the most important | | | |
| e) Developing a risk mitigation | | | |
| residual risks. | | | |
| clearly defined, prioritized and | | | |
| d) Establishing a risk register with | | | |
| categories and parameters. | | | |
| | | | |
| ⊐. | | | |
| c) Evaluating and categorizing | | | |
| objectives. | | | |
| organization's strategic | | | |
| ment | | | |
| social and governance factors | | | |
| economic, environmental, | | | |
| risks exposure relating to | | | |
| g and a | | | |
| strategy. | | | |
| a) Defining a risk management | | | |
| hers: | | | |
| involves t | | | |
| exposures. The risk management | | | |
| to identify, assess and monitor key risk | | | |
| arate risk management functi | | | _ |
| The Corporation shall have a | | | |
| FRAMEWORK | | | |
| INTERNAL CONTROL SYSTEM AND | | the conduct of its business. | |
| | ((| enterprise risk management framework in | ! |
| AMOG Article X (4) | Compliant | Company has an adequate and effective | S |
| governance process. | | | - |
| h) Monitors and evaluates | | | |
| management as appropriate. | | | |
| | | | 7 |



| SEC |
|-----------|
| For |
| 3 |
| I-ACGR |
| |
| Updated |
| 21Dec2017 |
| |

| | acceptance and compliance with the said issuances. | reviewed. The program includes appropriate training and awareness initiatives to facilitate understanding, | enterprise-wide compliance program covering compliance with laws and relevant regulations that is annually | ensive | Supplement to Recommendations 12.1 | | | | | | | | |
|--|--|--|--|----------------------------|------------------------------------|---|----|-----------------------|------------------------------|----------------------------|----------|----------------------------|---------------------|
| | | | | Compliant | l | | | | | | | | |
| THE COMPLIANCE OFFICER B. Monitors, reviews, evaluates and ensures compliance by the Corporation with this Manual and the rules and regulations of regulatory | practices. AMCG, Article IX, 2.B and 2.C | oration's | DUTIES AND FUNCTIONS OF THE BOARD: | AMCG, Article IV, (C), (3) | | organization's risk management processes. | of | to the Audit and Risk | reputational risks), control | operational, financial and | business | significant risk exposures | defined by the risk |
| | | | | | | | | | | | | | |

| Audit Head shall oversee and be responsible for the internal audit | | |
|--|-----------|---|
| appointed by the Board. The Internal | | |
| oration s | | operations. |
| INTERNAL CONTROL SYSTEM AND ENTERPRISE RISK MANAGEMENT FRAMEWORK | | and consulting services designed to add value and improve the company's |
| AMCG, Article X, (3) | Compliant | Company has in place an independent internal audit function that provides an |
| The second secon | | Recommendation 12.2 |
| | | reported to the board. |
| | | and disaster recovery, to ensure that all key risks are identified, managed and |
| | | Company has a governance process on IT issues including disruption, cyber security. |
| | | |
| action. | | |
| violations are round and recommends the imposition of appropriate disciplinary | | |
| 2 | | |
| violation. | | |
| | | |
| disciplinary action on the | | |
| the imposition of appropriate | | |
| are found, report the matter | | |
| agencies and, it any violations | | |

| | c) Communicates the internal | | | |
|--|--|--|---|-----|
| | determine the priorities of the internal audit activity, consistent with the | | | |
| | b) Establishes a risk-based internal audit plan, including policies and procedures, to | | | |
| | management and the Audit and Risk Committee for approval. | | | |
| | a) Periodically reviews the internal audit charter and presents it to senior | | | |
| | The following are the responsibilities of the Internal Audit Head, among others: | | | |
| | INTERNAL CONTROL SYSTEM AND ENTERPRISE RISK MANAGEMENT FRAMEWORK | | internal audit activity of the organization, including that portion that is outsourced to a third party service provider. | |
| | AMCG, Article X, (3) | Compliant | CAE oversees and is responsible for the | 2 |
| | The in-house internal auditor of the Corporation is Ms. Kareen A. Tablizo, CPA, who has at least ten (10) years of audit experience. | Compliant | Company has a qualified Chief Audit Executive (CAE) appointed by the Board. | - 2 |
| THE OWNER OF THE PERSON NAMED IN COLUMN TWO IS NOT THE PERSON NAMED IN THE PER | | STREET, STREET | Promondation 123 | 0 |
| | activity of the organization, including that portion that is outsourced to a third party service provider. | | | |



| | AMCG, Article X, 4 and 5 | Compliant | Company has a separate risk management function to identify, assess and monitor key risk exposures. | - x |
|--|--|-------------------|---|-----|
| nere was no instance who orporation had outsourcudit activity. | | Not Applicable | | ω |
| | requirements and impact of resource limitations, as well as significant interim changes, to senior management and the Audit and Risk Committee for review and approval. d) Spearheads the performance of the internal audit activity to ensure it adds value to the organization. e) Reports periodically to the Audit and Risk Committee on the internal audit activity's performance relative to its plan. f) Presents findings and recommendations to the Audit and Risk Committee and gives advice to senior management and the Board on how to improve internal processes. | | | |

Page 94 of 115

| =. | |
|--------------------------------------|--|
| reporting significant risk | |
| f) Communicating and | |
| management strategy. | |
| defined by the risk | |
| risks to the Corporation, as | |
| plan for the most important | |
| e) Developing a risk mitigation | |
| and residual risks. | |
| clearly defined, prioritized | |
| d) Establishing a risk register with | |
| categories and parameters. | |
| Corporation's predefined risk | |
| each identified risk using the | |
| c) Evaluating and categorizing | |
| objectives. | |
| the organization's strategic | |
| $\overline{\Omega}$ | |
| social and governance | |
| Ð | |
| risks exposure relating to | |
| b) Identifying and analyzing key | |
| strategy. | |
| a) Defining a risk management | |
| | |
| | |
| | |
| management function involves | |
| monitor key risk exposures. The risk | |
| to identify | |
| separate risk management | |
| 4. The Corporation shall have a | |
| FRAMEWORK | |
| ENTERPRISE RISK MANAGEMENT | |
| INTERNAL CONTROL SYSTEM AND | |

| continuous improvement of | |
|--------------------------------------|---|
| maintenance and | _ |
| implementation, | _ |
| development, | |
| process and spearheads the | |
| a. Supervises the entire ERM | |
| among others: | |
| RMO has the following functions, | |
| Committee and the RMO. The | |
| he Audit | |
| should be clear communication | |
| complexity of operations. There | |
| Corporation's size, risk profile and | |
| bilities, sut | |
| support to fulfill his/her | |
| authority, stature, resource and | |
| (ERM) and has adequate | _ |
| e Risk M | |
| is the ultimate champion of | |
| Management Officer (RMO), who | _ |
| Corporation should have a Risk | |
| | |
| 5. In managing the Corporation's | |
| | |
| management processes. | |
| organization's risk | |
| the effectiveness of the | |
| | |
| and Risk Committee | |
| mitigation plan to the Audit | _ |
| SS | |
| ā | |
| npliance, op | |
| risks (i.e., strategic, | |

| necessary. | | |
|--|-------------------|---|
| Si al | | |
| Management Officer of the | | competence is not available internally. |
| | | support in risk management when such |
| ant Technical support in risk management | Compliant | Company seeks external technical |
| complied with. | 建筑建筑设施设施设施 | Simplement to Recommendation 12.4 |
| procedures are being | | |
| risk policie | | |
| owners for effectiveness. | | |
| continuously reviewed by risk | | |
| ii) Risk measures reported are | | |
| are performing as intended. | | |
| i) Risk management processes | | |
| | | |
| following: | | |
| e. Provides insights on the | | |
| needed. | | |
| related guidance, as may be | | |
| d. Suggest ERM policies and | | |
| Audit and Risk Committee. | | |
| recommendations to the | | |
| and making | | |
| President/COO in updating | | |
| Chairman/CEO and | | |
| c. Collaborates with the | | |
| Risk Committee. | | |
| action plans to the Audit and | | |
| management strategies and | | |
| implementation of risk | | |
| and the status of | | |
| b. Communicates the top risks | | |
| documentation. | | |
| ERM processes and | | |



| | basic shareholder rights e Manual on Corporate basic shareholder rights he company's website. | Additional Recommendation to Principle 12 1. Company's Chief Executive Officer and Chief Audit Executive attest in writing, at least annually, that a sound internal audit, control and compliance system is in place and working effectively. Principle 13: The company should treat all shareho Recommendation 13.1 | Ω |
|---|---|--|---|
| Compliant Shareholders shall have the right to vote the number of shares of stock | Compliant These are contained under Articles XIII and XIV of the AMCG. Compliant http://www.metroretail.com.ph/inde x.php | 1. Company's Chief Executive Officer and Chief Audit Executive attest in writing, at least annually, that a sound internal audit, control and compliance system is in place and working effectively. Principle 13: The company should treat all shareholders fairly and equitably, and also recognize, protect and facilitate the exercise of their rights. | Compliant The Corporation's Chief Risk Officer (CRO) is Ms. Floradema Jayme, CPA. The Corporation also has a Crisis Management Committee ("CMC") which is responsible for working with all departments to help aggregating risk outputs from all departments to form an enterprise level risk register, have all the key risks analyzed, evaluated, and report to the Senior Management and Board on critical and emerging risks as per Board requirements. |
| | | and facilitate the exercise of their rights. | |

| lion and Vol he Definitive Info | | |
|---|-----------|--|
| Please refer to Guidelines for | | |
| Please refer to Section 8, Article III of the Corporation's Fourth Amended By-Laws. | Compliant | Board has an effective, secure, and efficient voting system. |
| This can be found in the online Voting Ticket that all registered shareholders are given access to prior to the Annual Stockholders' Meeting. | | |
| shown in the books of the Corporation multiplied by the whole number of directors to be elected. | | |
| votes cast by him shall not exceed the number of shares owned by him as | | |
| on the same principle among as many candidates as he shall see fit: | | |
| shall equal, or he may distribute them | | |
| number of directors to be elected | | |
| candidate as many votes as the | | |
| cumulate said shares and give one | | |
| shares for as many individuals as there | | |
| shareholder may vote such number of | | and transfer rights. |
| of the Corporation; and such | | respect to voting rights, subscription rights |
| name on the stock and transfer book | | same class are treated equally with |
| standing, on record date, in his own | Compliant | Board ensures that all shareholders of the |

J J

| .6 | 5. | 4. | |
|---|---|---|--|
| Board clearly articulates and enforces policies with respect to treatment of minority shareholders. | Board allows shareholders to call a special shareholders' meeting and submit a proposal for consideration or agenda item at the AGM or special meeting. | Board has an effective shareholder voting mechanisms such as supermajority or "majority of minority" requirements to protect minority shareholders against actions of controlling shareholders. | |
| Compliant | Compliant | Not Applicable | |
| Please refer to Article XIII of the AMCG. | Although all shareholders should be treated equally or without discrimination, the Board should give minority shareholders the right to propose the holding of meetings and the items for discussion in the agenda that relate directly to the business of the Corporation. | | |
| | | The Corporation has no supermarjority or "majority of minority" requirements. | |



| at: | | |
|--|-----------|---|
| The Agenda for the 2021 and 2022 Annual Stockholders' Meetings were | | |
| (2) weeks prior to the date designated for the 2021 and 2022 Annual Stockholders' Meetings pursuant to Section 4, Article II of the Amended By-laws. | | information at least 28 days before the meeting. |
| Annual Stockholders' Meeting and the Agenda were sent to the stockholders of record at least two | Control | participation by sending the Notice of Annual and Special Shareholders' Meeting with sufficient and relevant |
| The 2021 and 2022 Nations of the | Compliant | Recommendation 13.2 |
| This is done by Stock Transfer Service Inc., the Corporation's stock transfer agent. | Compliant | Company appoints an independent party to count and/or validate the votes at the Annual Shareholders' Meeting. |
| | | Optional: Recommendation 13.1 |
| The Corporation has also adopted a Dividend Policy under Board Resolution No. 0138-8-15. | | |
| accordance with law. | | |
| en and at such times as the Boo | | |
| stock to all stockholders on the basis of outstanding stock held by the, as | | |
| shall be payable in cash, property or | | |
| unrestricted retained earnings which | | |
| Section 3. Dividends - Dividends shall he declared and noid out of the | | |
| Fourth Amended By-Laws, Article VIII | Compliant | Company has a transparent and specific dividend policy. |
| | | |

E

| | The results of the Annual Stockholders' Meeting are disclosed within ten (10) minutes after the said meeting. | Compliant | Recommendation 13.3 1. Board encourages active shareholder participation by making the result of the |
|--|--|-------------------|---|
| The Corporation's Notice of Annual Stockholders' Meeting does not provide the rationale for the agenda items for these are self-explanatory. | | Non- Compliant | Optional: 1. Company provides rationale for the agenda items for the annual stockholders meeting |
| | See PSE Disclosure on Notice of Annual Stockholders' Meeting https://edge.pse.com.ph/openDiscViewer.do?edge_no=ba93558fb54a149b5d542af6f1e997b9 | Compliant | c. Proxy documents |
| | See PSE Disclosure on Notice of Annual Stockholders' Meeting https://edge.pse.com.ph/openDiscViewer.do?edge_no=ba93558fb54a149b5d542af6f1e997b9 | Compliant | b. Auditors seeking appointment/re- appointment |
| | Profiles of Directors including age, academic qualifications, date of first appointment, experience and directorship in other listed companies are disclosed in the Annual Report. | Compliant | a. The profiles of directors (i.e., age, academic qualifications, date of first appointment, experience, and directorships in other listed companies) |
| | | | 1. Company's Notice of Annual Stockholders' Meeting contains the following information: |

| | | | | - |
|---|--|-----------|---|-----|
| | The Corporation shall establish an Investor Relations Office (IRO) to ensure constant engagement with its shareholders. The IRO should be | | engagement with its shareholders. | |
| | AMCG, Article XIII, last paragraph | Compliant | 1. Board establishes an Investor Relations | - |
| | The state of the s | | | |
| | dispute mechanism to resolve intra- corporate disputes in an amicable and effective manner. | Complian | 2. The alternative dispute mechanism is included in the company's Manual on Corporate Governance. | |
| | σ | - | manner. | |
| | DUTIES AND FUNCTIONS OF THE BOARD: | | mechanism to resolve intra-corporate disputes in an amicable and effective | |
| | AMCG, Article IV. (C).(19) | Compliant | 1. Board makes available, at the option of a | |
| | | | Promondation 134 | |
| | Velayo & Co. ("SGV&Co."), the external auditor of the Corporation were present during the Annual Stockholders Meeting. | | external auditor and other relevant individuals to answer shareholders questions during the ASM and SSM. | |
| A | Representatives from Sycip, Gorres | Compliant | Supplement to Recommendation 13.3 Record ensures the attendance of the | 110 |
| | | | the company website within tive business days from the end of the meeting. | |
| | x.php x.php | Compliant | Minutes of the Annual and Special Shareholders' Meetings were available on | 1.4 |
| | | | | |
| | within ten (10) minutes after the sala meeting. | | votes taken during the most recent Annual or Special Shareholders' Meeting publicly available the next working day. | |
| | | | | |

Page 104 of 115

| | 2. Company has at least thirty percent (30%) Non-public float to increase liquidity in the market. | 1. Board avoids anti-takeover measures or similar devices that may entrench ineffective management or the existing controlling shareholder group | IRO is present at every shareholder's Cormeeting. | | | | |
|---|--|--|---|---|--|--|---------|
| | oliant | mpliant | Compliant Mr. Jor presen Mr. Arr during | On Mo Leonci | | | meeting |
| | The public float of the Corporation based on its Public Ownership Report is 19.81% as of December 31, 2021. See PSE Disclosure on Public Ownership Report https://edge.pse.com.ph/openDiscViewer.do?edge.no=1d6e2fe03007411e3 | There are no any anti-takeover measures or similar devices that may entrench ineffective management or existing controlling shareholders group. | Mr. Jonathan Juan D.C. Moreno was present during the 2021 ASM. Mr. Arnold M. Leoncio was present during the 2022 ASM. | On March 7, 2022, Mr. Arnold M. Leoncio assumed the position of IRO. | 3. Fax number (032) 236-8365 4. E-mail address jj.moreno@metroretail.ph | Mr. Jonathan Juan D.C. Moreno 2. Telephone number (032) 236-8390 | ng. |
| 1 | The legally required minimum public float on Initial Public Offerings is only twenty percent (20%) pursuant to SEC Memorandum Circular No. 13, series of 2017. For existing publicly listed companies, the legally required minimum public float to date is ten percent (10%). | . 18 | | | | | |

7

| を記載を持ちた。 は、これでは、 は、これでは、 は、これでは、 は、これでは、 は、これでは、 は、これでは、 は、これでは、 は、これでは、 は、これでは、 は、これでは、 には、これでは、 には、これでは、 には、これでは、 には、これでは、 には、これでは、 には、これでは、 には、これでは、 には、これでは、 には、これでは、 には、これでは、 には、これでは、 には、これでは、 には、これでは、 には、これでは、 には、これでは、 には、 には、 には、 には、 には、 には、 には、 に | Duties to Stakeholders | | を の 日本 は の 日本 | |
|--|---|-----------|---|-----|
| | Please refer to Guidelines for Participating via Remote Communication and Voting in Absentia in the Definitive Information Statement. | Compliant | voting in absentia at the Annual Shareholders' Meeting. | 1 |
| | | | Company | ٥ |
| | | | | |
| | | | Stockholders' Meeting | |
| | | | the company beyond the Annual | |
| | | | encourage shareholders to engage with | No. |
| | | 1 | 1. Company has policies and practices to | - |
| | | l | Optional: Principle 13 | |
| | | | |) |

stakeholders' rights and/or interests are at stake, stakeholders should have the opportunity to obtain prompt effective redress for the violation of Principle 14: The rights of stakeholders established by law, by contractual relations and through voluntary commitments must be respected. Where their rights.

| n alternative | Establish and maintain an alternative dispute resolution system in the | | and differences with key stakeholders is settled in a fair and expeditious manner. |
|---------------|--|-----------|--|
| | AMCG, Article IV, C. 11 | Compliant | dispute resolution system so that conflicts |
| | | | Supplement to Recommendation 14.3 |
| | | | obtain redress for the violation of their rights. |
| | Whistle-Blowing Policy. | | communicate with the company and to |
| Corporation's | Please refer to the Corpora | Compliant | 1. Board adopts a transparent framework |
| | | | Recommendation 14.3 |
| | | | stakeholders. |
| | | | fair treatment and protection of |
| ส | | | programs to provide a mechanism on the |
| | Please refer to Article XIV of the | Compliant | Board establishes clear policies and |
| | | | Recommendation 14.2 |
| CTOCK CO | 470cea4b051ca8f | | creating wealth, growth and sustainability. |
| \$f3c403 | wer.do?edge no=4deg9404046f3d403 | | between them and the company in |
| Oiso Vie | https://edge.pse.com.ph/openDiscVie | | stakeholders and promotes cooperation |
| | See Annual Report | Compliant | Board identifies the company's various |
| | | | Recommendation 14.1 |

SEC Form - I-ACGR * Updated 21Dec2017

| | | | Recommendation 15 1 | 70 |
|---|--|---|---|-----|
| biotic environment, realize the company's goals and | e developed to create a symbiotic enviror | pation should be | Principle 15: A mechanism for employee participation should be developed to create a symparticipate in its corporate governance processes. | ס ס |
| | | | Company discloses its policies and practices that address supplier/contractor selection procedures | . 2 |
| | | | Company discloses its policies and practices that address customers' welfare | |
| | | | Optional: Principle 14 | 0 |
| | The Corporation has not violated any intellectual property rights. | Compliant | Company respects intellectual property rights. | 2. |
| | The Corporation has not sought or is not seeking any exemption from the application of a law, rule or regulation especially when it refers to a corporate governance issue. | Compliant | 1. Company does not seek any exemption from the application of a law, rule or regulation especially when it refers to a corporate governance issue. If an exemption was sought, the company discloses the reason for such action, as well as presents the specific steps being taken to finally comply with the applicable law, rule or regulation. | |
| · · · · · · · · · · · · · · · · · · · | の はないのでは、 ないのでは、 これのでは、 できない | を として とり とう | Additional Recommendations to Principle 14 | Þ |
| | Corporation that can amicably settle conflicts or differences between the Corporation and its shareholders, and the Corporation and third parties, including the regulatory authorities. | | | |

Board establishes policies, programs and procedures that encourage employees to

Compliant

The Board has adopted a Whistle Blowing Policy, and Code of

| S | |
|----|--|
| m | |
| | |
| 77 | |
| × | |
| 3 | |
| | |
| - | |
| 7 | |
| ñ | |
| 0 | |
| 30 | |
| - | |
| - | |
| | |
| g | |
| A. | |
| 7 | |
| ያ | |
| - | |
| M | |
| = | |
| ĕ | |
| 0 | |
| 2 | |
| H | |
| 7 | |
| | |
| | |
| | |
| | |
| | |
| | |
| | |
| | |
| | |
| | |
| | |
| | |
| | |
| | |
| | |
| | |
| | |
| | |

| 2. Company has policies and practices on health, safety and welfare of its employees. | company's goals and in its governance. supplement to Recommendation 15.1 Company has a reward/compensation policy that accounts for the performance of the company beyond short-term financial measures. |
|--|--|
| Compliant | Compliant |
| All regular full-time active employees of the Corporation who are between 18 to 64 years old are eligible to participate and are covered by Life. Hospitalization and Accident insurance policies with various insurers. Health and wellness of its employees are a priority for the Corporation. For the Corporation prevention is key to wellness, thus, the need to establish health and safety programs for the welfare of its employees. The Corporation ensures that its employees are all well and healthy | Management which encourage employees to actively participate in the realization of the company's goals and in its governance. The Corporation's compensation philosophy is to pay competitive base salaries and to reward employees for their individual performance. Salary increases are dependent upon the company's performance and the employee's performance rating. The employee stock option plan (ESOP) is still being developed. |
| | |

Corporation's employees. Physical Examination given to the on a regular basis through the Annual

delivery of medical services on real on-site clinics of every store as well as full shift nurse is likewise assigned to ensure proper consultation is done. A for every store on a weekly basis to Physicians have also been retained the Corporate Office to ensure

cases needing admission. hospitalization benefits to cater to facilities, employees are covered with Apart from the readily available

relative to health and wellness: various programs Corporation offers In addition to the foregoing, the and activities its employees

Health Talks:

- Hypertension and Obesity
- Pneumonia
- Common Heart Diseases
- Influenza
- Cervical Cancer
- Eye Care and Safety
- **HIV/AIDS Awareness**
- the time of Covid 19 Caring for our mental health in

| Frontline Health Professionals' | |
|--|--|
| Covid-19 Vaccination: Our | |
| Registration Form | |
| Covid-19 Vaccine Survey and | |
| shield and face mask | |
| Mandatory wearing of face | |
| logo | |
| Distribution of face mask with | |
| Workplace Preparedness 101 | |
| Social Distancing at Canteen | |
| Malaria Awareness | |
| Viral Hepatitis | |
| How to eat Right | |
| Blood type Diet | |
| Chicken Pox | |
| Hepatitis Prevention | |
| Breast Cancer Awareness | |
| | |
| Causes and Symptoms of | |
| (D | |
| Health Bulletins posted at Boards: | |
| What We Need To Know | |
| CoV2 Variants and Vaccines: | |
| Wellness Talk on Emerging Sars- | |
| the COVID-19 Vaccine | |
| Effects after Getting | |
| Get Vaccinated: Possible Side | |
| Refresher | |
| Covid-19 Safety Protocol | |
| Plan General Orientation | |
| COVID 19: Case Management | |

| and Policy | |
|--|---|
| Policy on Hepatitis B HIV/Aids Workplace Program | |
| Workplace Program and | |
| Program in the Workplace | |
| Tuberculosis Prevention | |
| Drug Free Workplace Policy | |
| Standards Manual | |
| Occupational Health and | |
| | |
| established: | |
| following policies have also been | |
| Standards on health and safety of the | |
| To ensure compliance with Labor | |
| | |
| • Achie Blood Donation | |
| Ergonomic Exercise | |
| HIV Screening | |
| Free Eye Check Up | |
| Race to Beauty Fun Run | |
| | |
| Cervical Vaccine | |
| Flu Vaccine | |
| | |
| Other Activities: | |
| Doctors | |
| your Dose of Hope from our | |
| - 6 | |
| | 7 |

3

| S 5 | Recommendation 15.2 | 3. Company has policies and practices on training and development of its employees. | |
|-----|--|--|--|
| | Compliant Code of Code of the Disorber and | Compliant The Corporation, through the Human Resource Department, conducts various trainings and seminars, depending on the needs of the business. | • Covid Management at Workplace Safety practices are likewise of priority to the Company. Fire and Earthquake Drills, lectures and orientations are done thrice a year for all Hypermarket and Big Store Formats. The Security Teams are given Lectures on Updates on Safety and Security Practices in coordination with the Fire Department, National Bureau of Investigation (NBI) and the Armed Forces of the Philippines (AFP). |
| | | | |

| 1. Board establishes a suitable framework for | Recommendation 15.3 | and procedures on curbing and penalizing employee involvement in offering, paying and receiving bribes. | 100 | mbed | |
|---|---------------------|--|--|---|--|
| Compliant The E | ĺ | Compliant Code of Senior I Any co wronge Board manag reporte Govern Corpor, investig report approp the Ch Officer. | 大大大大大大大大大大大大大大大大大大大大大大大大大大大大大大大大大大大大大大 | Compliant All p disse emp throu | × 2. |
| The Board has adopted a Whistle | | Code of Conduct for Directors and Senior Management Any concern involving malpractice or wrongdoing by any member of the wrongdoing by any member of the Board of Directors or any senior manager of the Corporation shall be reported to the Chief Strategy and Governance Officer. The Corporation's Governance Committee shall the proceed to investigate the said concern and report directly, and make the appropriate recommendations, to the Chairman and Chief Executive Officer. | 你以前是一個人的人也是一個人的人的人的人的人的人也是一個人的人的人也是一個人的人的人也是一個人的人的人的人的人的人的人的人的人的人的人的人的人的人的人的人的人的人的人的 | All policies adopted by the Board are disseminated to concerned employees across the organization through trainings to embed them in the company's culture. | 2. Not use any information or opportunity received by them in their capacity as Directors or senior managers in a manner that would be defrimental or prejudicial to the interest of the Corporation xxx |



| SEC Form | 1 |
|----------|---|
| - I-AC | |
| JK TU | |
| pdated | |
| T0539017 | 1 |
| 1 | |
| | |
| | |

development. interactions serve its environment and stakeholders in a positive and progressive manner that is fully supportive of its comprehensive and balanced Principle 16: The company should be socially responsible in all its dealings with the communities where it operates. It should ensure that its

| | Vicsal Foundation, Incorporated, a | | |
|--|--|--------------------------|---|
| | Yearly, the Corporation donates to | | |
| | social-responsibility | | |
| | x.php/corporate-affairs/corporate- | | |
| | http://www.metroretail.com.ph/inde | | |
| | Responsibility | | |
| | Please see link on Corporate Social | | |
| | | | |
| | employment generating activities. | | operates. |
| | skills training, livelihood and other | | advancement of the society where it |
| | environmental conservation efforts, | | grow its business, while contributing to the |
| | sustainable civic outreach programs, | | relationship that allows the company to |
| | where it operates through | | promotes a mutually beneficial |
| | continuously supporting communities | | between business and society, and |
| | and social responsibility by | | importance on the interdependence |
| | The Corporation embraces its civic | Compliant | Company recognizes and places |
| 日本の日本の日本の日本の日本の日本の日本の日本の日本の日本の日本の日本の日本の日 | AND STREET, ST | Strategistry of Salaming | Recommendation 16.1 |

| Company exerts effort to interact positively - with the communities in which it operates | Company ensures that its value chain is environmentally triendly or is consistent with promoting sustainable development | Optional: Principle 16 | |
|--|--|------------------------|--|
| | | | duly registered non-stock, non-profit organization which is duly accredited with the Philippine Council for NGO Certification. |
| | | | |

| Corporate Governance Report is authorized, in | on May 30, 20 | registrant by th | e undersigned, thereunto duly |
|---|-------------------|------------------|---|
| | SIGNATUI | RES / | 1 |
| THE | | lle | succes |
| Chairman of the Board/Chief I | Executive Officer | | NUEL C. ALBERTO nt/Chief Operating Officer |
| 10 | -0 | | |
| GUILLERMO L. PAR Independent Dire | | | O NICANOR N. JACINTO |
| 1/1/ | ctor | 111 | dependent Director |
| ATTY. VINCENT E. TO | MANENG | ATTY, THERES | Maguno A Marie C. PUNO-DELA PE |
| Corporate Secret | | | Compliance Officer |
| | | | |
| SUBSCRIBED AND SWORN to exhibiting to me the following con | | | 2022, affiants |
| NAME | IDENTIFIC | ATION | DATE/PLACE ISSUED |
| FRANK S. GAISANO | | | |
| MANUEL C. ALBERTO | | | |
| GUILLERMO L. PARAYNO | | | |
| JR. | | | |
| RICARDO NICANOR N. JACINTO | | | |
| ATTY. VINCENT E. TOMANENG | | | |
| ATTY. THERESA MARIE | | | \bigcap |
| C. PUNO-DELA PEÑA | | ۸ | TTV ADIANAD DOMONA |
| D vi en | | P | Attorney's Roll Ac. 70585 Notary Public for and in the City of Cebu |
| Doc. No. 54; Page No. 12; | | No | otarial Commission No. 77-2018, valid until 31 Decen IBP OR No. 147979; 23 November 2021; Cebu Cha |
| Book No. 06; | | | PTR No. CEB 3438620; 10 December 2021; Cebu MCLE Compliance No. VII-0005723, valid until 14 Apr |
| Series of 2022. | | | Room 406 Bidg. 5 Phace 1 UDW Tica Right Tica Cal |
| | | | Room 406 Bidg., 5 Phase 1 UDH Tisa Brgy. Tisa, Ceb |



SyCip Gorres Velayo & Co. 6760 Ayala Avenue 1226 Makati City Philippines Tel: (632) 8891 0307 Fax: (632) 8819 0872 ey.com/ph

REPORT ON FACTUAL FINDINGS

Joselito G. Orense

Chief Financial Officer
Metro Retail Stores Group, Inc.
Vicsal Building, Corner of C.D Seno and W.O Seno Streets
Guizo, North Reclamation Area
Mandaue City, Cebu
Philippines

Purpose of this Agreed-Upon Procedures Report

We have performed the procedures which were agreed to by Metro Retail Stores Group, Inc. (the Company) and enumerated below with respect to Annual Progress Report for the year ended December 31, 2022. Our report is solely for the purpose of assisting the Company in complying with the requirements of Philippine Stock Exchange Inc. (PSE) relating to the use of proceeds of your Initial Public Offering (IPO), and this may not be suitable for another purpose

Restriction on Use

This agreed-upon procedures report ("AUP Report") is intended solely for the information and use of Company and is not intended to be and should not be used by anyone else.

Responsibilities of the Company

The Company has acknowledged that the agreed-upon procedures are appropriate for the purpose of the engagement.

The Company is responsible for the Subject Matter on which the agreed-upon procedures are performed. The sufficiency of these procedures is solely the responsibility of the Company.

Practitioner's Responsibilities

We have conducted the agreed-upon procedures engagement in accordance with Philippine Standard on Related Services (PSRS) 4400 (Revised), *Agreed-Upon Procedures Engagements*. An agreed-upon procedures engagement involves our performing the procedures that have been agreed with the Company, and reporting the findings, which are the factual results of the agreed-upon procedures performed. We make no representation regarding the appropriateness or the sufficiency of the agreed-upon procedures described below either for the purpose for which this AUP Report has been requested or for any other purpose.

This agreed-upon procedures engagement is not an assurance engagement. Accordingly, we do not express an opinion or an assurance conclusion. Had we performed additional procedures, other matters might have come to our attention that would have been reported.



Professional Ethics and Quality Control

In performing the Agreed-Upon Procedures engagement, we complied with the ethical requirements in the Code of Ethics for Professional Accountants in the Philippines (Code of Ethics). We are not required to be independent for the purpose of this engagement. We are the independent auditor of the Company and complied with the independence requirements of the Code of Ethics that apply in context of the financial statement audit.

Our firm applies Philippine Standard on Quality Control 1, Quality Control for Firms that Perform Audits and Reviews of Financial Statements, and Other Assurance and Related Services Engagements, and accordingly maintains a comprehensive system of quality control including documented policies and procedures regarding compliance with ethical requirements, professional standards and applicable legal and regulatory requirements.

Procedures and Findings

We have performed the procedures below, which were agreed upon with the Company in terms of engagement dated March 25, 2022, on the Subject Matter.

We report our findings below:

- We obtained the Annual Progress Report on Use of Proceeds from the IPO as of December 31, 2022 (the "Progress Report") and mathematical checked the accuracy of the Progress Report. No exceptions were noted.
- 2. We compared the proceeds received in the Progress Report to the bank statement and journal voucher noting the date received and amount recorded. No exceptions were noted.
- 3. We compared the list of disbursements as of December 31, 2022 (the "Disbursements Schedule") and checked its mathematical accuracy. No exceptions were noted.
- 4. We compared the disbursements in the Progress Report to the Disbursements Schedule. There were disbursements from the IPO account as of December 31, 2022 amounting to One Hundred Sixty-One Million Ninety-Eight Thousand Four Hundred Fourteen and Two Cents (P161,098,414.02). No exceptions were noted.
- 5. On a sample basis, we traced the amounts and dates of additions to the supporting documents such as certificate of time deposits, bank statements, and deposit slips. As a result of the discretionary use of IPO proceeds not yet applied for the capital expenditure purposes, as presented in the IPO Prospectus, the Company earned Eleven Million Seven Hundred Fifty-Four Thousand Fifty-Four and Seventy-Two Cents (\$\mathbb{P}11,754,054.72)\$ net interests from time deposits which were rolled over together with the principal for another period and thus forms part of the Company's IPO fund. No exceptions were noted.



6. On a sample basis, we traced the amounts and dates of the disbursements to the supporting documents such as progress billings, bank statements, invoices, official receipts and check vouchers, and agreed the amounts and dates of the disbursements to the accounting records. The disbursements to IPO fund pertain to capital expenditure for the ongoing construction of the Sta. Rosa Warehouse Project amounting to One Hundred Sixty-One Million Seventy-One Thousand Four Hundred Twenty-Eight and Eighty-Four Cents (\$\mathbb{P}161,071,428.84)\$. The Company also incurred bank charges amounting to Twenty-Six Thousand Nine Hundred Eighty-Five and Eighteen Cents (\$\mathbb{P}26,985.18)\$ in relation to pretermination of its time deposits. No exceptions were noted.

Explanatory Paragraph

The Company is responsible for the source documents that are described in the specified procedures and related findings section. We were not engaged to perform, and we have not performed any procedures other than those previously listed. We have not performed procedures to test the accuracy or completeness of the information provided to us except as indicated in our procedures. Furthermore, we have not performed any procedures with respect to the preparation of any of the source documents.

This AUP Report relates only to the Annual Progress Report as of December 31, 2022, as specified above and do not extend to the financial statements of the Company, taken as a whole.

We take no responsibility to update this AUP Report for events and circumstances occurring after the AUP Report is issued.

SYCIP GORRES VELAYO & CO.

The Genelin a. anevals

Ma. Génalin Q. Arevalo

Partner

CPA Certificate No. 108517

Tax Identification No. 224-024-926

BOA/PRC Reg. No. 0001, August 25, 2021, valid until April 15, 2024

SEC Partner Accreditation No. 108517-SEC (Group A)

Valid to cover audit of 2021 to 2025 financial statements of SEC covered institutions SEC Firm Accreditation No. 0001-SEC (Group A)

Valid to cover audit of 2021 to 2025 financial statements of SEC covered institutions BIR Accreditation No. 08-001998-123-2023, January 25, 2023, valid until January 24, 2026 PTR No. 9369773, January 3, 2023, Makati City

January 31, 2023



January 27, 2023

THE PHILIPPINE STOCK EXCHANGE

Philippine Stock Exchange Plaza 6th Floor, PSE Tower Bonifacio Global City, Taguig

Attention: Ms. Alexandra D. Tom Wong

Officer-in-Charge, Disclosure Department

Subject: Annual Progress Report on the

Disbursement of Proceeds from the Initial Public Offering ("IPO") of Metro Retail Stores Group, Inc. ("MRSGI")

Dear Ms. Tom Wong,

We are pleased to submit our Annual Progress Report on the Application of Proceeds for 2022, duly certified by our external auditors, in compliance with the disclosure requirements of the Philippine Stock Exchange.

Please be advised that as of December 31, 2022, the remaining balance of the proceeds from the MRSGI common shares IPO amounts to Five Hundred Seventy Seven Million Thirty One Thousand Three Hundred Fifty Pesos and Sixty Centavos (Php 577,031,350.60).

The details of the disbursement for the Calendar Year 2022 are as follows:

Balance of IPO Proceeds as of December 31, 2021 Php 714,910,841.48

Add: Interest Earned 11,754,054.72

Less: Capital Expenditure for Sta. Rosa Project 161,071,428.84

Bank Charges <u>26,985.18</u> <u>161,098,414.02</u>

Balance of IPO Proceeds as of December 31, 2022 Php 577,031,350.60

Thank you.

Very truly yours,

SELITO G. ORENSE

leasurer / Chief Financial Officer